

CONTENTS

CORPORATE OVERVIEW	
ASCELIA PHARMA AT A GLANCE	3
CEO STATEMENT	4
KEY EVENTS IN 2023	6
OUR VISION AND VALUES	7
OUR PIPELINE PRODUCTS	
OUR PIPELINE	8
ORVIGLANCE [®]	9
ONCORAL	22
STATUTORY REPORTS	
SHAREHOLDER INFORMATION	31
DIRECTORS' REPORT	33
RISK AND RISK MANAGEMENT	35
CORPORATE GOVERNANCE REPORT	39
BOARD OF DIRECTORS	46
MANAGEMENT	48
FINANCIAL INFORMATION	
FINANCIAL STATEMENTS	50
NOTES	59
DECLARATION AND SIGNATURES	85
AUDITOR'S REPORT	86
GLOSSARY	90
ALTERNATIVE PERFORMANCE MEASURES	91

TRANSFORMATIVE 2024 AHEAD

Strengthened financial position ahead of Orviglance® Phase 3 headline results with a transformative 2024 ahead

ORVIGLANCE PROGRESS

Solid clinical data from Phase 1 and Phase 2 studies and Phase 3 patient recruitment completed

p.15-17

ATTRACTIVE ORVIGLANCE MARKET

Orviglance addresses an annual \$800 million market to visualize liver lesions in patients with severe kidney impairment p.18

ONCORAL OPPORTUNITIES

Daily oral chemotherapy ready for Phase 2 with clinical collaboration agreement with Taiho Oncology p.22-30

STRENGTHENED FINANCIAL POSITION

Additional financing of up to SEK 35 million strengthens financial and strategic flexibility p.34

FINANCIAL CALENDAR

6 May 2024 Annual General Meeting 2024 16 May 2024 Interim report Q1 2024 (Jan-Mar) 15 August 2024 Half-year report H1 2024 (Jan-Jun) 7 November 2024 Interim report Q3 2024 (Jan-Sep) 7 February 2025 Full-year report 2024 (Jan-Dec)



p.5

ABOUT US

About Ascelia Pharma

Ascelia Pharma is a biotech company focused on orphan oncology. We develop and commercialize novel drugs that address unmet medical needs and have a clear development and market pathway. The company has two drug candidates – Orviglance and Oncoral – in clinical development. Ascelia Pharma has global headquarters in Malmö, Sweden, and is listed on Nasdaq Stockholm (ticker: ACE).

About Orviglance

Orviglance (manganese chloride tetrahydrate) is a first-in-class oral contrast agent for MR-imaging developed to improve the detection and visualization of focal liver lesions (including liver metastases and primary tumors) in patients with impaired kidney function. These patients are at risk of serious side effects from the currently available class of gadolinium-based contrast agents. Orviglance, has been granted an Orphan Drug Designation by the US Food and Drug Administration (FDA). A clinical program of nine studies, including the pivotal global Phase 3 study SPARKLE, has been completed. Results from the Phase 3 study are expected by May 2024.

About Oncoral

Oncoral is a novel irinotecan chemotherapy tablet developed initially for the treatment of gastric cancer. Irinotecan chemotherapy has an established potent anti-tumor effect. Oncoral is a daily tablet with the potential to offer better patient outcomes with improved safety following the daily dosing at home compared to intravenous high-dose infusions at the hospital. Following successful Phase 1 results, Oncoral is now prepared for Phase 2 clinical development.

For more information, please visit http://www.ascelia.com.

Advancing Orphan Oncology

We identify, develop and commercialize novel drugs that address unmet needs of people with rare cancer conditions



CEO STATEMENT



In 2023, our focus was on SPARKLE, the pivotal Phase 3 study for our orphan magnetic resonance imaging (MRI) contrast agent for liver imaging, Orviglance. We successfully completed patient enrollment in March.

In early August, the unexpected discovery of high intra-reader variability in the study image scoring by independent radiologists prevented us from evaluating the efficacy data from SPARKLE. Therefore, a new evaluation of the images with new independent readers was required. With the aim of reaching headline results with available funding, we focused all resources on the re-evaluation and implemented cost-cutting initiatives, including a significant reduction of the organization. In September, we shared our plan to complete the re-evaluation and reach headline results from SPARKLE by May 2024. In addition, we expanded the commercialization strategy for Orviglance to also consider launching in the US with a partner. Early December, we communicated that the image reading process had started according to plan, keeping us on track for the May 2024 headline results. While the re-evaluation was a regrettable setback on our timelines, it does not change our confidence in Orviglance, nor does it change the global medical need for a liver imaging contrast agent without gadolinium.

On 4 February 2024, we were pleased to announce that we secured a directed issue of convertibles raising gross proceeds of SEK 15 million and an agreement for a loan facility of up to SEK 20 million, extending our cash runway into Q2 2025 with the full financing. This strengthened financial position is an important and value-adding step to maintain financial and strategic flexibility. We are also very pleased to be able to secure a financing solution with a maximum dilution of only around 4 percent for our shareholders.

We look very much forward to executing on the opportunities ahead for Ascelia Pharma in 2024 and beyond – starting with the announcement of headline results by May.

"The start of the image reading in December 2023 keeps us on track for reporting headline results by May 2024."

Reaching results for Phase 3 SPARKLE study. We completed patient recruitment in the global multi-center SPARKLE study with 85 patients in early March 2023. The MR images were then evaluated by three independent radiologists, in accordance with regulatory guidance. During the analysis process, we identified a high level of inconsistency in the evaluation of the contrast effect by two of the readers, commonly known as high intra-reader variability. This occurs when a reader reports significantly different scores for the same image when seen at two different time points.

The intra-reader variability analysis was specified in the clinical trial protocol and adheres to the FDA guidance to industry. A high intra-reader variability means that this set of read-out data from SPARKLE cannot be used to conclude on the contrast effect and that a re-evaluation of all images was required. While this finding was unexpected and unfortunate, we are pleased that the patient recruitment is complete and that the images from these patients are available for the re-evaluation.

In September, we shared the plan to complete the re-evaluation of SPARKLE images and the expectation to reach headline results by May 2024. In December, we informed that the new independent readers had successfully completed the training program according to plan and that the image reading phase had started. Our entire team is focused on executing a high-quality re-evaluation according to plan and dedicated to ensuring the

delivery of the results by May 2024. We look forward to bringing Orviglance to patients in need and continue to have confidence in the global medical need for a MRI liver imaging contrast agent without gadolinium.

Recognition in the scientific community. We were pleased to see the acceptance for publication of a scientific review article on Orviglance in the journal Investigative Radiology in a special issue "A new era in MR contrast media", as announced in October. The scientific review article, titled *Oral manganese chloride tetrahydrate, a novel magnetic resonance liver imaging agent for patients with renal impairment: efficacy, safety and clinical implication*, reviews and discusses liver imaging in patients with severely impaired kidney function as well as the development of Orviglance and its potential role in clinical practice. It's a pleasure to have this publication accepted in one of the leading journals in radiology, showing that the scientific community sees a need for novel contrast agents without gadolinium.

Expanded commercialization strategy. Orviglance addresses a well-defined unmet medical need. Our in-depth market research and real-world data point to an attractive commercial potential with an annual global addressable market of USD 800 million, with 100,000 procedures in the target patient population in the US alone.

A focused launch plan built on advanced market insights is in place. In October, we expanded our strategy to commercialize globally through partners, while maintaining the previous option for an Ascelia Pharma led launch in the US with selected outsourcing partners.

Strengthened financial position. We ended the fourth quarter with SEK 22 million in cash and cash equivalents. Our significant cost savings initiatives implemented in Q3, led to a substantially lower cost level in Q4. This trend will continue into 2024.

On 4 February 2024, we announced that we have secured additional financing of up to SEK 35 million. Of these, SEK 20 million is received. The remaining SEK 15 million is available in the second quarter of 2024, provided that the total financing does not exceed 10 percent of the company's market capitalization. With the full SEK 35 million financing, we have a cash runway into Q2 2025, covering both the ongoing re-evaluation of images from the Phase 3 study with Orviglance, and completion of time critical activities for the New Drug Application (NDA) for the FDA. A positive headline result from the SPARKLE phase 3 study is a key driver of the next milestones for Orviglance, as well as of continued operations and of financing growth the coming year and beyond.

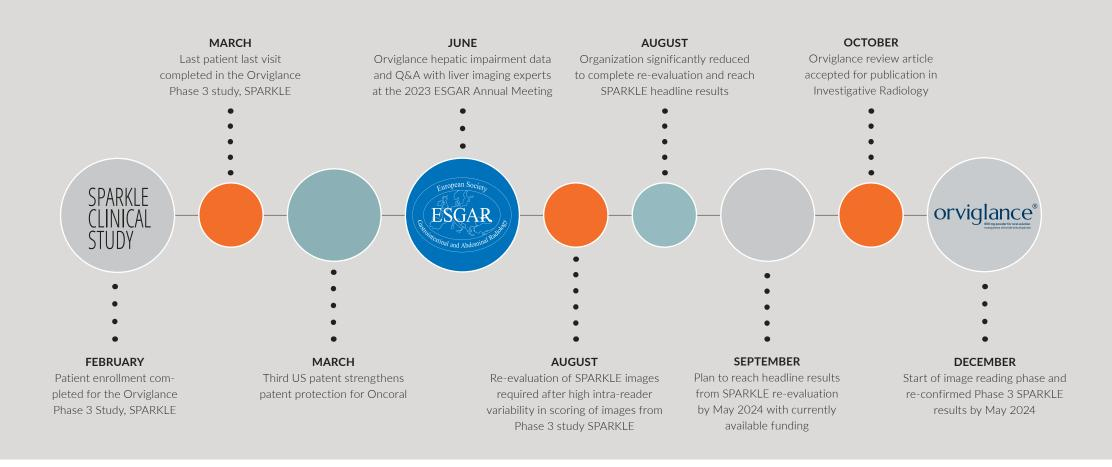
"Our strengthened financial position ensures financial and strategic flexibility."

Attractive opportunities ahead. In 2023, we successfully completed patient recruitment for the Orviglance Phase 3 study and we expect headline results by May 2024. We continue to have confidence in positive headline results and in the global unmet need for a liver imaging contrast agent without gadolinium.

As we continue our efforts in this transformative year for Ascelia Pharma, I look forward to sharing our progress and our opportunities for 2024 and beyond.

Magnus Corfitzen, CEO

KEY EVENTS IN 2023



ADVANCING ORPHAN ONCOLOGY

OUR VALUES

FOCUS

We are devoted to improving the lives of patients and creating values for our stakeholders.

COURAGE

We work tirelessly and follow our convictions even when it means changing status quo.

INTEGRITY

We build powerful relationship with mutual respect and adhere to the high ethical standards of our industry.

Building Ascelia Pharma and building value

OUR VISION

To be a leader in identifying, developing and commercializing novel drugs that address unmet needs of people with rare cancer conditions.

OUR BASE

Our headquarter is in Malmö, Sweden, and our US base is in New Jersey.

Ascelia Pharma shares are listed on NASDAQ Stockholm (ticker: ACE).

ADVANCING PIPELINE AND COMMERCIAL **CAPABILITIES**

- ORVIGLANCE Phase 3
- ONCORAL Phase 2 readv

PRODUCT LAUNCH AND EXPANDING PIPELINE

- ORVIGLANCE revenue
- ONCORAL Phase 2

ESTABLISHED MARKET POSITION **IN ORPHAN ONCOLOGY**

- ORVIGLANCE market leader
- ONCORAL Phase 3

OUR PIPELINE

ORVIGLANCE

Diagnostic drug for liver magnetic resonance imaging (MRI) in ongoing Phase 3

Orviglance is our first-in-class <u>non</u>-gadolinium diagnostic drug (contrast agent) to be used for MRI-scans of the liver. Orviglance is developed to improve the visualization of focal liver lesions (liver metastases and primary liver cancer) in patients with impaired kidney function at risk of severe side-effects from the gadolinium contrast agents currently on the market.


- Manganese-based diagnostic drug with FDA Orphan Drug Designation
- The only late-stage gadolinium-free agent
- \$800 million global annual addressable market

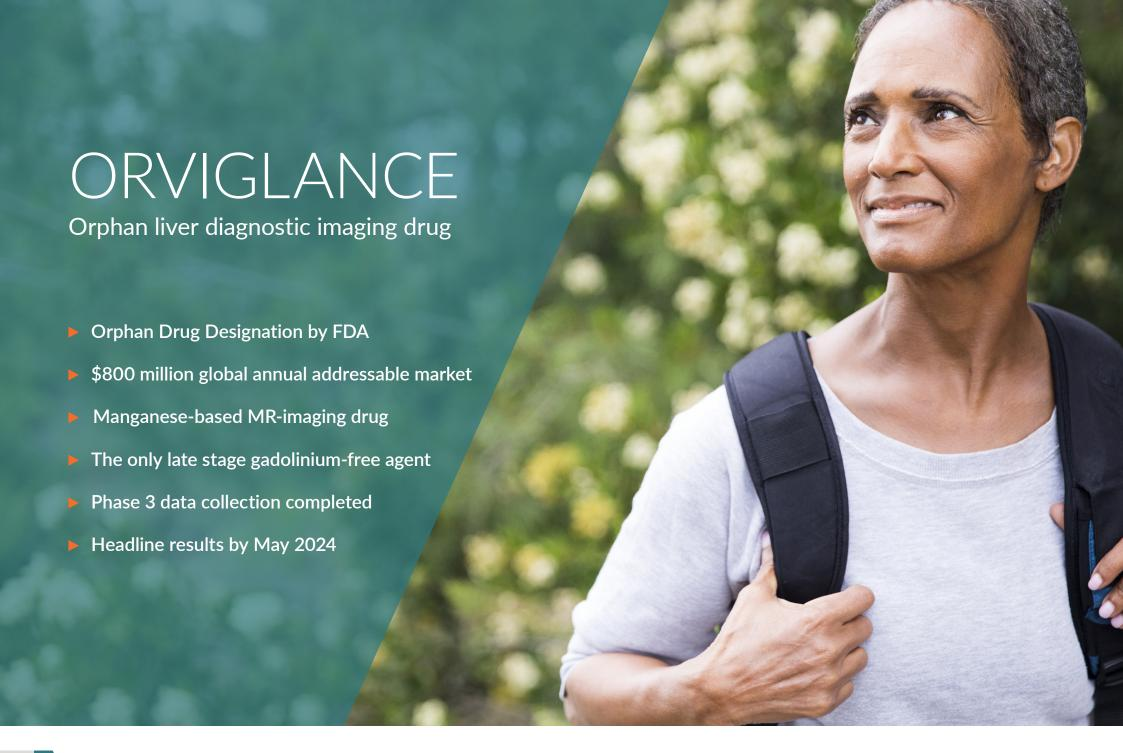
ONCORAL

Daily tablet chemotherapy ready for Phase 2

Oncoral is our novel oral irinotecan chemotherapy tablet developed initially for the treatment of gastric cancer. The potential anti-tumor effect of irinotecan is well established.

- Oral daily dosing of irinotecan chemotherapy
- Potential for better efficacy and safety by frequent low dosing
- Ready for Phase 2 in gastric cancer; potential to expand into other cancers





MANAGING CANCER IN THE LIVER DRIVES OUTCOMES

One of the reasons that cancer is a serious disease is its ability to spread to other parts of the body than the location of the primary tumor (i.e. where the first tumor formed). When cancer cells spread to distant lymph nodes, tissues or organs, it is called metastatic cancer. Cancer can spread to any part of the body, but certain areas such as the liver are more prone to metastases than others.

The liver is the second most common organ for metastasis after the lymph nodes. Up to 50-70 percent of patients with colorectal cancer develop liver metastases, and liver metastases seem to play a significant role in the cause of death of patients who die with breast or colorectal cancer.

Correct diagnosis is critical for management of patients with liver metastases. For this, imaging plays an essential role in both initial staging, pre-operative planning, monitoring of treatment effect and surveillance for recurrence of disease. If liver metastases are accurately and timely detected and deemed eligible for surgical removal, the survival rate can be significantly improved, and sometimes full recovery is possible. For example, the five-year overall survival rate for patients undergoing resection for colorectal liver metastases has been reported to be 46 percent compared to only 6 percent for patients who were not subjected to surgical treatment of their liver metastases².

Magnetic Resonance Imaging (MRI) is considered the preferred imaging modality for both initial cancer disease staging and monitoring of liver metastases. MRI is an imaging method that uses non-ionizing radiation to create useful diagnostic images. MRI scans use radio waves and strong magnets, and unlike CT and PET, MRI doesn't gives ionizing radiation to the patient. To enhance the quality of the MRI, patients are given contrast agents prior to the procedure.

Contrast agents improve the MRI-scans. A contrast agent is a substance that make abnormalities, such as metastases, appear clearer in the image. This occurs thanks to the special magnetic properties of the chemical element in the contrast agent.

DETECT AND LOCALIZE TREAT IMPROVE SURVIVAL MRI is the most sensitive method Treatment options for Accurate, early detection of liver metastases for detection of liver cancer or liver metastases are: significantly impact treatment decisions and metastases1 patient survival Surgical resection Contrast agents are given to (only if detected early) Example: Colorectal cancer² maximise accuracy of liver The 5-year overall survival rate increased Localized therapies (ablation metastasis detection in MRI from 6 percent to 46 percent in patients with embolisation, radiation) colorectal cancer, when liver metastases were Drug therapy resected surgically compared with patients who did not undergo surgery

CURRENT CONTRAST AGENTS NOT FOR EVERYONE

Contrast agents assists in diagnosis and staging of cancer lesions and help guide treatment decisions and planning. MRI with contrast is a very sensitive and useful imaging method to assess and select patients eligible for metastatic resection or locally directed non-surgical treatment. MRI with contrast is also used to determine if a given treatment has been effective and for surveillance of possible recurrence of disease.

Current contrast agents on the market are not for everyone.

Patients with severely impaired kidney function are at risk of severe side effects from using the contrast agents currently used. Contrast agents today are based on the heavy metal gadolinium and for patients with impaired kidney function these contrast agents increase the risk of Nephrogenic Systemic Fibrosis (NSF). NSF is a rare, but serious and life-threatening condition. It is characterized by inflammation and fibrosis (connective tissue sclerosis) in various tissues, such as the skin, joints, muscles, diaphragm, and pulmonary vessels. The condition can deteriorate quickly, and even lead to death due to failure of several different organ systems.

Black-box warnings. Current contrast agents carry black box warnings for patients with severely impaired kidneys. Regulatory agencies such as FDA and EMA have published guidelines for the use of gadolinium-based-contrast agents (GBCAs) in MRI with restrictions on the use of GBCAs on patients with severely reduced kidney function.

Orviglance - free from gadolinium. Orviglance is expected to be the first gadolinium-free contrast agent for the liver. For patients with severely impaired kidney function, the preferred im-

aging choice today is an MRI-scan without a contrast agent. This reduces the ability to find and treat liver metastases and consequently patients' chances of survival. Our goal is to establish Orviglance as the standard of care contrast agent for patients with severely impaired kidneys.

Gadolinium concerns also for patient with normal kidney function. In addition to the association with NSF, there have been recent reports of accumulation of gadolinium in the brain. Although the side-effects of brain accumulation of gadolinium are yet to be determined, the EMA suspended three gadolinium-based products in November 2017. In December 2017, the FDA warned that gadolinium-based contrast agents (GBCAs) are retained in the body and required new class warnings.

Orviglance aims to be the standard liver MRI contrast agent for patients with impaired kidney function

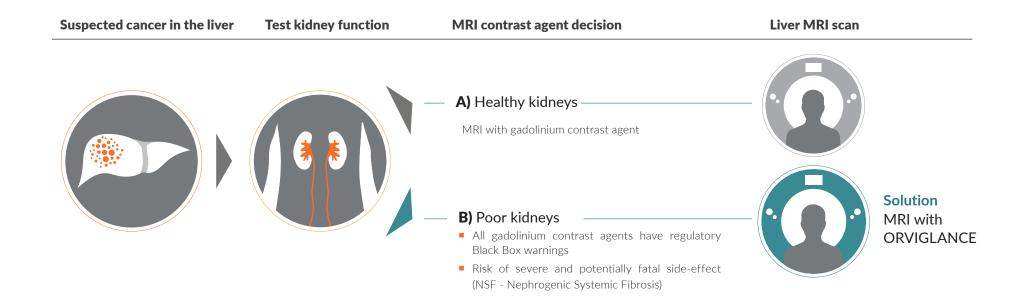


WARNING: NEPHROGENIC SYSTEMIC FIBROSIS (NSF)
See full prescribing information for complete boxed warning.
Gadolinium-based contrast agents (GBCAs) increase the risk for NSF among
patients with impaired elimination of the drugs. Avoid use of GBCAs in these
patients unless the diagnostic information is essential and not available with
non-contrasted MRI or other modalities.

- · The risk of NSF appears to highest among patients with:
 - Chronic, severe kidney disease (GFR < 30 mL/min/1.73m2), or
- Acute kidney injury.
- Screen patients for acute kidney injury and other conditions that may reduce renal function.
- For patients at risk for chronically reduced renal function (for example, age > 60 years, hypertension, or diabetes), estimate the glomerular filtration rate (GFR) through laboratory testing (5.1)

ORVIGLANCE ADDRESSES UNMET NEEDS FOR LIVER MRI IN PATIENTS WITH KIDNEY IMPAIRMENT

Orviglance aims to be the standard of care liver MRI contrast agent for patients also suffering from severe kidney impairment. These patients are at risk of severe side-effects from using gadolinium-based contrast agents and would benefit from a non-gadolinium agent. Orviglance aims to fill this unmet medical need and become standard of care for this patient group.



HOW ORVIGLANCE WORKS

Orviglance is an orally administrated contrast agent developed for use with MRI of the liver. It is based on the chemical element manganese, which is a natural trace element in the body. After having been absorbed from the small intestine, the manganese is transported to the liver where it is taken up by and retained in the healthy liver cells.

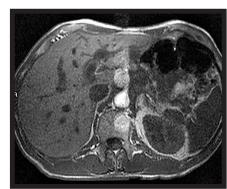
The high manganese uptake causes the normal liver tissue to appear bright on MR images. Metastases and tumor cells do not take up manganese to the same extent as normal liver tissue and therefore appear dark on MR images. With Orviglance, liver metastases are consequently easier to identify due to this contrast effect.

When administered orally, manganese is absorbed from the gastro intestinal tract, taken up in the liver and excreted via the bile. Due to the high pre-systemic first pass effect only minimal amounts reach the blood stream, so the systemic exposure is very low, reducing risks of systemic side effects. The mean manganese blood concentration values were within the normal range at all dose levels tested in the clinical studies with Orviglance.

Patient example from our Phase 2 study¹

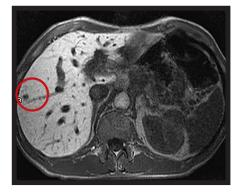
Unenhanced liver MRI

(i.e. without contrast agent)



No metastasis visible

Orviglance enhanced liver MRI



Metastasis becomes visible

SEVERAL BENEFITS WITH ORVIGLANCE

Key benefits of Orviglance



Potential to be the first and only broadly available non-gadolinium contrast agent for liver MRI

Based on manganese – a natural trace element in nature and the body – with no risk of NSF

Strong evidence for improved liver MRI enhancement from phase 1 and 2 studies

Limited systemic exposure and good safety profile

Ease of use for patients and clinicians with oral administration and a flexible MRI procedure window from ingestion

The strong contrast effect with Orviglance observed in the completed phase 1 and 2 studies makes it a good candidate as liver contrast agent for patients where the use of gadolinium-based contrast agents may be medically inadvisable or cannot be administered. Orviglance has the potential to offer a significantly better alternative than unenhanced MRI (i.e. MRI with no medical contrast agent). The patient segment for Orviglance comprises mainly patients with severe kidney impairment who have an estimated glomerular filtration rate (eGFR) below 30 mL/min/1.73 m², i.e. patients with chronic kidney disease stages 4 and 5 as well as patients with acute kidney injury.

In summary, there is a large medical need since there is no contrast agent not associated with risks related to gadolinium broadly available for patients with severe kidney impairment who require an MRI scan of the liver. We believe Orviglance has the potential to become the preferred liver MRI contrast agent for this group of patients.

STRONG CLINICAL RESULTS

Eight out of nine clinical studies completed. The clinical program for Orviglance consists of nine studies – eight phase 1 and 2 studies and one pivotal phase 3 study (SPARKLE). The eight phase 1 and 2 studies, with 201 subjects, have been completed. SPARKLE has completed enrollment with 85 patients. In total, 286 subjects (healthy volunteers and patients) will contribute to the overall clinical evaluation of Orviglance.

Consistent strong efficacy readout and safety profile. Overall, the results from the eight completed clinical studies showed that Orviglance was safe and well tolerated with mostly reports of mild and transient adverse events related to the gastrointestinal tract (diarrhea and nausea). These studies also showed that diagnostic quality scores were improved and provided strong support for Orviglance as an effective non-gadolinium liver MRI contrast agent.¹

Six of the phase 1 and 2 studies were completed before the initiation of the phase 3 program. In addition, a study investigating the effect on the MRI contrast performance in connection with of food intake shortly before administration of Orviglance (food effect study) and another study investigating safety and pharmacokinetics of Orviglance in patients with various degree of liver impairment (hepatic impairment study) were completed. The food effect study demonstrated that the MRI signal enhancement in the liver after a light meal was comparable to fasting conditions. The hepatic impairment study demonstrated that there was no renal excretion of Orviglance. Excretion is primarily occurring via the liver also in this subgroup of patients. No new adverse events were observed in the study.

Blinded read study confirming strong efficacy data. In order to further validate the results of the first six individual clinical studies and provide guidance for the design of the Phase 3 program, Ascelia Pharma performed a re-evaluation of all the available imaging data, in a so-called "blinded re-read" study. The results of this blinded read study have been presented at large radiology conferences.

The blinded re-read study, which included 178 persons (healthy volunteers and patients) confirmed that Orviglance significantly improves MRI performance compared to unenhanced MRI (without contrast). Importantly, Orviglance improved MRI performance in terms of lesion visualization (also termed lesion contrast; p-value <0.0001) and border delineation (p-value <0.0001) when measured with a methodology similar to what is used in the phase



1) These studies have been published in Thomsen HS et al, Acad Radiol 2004: 11: 630-636, Thomsen HS et al. Eur Radiol 2007, 17: 273-278, Rief M et al. Invest Radiol. 2010; 45: 565-71, Brismar TB et al.. Eur Radiol 2012; 22:633-41, Albiin N et al. MAGMA. 2012; 25:361-368, Shamsi, K., Oral presentation at ESGAR 2022: SSGI12-2, Lisbon, Portugal., Shamsi, K., Oral presentation at RSNA 2022: W7-SSGI15-2, Chicago, IL, United States. Hepatic impairment study ASC MAN-P017 has not yet been published.

3 program. Further, compared to unenhanced MRI, 33 percent more lesions were detected with Orviglance-enhanced MRI.

In 2021/2022, a new re-read analysis was performed of a MR images from a study that originally was designed to evaluate the diagnostic performance of Orviglance in comparison with

a gadolinium-based contrast agent in 20 patients with known-liver metastasis¹. This new re-read used the exact same evaluation method for the primary endpoint of lesion visualization as is used in the pivotal phase 3 study: three blinded, independent radiologists scored the border lineation and lesion contrast on unenhanced MR images and with Orviglance. The results

of this new analysis confirmed that Orviglance-enhanced liver images were comparable to gadolinium-enhanced images and Orviglance provided superior liver MRI enhancement vs. unenhanced MRI (p-value <0.009).

Consistent positive efficacy and safety¹⁻⁷

Completed program of 8 studies in 201 patients and healthy volunteers



Evaluation Before Phase 3

Re-read of efficacy across all studies

140 patients (72 subjects and 68 compassionate use program)

Re-Evaluation Orviglance vs. Gadolinium & Unenhanced

Re-read by 3 blinded readers of 20 patients with liver metastases

Food Effect Study

Effect of food intake on absorption and signal intensity (39 subjects)

Eight Studies Completed 1-7

Evaluating safety and efficacy

Totally 201 patients and healthy volunteers

Hepatic Impairment Study

Effect of hepatic impairment on safety and pharmacokinetics (35 subjects)

- 1) Thomsen HS et al, Acad Radiol 2004: 11: 630-636 6) Study CMC-P005, primary objective to study of Orviglance for 2) Thomsen HS et al. Eur Radiol 2007, 17: 273-278 (not published)
 - 7) Results from Phase 1 and 2 and Food Effect and Hepatic Impairment Studies presented at RSNA and ESGAR conferences between 2022 and 2023

Study CMC-P005, primary objective to study of Orviglance for imaging of bile ducts (not published)

Phase 3 pivotal results pending 85 patients completed

Phase 3
Pivotal Study
SPARKLE



Efficacy and safety

in target patient population (data collection from 85 patients completed)

3) Rief M et al. Invest Radiol. 2010; 45: 565-71

4) Brismar TB et al.. Eur Radiol 2012; 22:633-415) Albiin N et al. MAGMA. 2012; 25:361-368

PHASE 3 HEADLINE RESULTS EXPECTED BY MAY 2024

The pivotal Phase 3 study (SPARKLE) is a global multicentre study, which has been completed with 85 enrolled patients with suspected or known focal liver lesions and severely impaired kidney function. The primary objective is to demonstrate an improved visualization of liver lesions compared to MRI without contrast, unenhanced MRI.

The primary endpoint of the SPARKLE study is similar to what was studied in the Phase 1 and 2 studies. The strong results in the

Phase 1 and Phase 2 studies, both in terms of safety and efficacy, provide a solid foundation for the ongoing Phase 3 program.

Phase 3 patient recruitment completed. The Phase 3 study, SPARKLE has completed enrollment with 85 patients. The evaluation of the primary endpoint is independently carried out by three blinded radiologists (readers), who assessed both changes of visualization of liver lesions with and without Orviglance (the primary endpoint), as well as other secondary efficacy endpoints.

Headline results on track for May 2024. During the evaluation of the reading result from Phase 3 patient images, a very high, and unexpected, intra-reader (within reader) variability in the assessment of the primary efficacy variables were detected for two of the three readers, making the readout-data unreliable.

All images are now being re-evaluated by new independent readers. The re-evaluation is designed to secure reader consistency with focus on reader selection, training and monitoring. The re-evaluation is on track for headline results by May 2024.

Orviglance clinical Phase 3 study

NUMBER OF PATIENTS	Global study with 85 patients		
PRIMARY ENDPOINT	 Lesion visualization Border delineation (border sharpness of lesions) Lesion contrast (conspicuity compared to liver background) 		
COMPARATOR	Unenhanced MRI + Orviglance MRI vs. Unenhanced MRI		
EVALUATION	Centralized evaluation by 3 radiologists		
RANDOMIZATION	None - each patient their own control		
FOLLOW-UP	Less than a week		

Strong support to Phase 3 endpoints from completed studies

The completed Phase 1 and Phase 2 studies have shown strong efficacy results regarding the endpoints that will be evaluated in the Phase 3 study. The completed studies, involving 178 persons in total¹, have showed a highly significant improvement compared to unenhanced MRI in:

- Border delineation: p-value <0.0001
- Lesion contrast: p-value < 0.0001



Results from both variables show that Orviglance significantly improves MRI performance.

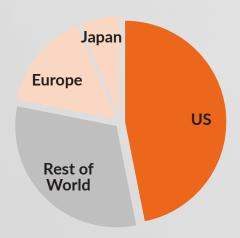
1) The above mentioned results stem from of a blinded-read study, which comprised all imaging data from six phase 1 and 2 studies completed before start of the phase 3 program. The blinded-read results have been presented at major radiology conferences

ANNUAL ADDRESSABLE MARKET OF \$800 MILLION

\$800 M global annual addressable market

Market estimate based on:

- Patients with primary liver cancer or liver metastases and severe kidney impairment (~4 percent)
- Actual imaging procedures (real-world data)¹
- Payer and expert input (+75 stakeholders)²



Unique opportunity to address an unmet need

Orviglance addresses an attractive market opportunity by offering contrast enhanced liver imaging for cancer patients with poor kidney function

- not associated with gadolinium safety risks for patients with poor kidney function
- addressing the increasing demand for alternatives to toxic gadolinium

90 percent of health care professionals are concerned by safety issues related to gadolinium contrast agents, including NSF. In fact, according to market research, 16 percent of healthcare providers have experienced gadolinium-induced NSF³.

In the US alone real-world data shows that 100,000 abdominal imaging procedures are performed every year in 50,000 patients that fall under the black-box warning for gadolinium contrast agents, which is about 4 percent of the cancer patient population undergoing abdominal imaging.

A clear strategy

Our go-to-market model for Orviglance is opportunity driven and allows for BOTH partnering options to leverage established capabilities with a lower investment requirement by Ascelia Pharma AND own commercialization allowing Ascelia Pharma to create an attractive top-line and expand value adding commercialization capabilities.

UNIQUE OPPORTUNITY

Give people with cancer in the liver and poor kidney function ACCESS TO SAFE AND EFFECTIVE IMAGING to live healthier and longer lives

CLEAR AMBITION

Be the STANDARD OF CARE liver imaging choice for cancer patients with poor kidney function

FOCUSED STRATEGY

Ensure OPTIMAL LABEL, timely SUPPLY and launch READINESS Drive EARLY ADOPTION AND PREFERENCE by decision makers with focused efforts and a strong value proposition

"In light of the new timeline for Orviglance development, our commercialization strategy is expanded to also consider partnership opportunities for launch in the US. Our confidence in the commercial potential of Orviglance is unchanged, and having a partner would significantly reduce our investments in the launch.", says Julie Waras Brogren, Deputy CEO

1) Ascelia Pharma market research on real-world volumes with DRG (2020)
2) Market access research and analyses with Charles River Associates (2020). Triangle (2022)

and Trinity (2022), incl. 75 stakeholder and expert interactions. Final pricing and access strategy subject to Phase 3 data and payer evidence

3) Ascelia Pharma market research with Two Labs including 254 US HCPs (2022).



STRONG RESULTS FROM MARKET RESEARCH

New market research says 84 percent US healthcare professionals likely to use Orviglance imaging agent in target population. Deputy CEO, Julie Waras Brogren, answers questions about the research.

Why is this market research important for Ascelia Pharma?

When preparing for launch, it is important to understand how decision makers see the value proposition of Orviglance – What influences their decisions? How do they perceive the unmet need and value proposition of Orviglance? These insights are key to launch preparations because they help us engage with the right influencers, with the right arguments at the right time.

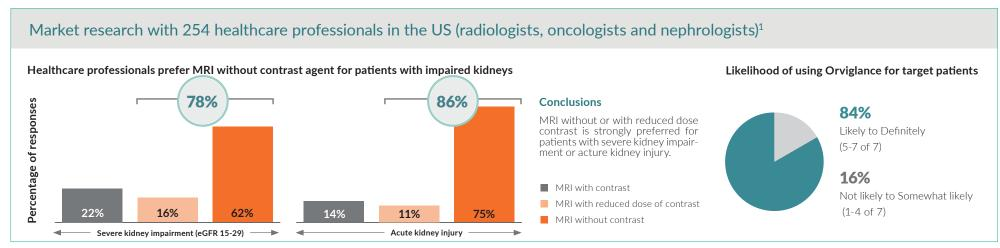
What did the research teach you and the team? The independent research was conducted with more than 250 healthcare professionals (radiologists, nephrologists and oncologists). The results confirm the strong need for an effective and safe alternative to gadolinium-based contrast agents (GBCAs) in liver imaging for patients with reduced kidney function. Firstly, safety is a key decision driver of using an MRI contrast agent.

The most concerning side-effect overall when using GBCAs is Nephrogenic Systemic Fibrosis (NSF), followed by allergies and gadolinium toxicity. 16 percent of the 254 respondents have experienced a case of NSF – and more than half of these health-care professionals have practiced medicine less than 15 years, i.e. they were not in clinical practice before the FDA black-box warning was issued in 2007.

In line with their concerns, key decision makers say that they prefer to use MRI without contrast agent for patients with severe kidney impairment (eGFR below 30) or acute kidney injury (AKI). Around 80 percent of the time, they use either MRI without a contrast agent or reduced dose MRI for these vulnerable patients.

Respondents also say that patients are generally aware of the risks associated with GBCA, particularly patients with poor kidney function, regardless of whether they have had an MRI before. When presented the product profile of Orviglance, 84 percent of respondents say they are likely to or definitely will use Orviglance for the target patient population. These results are consistent with findings from quantitative research completed in 2018.

How can you use this market research? The positive reactions to Orviglance from the research participants are incredibly encouraging. This gives us confidence that, once available, Orviglance can improve the outcomes for patients whose current diagnostic options are sub-optimal. We will also use the valuable insights from the survey when engaging with key stakeholders as we prepare for launch.



1) As part of the preparations for Orviglance launch, Ascelia Pharma conducted primary market research in the US with Two Labs. The research covered 16 interviews and a survey among 254 HCPs, including 154 radiologists, 50 nephrologists and 50 oncologists. The research was conducted end 2021/early 2022.

MOMENTUM FOR AN ALTERNATIVE TO GADOLINIUM

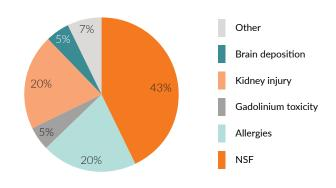
The attention to issues related to gadolinium exposure and the need for safer alternatives is growing.

Risks for kidney patients impact clinical decisions. For patients with impaired kidney function, healthcare professionals, payers and other key decision makers in radiology are well aware of the regulatory black-box warning of the use of gadolinium-based contrast agents (GBCAs). In fact, market research shows that in the US almost 90 percent of hospitals have guidelines for the use of GBCAs¹ and more than 90 percent of healthcare professionals think the risk of nephrogenic system fibrosis (NSF) is a concern when using GBCAs².

Overall, insights and market research tell us that the safety concerns related to the use of gadolinium impact clinical decisions making and that the preferred imaging choice for patients where the use of gadolinium is medically inadvisable is an MRI without contrast, or with a non-liver specific lower-risk GBCA – both reducing the ability of clinicians to find and treat focal liver lesions, ultimately impacting the patient's treatment and chance of survival.

Orviglance aims to address this need for a liver imaging option for cancer patients with impaired kidney function, where patients, caretakers and healthcare providers are free from concern or uncertainty of gadolinium-related safety risks.

NSF and other gadolinium toxicities are the most important concerns of GBCAs^2



N = 254, oncologist, nephrologist, and radiologist responses.
Q: Which side effects or adverse events are you most concerned about when using contrast agents (shown as percent split of highest concern).

Beyond the safety concerns for patients with kidney disease, there is growing attention to other concerns related to the use of gadolinium. Unknown safety impact of gadolinium retention in the brain and other organs. Beyond the risk of NSF in kidney impaired patients, gadolinium is well known to be retained in the brain and other organs in patients, regardless of kidney function. Scrutiny over the possible short- and long-term safety risks of gadolinium retention is a key concern of the scientific and medical communities, as well as regulators such as the FDA. And many questions remain open.

For example, a group of researchers write 'Recently studies have confirmed gadolinium accumulation in human brain following repeated gadolinium-based contrast agent administrations, regardless of an intact blood-brain barrier or normal renal function. Linear chelates GBCAs can result in more gadolinium deposition than macrocyclic chelates GBCAs. However, the impact of the retained gadolinium in the brain remains unknown, which needs large prospective studies to clarify in the future. It is recommended to take caution when using macrocyclic chelates GBCAs and keep as low doses as possible for reducing gadolinium accumulation in brain.'3

¹⁾ Market research for Ascelia Pharma by Back Bay in 2019, including surveys with 84 US radiologists.

Market research for Ascelia Pharma conducted by Two Labs Pharma Services in Q4 2021/Q1 2022, including 16 interviews and 254 surveys with US oncologist, nephrologist, and radiologist responses

Bang G. Gadolinium Deposition in Brain: Current Scientific Evidence and Future Perspectives. Mol. Neurosci., 20 September 2018.



At the end of 2021, members of the American College of Radiology (ACR) recommended a new term for symptom reported after GBCA exposure —Symptoms Associated with Gadolinium Exposure, or SAGE – in order to help researchers and healthcare providers describe and standardize reporting of these symptoms. ¹

In 2022, the FDA reminds healthcare providers that safety information should be given to patients before receiving GBCA injections. The agency states '...we are requiring several actions to alert healthcare professionals and patients about gadolinium retention after an MRI using a GBCA. These include requiring a patient Medication Guide that every patient will be asked to read before receiving a GBCA. We are also requiring manufacturers of GBCAs to conduct human and animal studies to further assess the safety of these agents'². With this in mind, the FDA required gadolinium manufactures to conduct a long-term study to understand the possible effects of GBCA administration on body movement and mental skills when given to patients multiple times over 5 years.³

Increasing environmental scrutiny. It is also well known that gadolinium is excreted via the kidneys in urine. Because it is difficult to remove in our sewage systems, it is discharged into the

environment and into our drinking water. Gadolinium concentrations in rivers and drinking water is found to be higher close to larger cities and densely populated areas – and gadolinium is even found in soft drinks.⁴

In short, regulators, researchers and the medical community are acting on the uncertainties and unknown safety risks of the use of gadolinium and there is a growing urgency to find a viable alternative to the growing use of gadolinium – an alternative that is neither associated with the short- and long-term safety concerns of gadolinium for patients, nor with the unknown effects of gadolinium in our environment and drinking water. The industry is responding with innovation focused on safer and smaller dose gadolinium alternatives, as well as non-gadolinium contrast agents.

For Ascelia Pharma, the momentum for an alternative to gadolinium, for Orviglance, is getting better and better. Orviglance is the only late-stage non-gadolinium MRI contrast agent in development and is expected to be first-in-class to lead a more sustainable future with less gadolinium.

agents in surface waters. Water Res. 2021 Dec 1;207.

McDonald R, et al Symptoms Associated with Gadolinium Exposure (SAGE): A Suggested Term. Radiology 2022 302:2, 270-273.

²⁾ FDA.gov: 'FDA warns that gadolinium-based contrast agents (GBCAs) are retained in the body; requires new class warnings', 20 Jan 2022.

³⁾ ODYSSEY Study. https://clinicaltrials.gov/ct2/show/NCT04373564

For example: Brünjes R. et al. Anthropogenic gadolinium in freshwater and drinking water systems, Water Research, Volume 182, 2020. Macke M. et al. Fast and automated monitoring of gadolinium-based contrast



UNMET NEEDS IN GASTRIC CANCER

Gastric cancer is a disease in which cancer cells form in the lining of the stomach. Almost all gastric cancers are adenocarcinomas, a cancer that begins in glandular tissue. Gastric cancer is often in an advanced stage when it is diagnosed. At this stage, it can often be treated, but rarely cured.

Gastric cancer is a serious disease. Gastric cancer is the third most frequent cause of cancer mortality. The five-year survival rate in the US and Europe is only 20 percent. In these regions 80-90 percent of the gastric cancer patients are diagnosed at an advanced stage and/or have disease relapse within five years. When diagnosed at a late stage, gastric cancer is typically un-resectable and/or metastatic. The incidence rate is higher in Asia, as exemplified by Japan where the incidence rate is five times that of the US and Europe.

USD 3+ billion annual market. The gastric cancer drug market is growing rapidly and is expected to reach USD 4 billion by 2029 according to the database of GlobalData. This growth is fueled by several factors, including an increase in the overall incidence as well as increase in treatment rates and extended treatment duration.

Irinotecan is an established and effective chemotherapy. The current first-line treatment of recurrent or advanced gastric cancer includes chemotherapy, generally as a combination of two or three drugs. Chemotherapeutic drugs (cytotoxics) stop the growth of cancer cells, either by killing the cells or by stopping them from dividing.

There are several chemotherapeutic drugs on the market, and one well-established and effective molecule is irinotecan. It has a proven anti-tumor effect and is approved for combination use in several solid cancer indications.

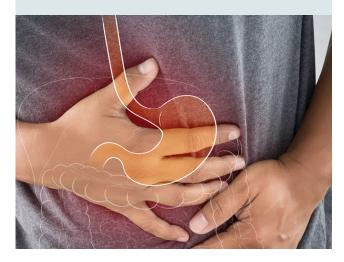
In the US and Europe, irinotecan is currently mainly used for treating metastasized colorectal and pancreatic cancer. Although irinotecan is currently not approved for treating gastric cancer in the US and in Europe, there is off-label clinical use. It is also recognized in clinical guidelines (ESMO, ASCO, NCCN) in monotherapeutic or combination treatment regimens for advanced gastric cancer. In Japan, irinotecan is approved for the treatment of metastatic gastric cancer.

Untapped market for oral formulations of irinotecan. Today, irinotecan is only available as high-dose intravenous infusion. Ascelia Pharma sees a significant and unmet medical need for new patient-friendly treatments that improve the life expectancy and quality of life for patients with gastric cancer.

Oncoral - an oral chemotherapy. Oncoral is a daily irinotecan tablet with the potential to offer better efficacy with improved safety following the daily dosing at home compared to intravenous high-dose infusions at the hospital.

Large unmet need to develop novel therapies

- 1 million new cases every year
- 3rd most common cause of cancer death
- Median survival less than one year
- Need for better and more optimal treatment options for late stage therapy



POTENTIAL BENEFITS OF DAILY DOSING

Oncoral is a novel daily irinotecan chemotherapy in development. Irinotecan chemotherapy has an established potent anti-tumor effect. Oncoral is a daily irinotecan tablet with the potential to offer better efficacy with improved safety following the daily dosing at home compared to intravenous high-dose infusions at the hospital.

Proven anti-cancer effect. The active substance in Oncoral is irinotecan, which has an established and proven effect in killing cancer cells. Irinotecan is a so-called antineoplastic agent that after metabolic activation inhibits the enzyme topoisomerase 1, thereby inducing cancer cell death via the prevention of their DNA replication. Irinotecan is converted by carboxylesterases, primarily in the liver, to the active metabolite SN-38 which is 100–1,000 more potent than irinotecan in killing tumor cells.

Potential to be the first oral version of irinotecan. Oncoral is a new patented oral tablet formulation of irinotecan, which enables a reliable release and efficient absorption of irinotecan from the gastro intestinal tract after oral administration. With oral administration, iriontecan can be given with low daily doses. This is very different from the current standard of giving a high intravenous doses every third week.

All-oral chemo combination. Oncoral has the potential to be combined with other chemotherapies and targeted cancer drugs and enable an all oral combination chemotherapy option with improved clinical outcomes.

ONCORAL - a novel formulation of irinotecan

Intravenous Oral, daily dosing New Gastric cancer cancer **ONCORAL** indications Potential to **Approved** expand Oncoral Colorectal cancer cancer into other solid Pancreatic cancer indications tumor indications


TODAY – Intravenous bolus infusions



Infrequent high-dose IV irinotecan

- Gastrointestinal and hematological side effects
- Dose limiting toxicity: 30 percent severe or lifethreatening (grade 3 or 4)

TOMORROW - Oncoral oral daily dosing



Potential - Frequent low-dose irinotecan

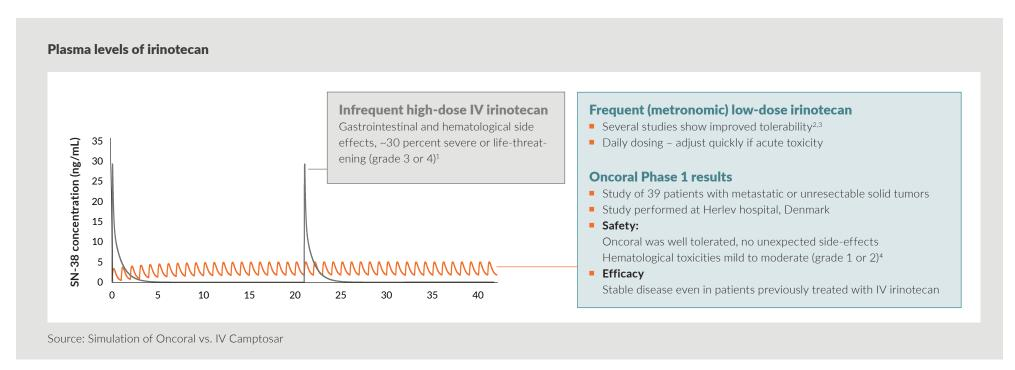
- Improved efficacy driven by pharmacokinetic profile
- Improved tolerability due to lower peak exposure with less severe side effects and manageable toxicity with flexible dosing

ONCORAL PHASE 1: ENCOURAGING RESULTS

Oncoral – potential to improve both efficacy and safety. Intravenous chemotherapy is often a trade-off between desired treatment effect and tolerability for the patient. With Oncoral as a daily irinotecan tablet there is a potential to improve both efficacy and tolerability compared to intravenous (IV) administration. In addition, it may offer convenience for the patient and at the same time reduce hospital costs with home administration.

Efficacy. The potential to improve efficacy is based on a fivefold higher conversion rate of irinotecan to the cytotoxic active metabolite SN-38 when dosed orally compared to an IV infusion. In addition, the principle of frequent, low daily dosing, also called metronomic dosing, may optimize the exposure of SN-38 and maximize the anti-tumor effect. Several studies provide proof of concept for metronomic dosing, including improved patient outcomes.

Safety. Conventional IV bolus administration of irinotecan is associated with toxicity. Most patients experience gastrointestinal and hematological side effects, of which approximately 30 percent are severe or life-threatening (grade 3 or 4, ref: Camptosar® prescribing information). Frequent low dosing, avoiding high peak plasma levels, may reduce toxicity and complications compared to high-dose IV infusions. Oral daily administration also brings the opportunity to adjust dosing quickly in case of acute toxicity.

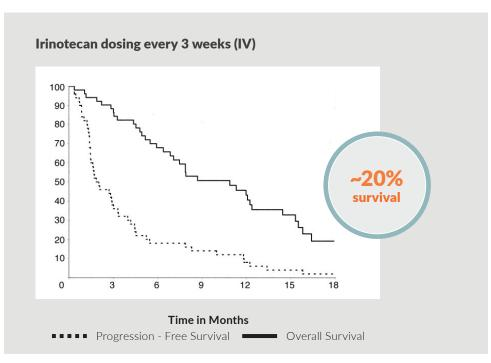


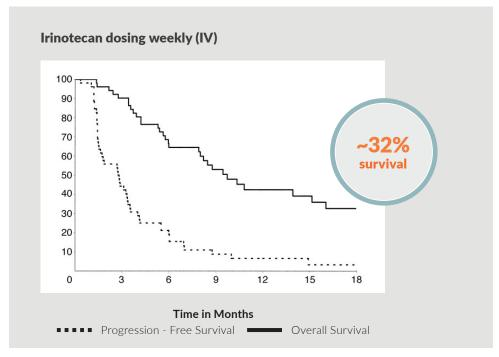
1) Camptosar prescribing information, 2) Furman et al 1999, 3) Perez et al 2004, and 4) Kumler et al 2018

IMPROVING EFFICACY BY FREQUENT LOW DOSING

There are a number of non-clinical and clinical studies that provide proof-of-concept for metro-nomic/frequent low dosing of irinotecan, including improved patient outcomes. The study below in patients with metastatic refractory breast cancer illustrates improvement in overall survival by frequent low dosing. Overall survival improved from 20 percent with dosing every third week with high dose to 32 percent with weekly dosing with a slightly lower dose¹. With Oncoral as a tablet, it will be possible with daily dosing.

OVERALL SURVIVAL: STUDY IN PATIENTS WITH METASTATIC REFRACTORY BREAST CANCER, N=103

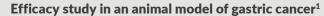




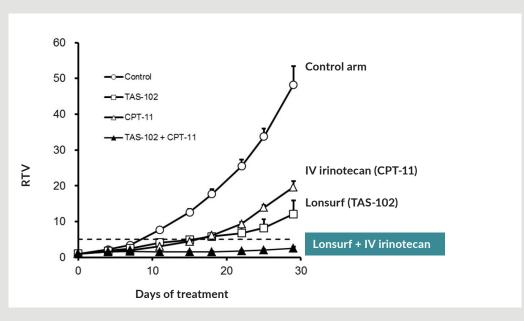
1) Perez et al. J Clin Oncol 2004: Randomized Phase II Study of Two Irinotecan Schedules for Patients With Metastatic Breast Cancer Refractory to an Anthracycline, a Taxane, or Both

POTENTIAL FOR SYNERGISTIC EFFECT

The planned Phase 2 study will address metastatic gastric cancer. In the study, Oncoral will be combined with Taiho Oncology's oral drug Lonsurf® that is used today for treating metastatic gastric cancer. The combination of irinotecan (the active substance in Oncoral) and Lonsurf has been tested in animal models, which showed that the combination almost stopped the tumor from growing and gave better results than administering them as monotherapies.



(Relative Tumor Volume, RTV)



Strong rationale for gastric cancer

- Large unmet medical need
- Clinical guidelines support efficacy of irinotecan
- Potential for Orphan Drug Designation
- Potential for synergistic effect between Lonsurf and irinotecan

1) Nukatsuka et al: Combination Chemotherapy Using TAS-102 and Irinotecan Hydrochloride, ANTICANCER RESEARCH 35: 1437-1446 015)

PHASE 2 STUDY DESIGN AND COLLABORATION

Phase 2 study design



Clinical collaboration with Taiho Oncology

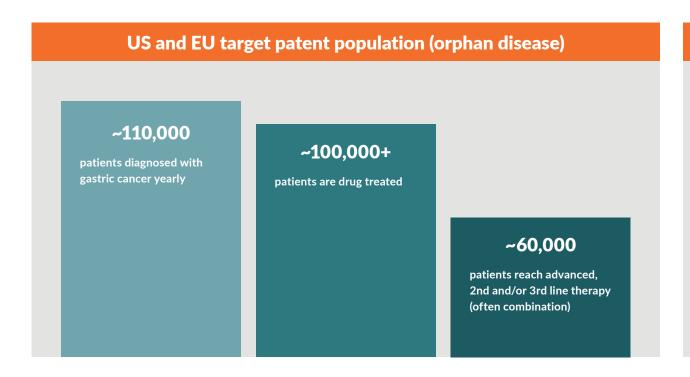
- Clinical Phase 2 collaboration with Taiho Oncology Inc. (part of Otsuka Group)
- Taiho Oncology Inc. will supply Lonsurf and provide scientific expertise
- The collaboration may be extended for further development
- Ascelia Pharma retains full development and commercialization rights



LONSURF® is approved for treatment of metastatic gastric cancer and metastatic colorectal cancer

A \$3 BILLION ANNUAL GASTRIC CANCER MARKET

There continues to be a significant unmet medical need for better treatment options within gastric cancer. This translates into a commercial opportunity for treatment gastric cancer in excess of \$3 billion on an annual basis. Many patients are diagnosed with gastric cancer every year, but the geographical spread is uneven. In United States and in Europe, it is a rare cancer type that allows for an Orphan Drug Designation. In Asia, it is unfortunate a highly prevalent disease in comparison.



Other key markets

Japan and South Korea have high prevalence and high diagnosis rates (~150,000 diagnosed patients/year)

China is the country in the world with the highest number of gastric cancer patients (~400,000 diagnosed patients/ year)

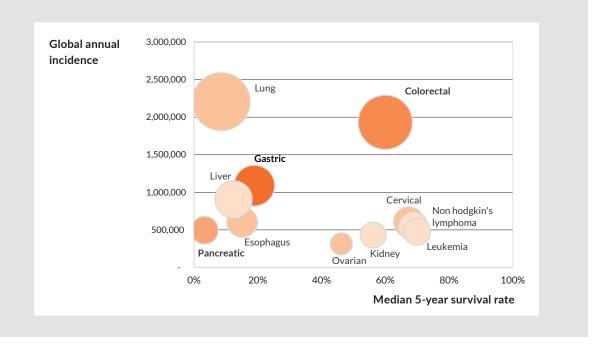
... other markets (~400,000 diagnosed patients/year)

OPPORTUNITIES IN OTHER CANCER FORMS

Beyond gastric cancer, there is potential for subsequent label expansion into other solid tumor indications. Within colorectal and pancreatic cancer, irinotecan for intravenous administration is already approved for use in Europe and the US. Apart from these indications, there are also other cancer forms where irinotecan has been clinically demontrated and recognized.

Potential for oral, daily dosing of irinotecan¹

- Current focus: Gastric cancer
 - 3rd highest cancer deaths²
 - Orphan opportunity (US and EU)
 - \$3 billion annual market³
- Approved indications for IV irinotecan infusions
- Indications for which IV irinotecan infusions are clinically demonstrated & NCCN guidelines recognized
- Indications for which IV irinotecan infusions are clinically demonstrated



¹⁾ Globocan 2020, WHO, Cancer Research UK

²⁾ International Agency for Research on Cancer (IARC, 2021)

³⁾ GlobalData - Gastric and Gastroesophageal Junction Adenocarcinoma - Global Drug Forecast and Market Analysis to 2024

SHAREHOLDER INFORMATION

Ascelia Pharma AB (publ) is listed on Nasdaq Stockholm under the ticker ACE. On 31 December 2023, the company had 33,757,746 registered common shares and 1,113,431 C-shares with 1/10 voting rights (C-shares are held by Ascelia Pharma AB).

Share performance and market cap

In 2023, Ascelia Pharma's share price declined by 77 percent. The decline is mainly due to the announcement that a re-evaluation of the images from the Phase 3 SPARKLE study is required. The market value of Ascelia Pharma at 31 December 2023 was SEK 0.1 billion.

In 2023, 39.4 million shares were traded on all marketplaces. The average number of shares traded per day in 2023 was 157,900.

Ownership structure

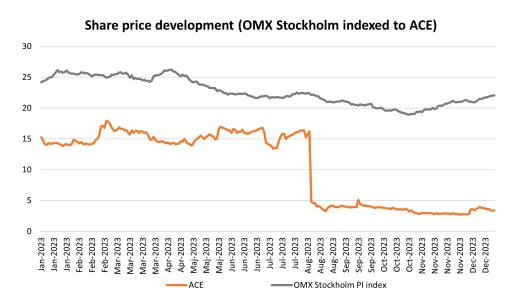
The five largest shareholders as of 31 December 2023 had a total of 37 percent of the capital and 38 percent of the votes. Around 6 percent of shares are held directly or indirectly by Management and Board members.

Financial information

Ascelia Pharma publishes four interim reports and an annual report. The reports are available to read and download from the website of Ascelia Pharma, www.ascelia.com.

2024 Annual General Meeting

The AGM of Ascelia Pharma AB (publ) will be held on 6 May 2024.





Equity analysts:

Ascelia Pharma is covered by Danske Bank, Carnegie (former Erik Penser Bank) and Redeye.

No. of shares	% of capital	% of votes
4,778,129	13.7%	14.1%
3,101,833	8.9%	9.2%
2,709,266	7.8%	8.0%
1,200,000	3.4%	3.6%
1,070,243	3.1%	3.2%
1,063,545	3.1%	3.1%
724,723	2.1%	2.1%
500,538	1.4%	1.5%
364,586	1.1%	1.1%
350,019	1.0%	1.0%
17,894,864	53.0%	51.3%
33,757,746	96.8%	99.7%
1,113,431	3.2%	0.3%
34,871,177	100%	100%
	4,778,129 3,101,833 2,709,266 1,200,000 1,070,243 1,063,545 724,723 500,538 364,586 350,019 17,894,864 33,757,746 1,113,431	4,778,129 13.7% 3,101,833 8.9% 2,709,266 7.8% 1,200,000 3.4% 1,070,243 3.1% 1,063,545 3.1% 724,723 2.1% 500,538 1.4% 364,586 1.1% 350,019 1.0% 17,894,864 53.0% 33,757,746 96.8% 1,113,431 3.2%

DIRECTORS' REPORT

The board and the CEO of Ascelia Pharma AB (publ), (Ascelia Pharma), based in Malmö, Sweden corporate ID no. 556571-8797 hereby submit the annual report and consolidated financial statements for the fiscal year 2023-01-01 – 2023-12-31 for the Group and the Parent company.

Ownership structure

Ascelia Pharma AB (publ) is listed on Nasdaq Stockholm. The largest shareholders per 31 December 2023 were Sunstone Life Science Ventures Fund II K/S with 4,778,129 shares (13.7 percent of total shares) followed by Avanza Pension with 3,101,833 shares (8.9 percent) and Fourth Swedish National Pension Fund (AP4) with 2,709,266 shares (7.8 percent).

ASCELIA PHARMA'S BUSINESS

Ascelia Pharma is a biotech company focused on orphan oncology treatments. We develop and commercialize novel drugs that address unmet medical needs and have a clear development and market pathway. The company has two drug candidates in clinical development.

About Orviglance

Orviglance (manganese chloride tetrahydrate) is a first-in-class oral contrast agent for MR-imaging developed to improve the detection and visualization of focal liver lesions (including liver metastases and primary tumors) in patients with reduced kidney function. These patients are at risk of serious side effects from the currently available class of gadolinium-based contrast agents. Orviglance has been granted an Orphan Drug Designation by the US Food and Drug Administration (FDA). A clinical program of nine studies, including the global Phase 3 study SPARKLE, have been fully enrolled. Results from the Phase 3 study are expected by May 2024.

About Oncoral

Oncoral is a novel irinotecan chemotherapy tablet developed initially for the treatment of gastric cancer. Irinotecan chemotherapy has an established potent anti-tumor effect. Oncoral is a daily tablet with the potential to offer better patient outcomes with improved safety following the daily dosing at home compared to intravenous high-dose infusions at the hospital. Following successful Phase 1 results, Oncoral is now prepared for Phase 2 clinical development.

The year in brief

At the beginning of March 2023, we completed the global multicenter study SPARKLE with MRI data from 85 completed patients. The results of the study were expected to be presented in the middle of the year 2023. During the analysis process, we identified a high level of inconsistency in the evaluation of the contrast effect by two of the readers (intra-reader variability). At the beginning of August, we announced that the discovery of intra-reader variability means that this read-out of the data from SPARKLE cannot be used to conclude on the contrast effect and that a re-evaluation of all images is required.

In order to be able to fulfill our ambition to achieve headline results, we were forced at the end of August to make a significant reduction of the organization. In mid-September, we also communicated the plan to complete the re-evaluation of the images from the SPARKLE study and the expectation to reach headline results in May 2024. In addition, we expanded the commercialization strategy for Orviglance to also consider launching in the US with a partner. In December, we were able to announce that the new image reading had begun and that the re-evaluation is proceeding according to plan.

In June, we presented data from the Hepatic Impairment Study in patients with hepatic impairment at the annual meeting of the European Society of Gastrointestinal and Abdominal Radiology (ESGAR). Ascelia also hosted a Q&A session with experts in liver imaging and the high unmet medical need for patients with severe renal impairment.

Our strong belief in Oncoral remains unchanged. In March 2023, we announced the decision of the U.S. Patent and Trademark Office to allow the issuance of a third patent covering the composition of Oncoral. The new patent covers the tablet composition and will provide protection until 2035 as well as the possibility of potential extension in the US.

Multi-year overview, Group

Financials key ratios for the Group

SEK thousands	2023	2022	2021
Net sales	-	=	=
Operating result	-110,914	-147,007	-137,948
Net result	-109,288	-131,223	-125,903
Earnings per share (SEK)	-3.24	-3.77	-3.82
R&D costs/operating costs (percent)	72%	80%	78%
Cash flow used in operating activities	-126,792	-125,263	-116,559
Equity	74,328	180,859	307,834
Liquid assets incl. marketable securities	21,855	149,555	261,599

FINANCIAL OVERVIEW 2023

FARNINGS AND PROFITABILITY

Net sales and other operating income

The Group's net sales in FY-2023 amounted to SEK 0 (SEK 0). Ascelia Pharma does not expect to recognize revenue before products have been launched on the market. Other operating income totalled SEK 1.6 million (SEK 0.8 million). The income refers to exchange rate gains.

Research and development costs (R&D)

R&D costs for the Group in FY-2023 were SEK 81.3 million (SEK 118.1 million). The cost decrease reflects the significant cost-cutting initiatives communicated in Q3.

Commercial preparation costs

During FY-2023, costs related to commercial preparations for Orviglance amounted to SEK 10.4 million (SEK 14.9 million). The cost decrease mainly reflects the decrease in commercial activities.

Administration costs

Administration costs for the Group in FY-2023 amounted to SEK 19.8 million (SEK 14.6 million). The cost increase primarily reflects a difference in recognized costs for employee incentive programs.

Operating results

The operating result in FY-2023 amounted to SEK -110.9 million (SEK -147.0 million. The decreased loss reflects the cost-cutting initiatives communicated at the end of Q3.

Net profit/loss for the period

The Group's net loss in FY-2023 amounted to SEK -109.3 million (SEK -131.2 million). Net financial income of SEK 1.3 million was recognized which primarily reflects interest gain from the bank. The decrease in net financial income compared to the same period last year (SEK 13.9 million) is explained by a significant decrease in the bank deposit held in USD. The net loss corresponds to a loss per share, before and after dilution, of SEK -3.24 (SEK -3.77).

CASH FLOW

Cash flow from operating activities before changes in working capital in FY-2023 amounted to SEK -105.0 million (SEK -139.9 million). The decreased outflow reflects the cost-cutting initiatives from Q3. Changes in working capital in the current period totalled an outflow of SEK -21.8 million (inflow of SEK 14.7 million) reflecting the decrease in accounts payable and other liabilities. Cash flow from investing activities for the period totalled an inflow of SEK 47 thousand (outflow of SEK -65 thousand). Cash flow from financing activities amounted to an outflow of SEK -0.9 million (outflow of SEK -1.1 million), which reflects amortization of lease liabilities.

FINANCIAL POSITION

On the closing date, equity amounted to SEK 74.3 million, compared with SEK 180.9 million per 31 December 2022. The decrease since 31 December 2022 reflects the net loss incurred. Liquid assets on the closing date amounted to SEK 21.9 million, compared to SEK 149.6 million per 31 December 2022. The decrease since 31 December 2022 reflects the net loss incurred..

4 February 2024 financing

The financing agreement with Formue Nord Fokus A/S announced on 4 February 2024 consists of a first tranche of SEK 20 million, of which SEK 15 million is convertibles and SEK 5 million is a loan, and a second tranche loan of the remaining SEK 15 million, available in the second quarter of 2024 provided that the total financing does not exceed 10 percent of the company's market capitalization at the time of the second tranche. The conversion price is set at 10.53 SEK per share. If the outstanding total financing represents more than 15 percent of the market capitalization at the end of a calendar quarter, the Company is required to repay SEK 2.5 million. The financing shall be repaid at the latest on 20 May 2025, but Ascelia Pharma has the option to repay the financing at any time and with no additional costs. Management believes that positive headline results from the SPARKLE phase 3 study is a key driver of the share price of Ascelia Pharma and therefore, as described above, of the access to the financing maintaining liquidity into Q2 2025. Without positive headline results, additional financing will be required during 2024.

RISK AND RISK MANAGEMENT

RISK MANAGEMENT AS AN INTEGRATED PART OF MANAGEMENT PROCESSES

Changes in our environment or circumstances impacting our operations or business can have a negative impact – pose a risk – on our reputation, results and value. Managing risks regularly and systematically is key to our value creation and value protection over time.

We do this by anticipating and mitigating risks – to the extent possible and reasonable – to limit the likelihood of events occurring and limit undesirable impacts on Ascelia Pharma.

As risks are constantly changing and cannot be eliminated, risk and scenario assessments are part of our recurrent strategy and business planning processes. Management and the Board of Directors review the risk profile of Ascelia Pharma regularly.

Our risk review consists of identifying key risks within a timeframe of 2 years. The likelihood of each key risk is assessed along with its potential impact on the results or long-term value of Ascelia Pharma e.g., expressed as delays, additional costs or impact on the value of an asset. Operational measures – mitigations - that can reduce the likelihood of the risk occurring or the impact on Ascelia Pharma are identified and implemented.

ASCELIA PHARMA GROUPS KEY RISKS INTO FOUR CATEGORIES

- RESEARCH & DEVELOPMENT
- OPERATIONS & COMPLIANCE
- BUSINESS ENVIRONMENT & COMMERCIALIZATION
- FINANCE & MACRO ENVIRONMENT

RESEARCH AND DEVELOPMENT RISKS

Our vision is to be a leader in identifying, developing and commercializing novel drugs that address unmet needs of people with rare cancer conditions. With two products in clinical development, progressing R&D projects is critical for the value creation of Ascelia Pharma. Findings in clinical studies or regulatory processes can lead to both significant delays and to failed feasibility to progress product development

KEY RISKS

- Substantial delay or cost increase of key development projects
- Failure to reach clinical trial endpoints or regulatory approval

MITIGATING ACTIONS

- Product profiles are selected based on unique product profile and above industry likelihood of success
- Clinical studies are designed and executed based on established methodologies as well
 as input from experts and regulatory authorities
- Outsourcing is a key capability securing optimal vendor management, governance and skills for development projects and operations

OPERATIONAL & COMPLIANCE RISKS

The stability and success of operations is dependent on Ascelia Pharma and 3rd parties conducting services and business according to agreed terms as well current legal, regulatory, quality and data integrity standards. Financial instability, disruption or breaches in operations or IT security of 3rd parties or Ascelia Pharma can lead to significant costs, delays and impact our reputation.

As a small team in a knowledge-based industry, our human resources are key to business results. A failure to attract and retain engaged and qualified personnel can lead to loss of knowledge, capabilities and performance, which would impact quality, progress and outcomes of deliverables.

KEY RISKS

- Major disruption of operations
- Inability to attract and retain engaged key personnel

MITIGATING ACTIONS

- A culture with focus on quality and complaice and procedures for handling critical events is established and maintained
- Qualification, selection, management and oversight of and collaboration with critical vendors is continuously established and regularly evaluated
- IT infrastructure, security and related processes are in place and continuously monitored and developed
- Team engagement is fostered by strong culture and market based remuneration



BUSINESS ENVIRONMENT & COMMERCIALIZATION RISKS

Changes in the political, economic or healthcare environment can impact the commercial opportunities and value of the assets of Ascelia Pharma. These changes can include new recommendations from payers or medical bodies for management of a target patient population, or new competitor drugs addressing the same target population or unmet need.

KEY RISKS

- Reduced payer willingness to support targeted price or access
- Unfavorable significant changes in regulatory or medical guidelines
- New competitor entry
- Success of partnering limited by terms or outcomes

MITIGATING ACTIONS

- External insights (from experts, external research and market monitoring) are incorporated into clinical, regulatory and commercial strategy development and scenario planning
- Portfolio strategy is established with focus on assets with the potential to address clear unmet needs for a well-defined patient population and monitor market developments
- Partnering and out-licensing opportunities are continuously evaluated, and strategic options maintained

FINANCE & MACRO ENVIRONMENT RISKS

Ascelia Pharma is a pre-revenue emerging pharma and therefore dependent on securing financing from external sources to fund development programs and operations. Financing options and cost of capital are impacted by dynamics in our macroeconomic environment. Other changes in our macro environment, including currency fluctuations, can impact our ability to execute business plans, our cost of operations or the value of our assets.

KEY RISKS

- Lack of adequate financing for continuing growth
- Significant currency depreciation impacting financial situation
- Substantial business disruption from macro events

MITIGATING ACTIONS

- Long and short term plans for pursuing a variety of financing and strategy options are established
- Diligent business planning and budget management is in place to manage investment according to value creation
- Currency exposure is managed according to finance policy
- Macroenvironment risks are considered in exposure to e.g. geographical dependencies on vendors and other 3rd parties
- Procedures for handling of critical events are in place



OTHER INFORMATION

Employees

The number of full-time employees as of 31 December 2023 amounted to 13 (24) for both the Group and the Parent company (average 23 employees in 2023 and 22 in 2022). In addition to the employees, Ascelia Pharma utilizes consultants and experts for clinical studies regulatory affairs, manufacturing, intellectual property rights as well as support functions.

Significant events after the end of the financial year

Refer to note 28 in this Annual Report for significant events after the reporting period.

PARENT COMPANY

Ascelia Pharma AB (publ) fully owns all the companies in the Group. The equity/assets ratio on the closing date was 91 percent (85 percent). Equity amounted to SEK 112M (SEK 215M). Liquid assets amounted to SEK 8M (SEK 138M). The company had 13 employees on the closing date.

Total number of shares

The total number of outstanding common shares as of 31 December 2023 was 33,757,746 and number of C-shares was 1,113,431 as of 31 December 2023. All shares in Ascelia Pharma are fully paid and have a quota value of SEK 1. There are no restrictions on the right to freely transfer the company's shares.

Sustainability

Ascelia Pharma works to evolve as a sustainable company and has developed a Corporate Social Responsibility policy. The company has, however, not yet reached a state with revenue generation and consequently the company's products have a very limited impact on the environment. The environmental impact stems from purchasing of products and services, energy consumption and travel. Ascelia Pharma has the ambition to contribute to a sustainable development and improve its environmental impact as far as it is economically viable. Our employees are the cornerstone of our success. Highly qualified, committed and motivated employees are a prerequisite for achieving Ascelia Pharma's business goals. We have individual development plans for each employee that both contribute to the employees' development and motivation and ensure that their goals coincide with the company's business goals. We have established policies and procedures for systematic management of the work environment. Our employees act with high integrity, which is also regulated in our Code of Conduct. Given the current size of the company, no sustainability report for 2023 has been established.

Board activities

The Board has adopted a set of working procedures, instructions and a number of policies that define the allocation of responsibilities between the Board, the President and CEO, committees appointed by the Board and Group management. The Board has ultimate responsibility for the Group's operations and organization and ensures that the duties of the President and CEO as well as financial operations are carried out in compliance with established principles. The Board held 11 minuted meetings during 2023.

From its membership, the Board has appointed an audit committee, a remuneration committee and a commercialization committee. During the year, the audit committee held six meetings, the remuneration committee held five meetings and commercialization committee held three meetings.

Authorization to the board of directors regarding new issues of securities and repurchases

For authorizations granted by the Annual General Meeting to the Board of Directors, reference is made to p.44 of the Corporate Governance Report.

Guidelines for remuneration

The guidelines for remuneration to senior management is described in the Corporate Governance section and in note 7 in this Annual Report.

Proposed appropriation of the company's result:

The following amounts (SEK) in the Parent Company are at the disposal of the AGM: Board of Directors proposes that SEK 77.605.603 is carried forward.

	SEK
Share premium reserve	678,747,458
Retained earnings	-495,578,432
Net income (loss) for the period	-105,563,423
Summa	77.605.603

Dividend policy

Up to now, Ascelia Pharma has not paid any dividends and Ascelia Pharma's intention is to continue to focus on further development and expansion of the company's project portfolio. In accordance with the dividend policy adopted by the Board of Directors, available financial resources and any reported results shall therefore be reinvested in the business to finance the company's long-term strategy. Hence, the Board of Directors' intention is not to propose a dividend to shareholders before the company is able to generate a long-term sustainable profitability and a long-term sustainable positive cash flow. Any future dividends and the size thereof will be determined based on the company's long-term growth, earnings trend and capital requirements, taking into account, at all times applicable, objectives and strategies. Dividends shall, in so far as dividends are proposed, be well-balanced with respect to the company's objectives, scope and risk.

CORPORATE GOVERNANCE REPORT

Corporate Governance in Ascelia Pharma

Ascelia Pharma is a Swedish public limited liability company with its registered office in Malmö, Sweden. The company's corporate governance is based on Swedish law and internal rules and procedures. Ascelia Pharma also follows Nasdaq Stockholm's Rule Book for Issuers and apply the Swedish Corporate Governance Code (the "Code"). The Code applies to all Swedish companies with shares listed on a regulated market in Sweden. The Code is based on the so-called "comply or explain" principle. This means that a company that applies the Code may choose to deviate from certain rules of the Code, but must then describe its alternative solution and explain the reason for the deviation in its annual corporate governance report. This corporate governance report has been drawn up in accordance with the rules in the Annual Accounts Act and in the Code.

Annual General Meeting

According to the Swedish Companies Act (2005:551), the Annual General Meeting is the company's highest decision-making body. At the Annual General Meeting, the shareholders exercise their voting rights in key issues, such as changes to the articles of association, the election of the board of directors and auditors, adoption of the income statement and balance sheet, discharge from liability of the board of directors and the CEO, the appropriation of profit or loss and the principles for the appointment of the nomination committee. The Annual General Meeting (AGM) must be held within six months from the end of the financial year.

In addition to the annual general meeting, extraordinary general meetings may be convened. According to the articles of association, notices convening the general meetings are to be published in the Swedish National Gazette (Sw. Post- och Inrikes Tidningar) and by making the notice available on the company's website. Information regarding the notice shall at the same time be advertised in Svenska Dagbladet. General meetings in Ascelia Pharma are held in Malmö.

Right to attend AGMs

To attend and vote at the Annual General Meeting, either in person or through a proxy, shareholders must be registered in the share register kept by Euroclear Sweden AB five business days prior to the meeting and also register their participation to the company no later than on the date specified in the notice convening the meeting. This date cannot be a Sunday, other public holiday, Saturday, Midsummer Eve, Christmas Eve or New Year's Eve and not fall earlier than the fifth business day prior to the meeting. Shareholders who wish to have a specified matter brought before the general meeting must submit a written request to the company's board of directors. Such request must normally have been received by the board of directors no later than seven weeks before the Annual General Meeting.

Annual General Meeting 2023

At the Annual General Meeting held on 4 May 2023, Peter Benson was re-elected as Chairman of the Board and Niels Mengel, Helena Wennerström, Lauren Barnes and Hans Maier were re-elected as board members. Furthermore, Öhrlings PricewaterhouseCoopers AB was re-elected as auditor.

The Annual General Meeting resolved on fees to the board of directors and guidelines for remuneration to the CEO and other senior executives. The Annual General Meeting also resolved on an authorization for the board of directors to issue shares, on a share-based incentive program for employees as well as on an authorization for the board of directors on transfers of own ordinary shares.

Annual General Meeting 2024

The Annual General Meeting (AGM) of Ascelia Pharma AB (publ) will be held on 6 May 2024.

Shareholders

On 31 December 2023, the five largest shareholders controlled around 37 percent of the capital and 38 percent of the votes. The largest shareholder controlling more than 10 percent of the capital and votes were Sunstone Life Science Ventures Fund II K/S (13.7 percent of capital 14.1 percent of votes). On 31 December 2023, the number of common shares was 33,757,746 and the number C-shares, that has one-tenth of a vote per share, amounted to 1,113,431. Each common share entitles the holder to one vote and there are no limitations as to the number of votes each shareholder can cast at a general meeting.

Nomination Committee

The duties of the Nomination Committee include the preparation and drafting of proposals regarding the election of members of the board of directors, the chairman of the board of directors, the chairman of the general meeting and auditors. The Nomination Committee shall also propose fees for board members and the auditor. The composition of the Nomination Committee is publicly announced at least six months ahead of the AGM.

According to the instructions and rules of procedure for the Nomination Committee, the Nomination Committee shall consist of four members representing the three largest shareholders per the end of September, together with the chairman of the board of directors. The three largest shareholders are considered to be the three largest shareholders as registered with Euroclear Sweden AB.

In accordance with the adopted instructions, the Nomination Committee in front of the 2024 Annual General Meeting is comprised of the following persons:

- Jørgen Thorball, chairman of the Nomination Committee, appointed by Sunstone Life Science Ventures Fund II K/S;
- Håkan Nelson, appointed by Niels Mengel; (through own holdings and holdings via Kibgeon ApS)
- Lars Vedin, appointed by Spogárd Holding A/S; and
- Peter Benson, chairman of the board of directors.

The Board of Directors

After the general meeting, the board of directors is the highest decision-making body. According to the Swedish Companies Act, the board of directors is responsible for the organization and management of the company's affairs, which means that the board of directors is responsible for, among other things, establishing targets and strategies, securing procedures and systems for monitoring of set targets, continuously assessing the company's financial position and evaluating

the operational management. Furthermore, the board of directors is responsible for ensuring that proper information is given to the company's shareholders, that the company complies with laws and regulations and that the company develops and implements internal policies and ethical guidelines. Moreover, the board of directors is responsible for ensuring that annual reports and interim reports are prepared in a timely matter. The board of directors also appoints the company's CEO.

The members of the board of directors are elected annually at the annual general meeting for the period until the end of the next annual general meeting. According to the Ascelia Pharma's articles of association, the board of directors shall consist of no less than three and no more than eight board members without any deputy board members. The articles of association do not include any separate provisions regarding appointment or dismissal of board members. Currently, the board of directors consists of five ordinary board members elected by the general meeting, who are presented in the section Board of directors on pages 46-47 in this Annual Report.

According to the Code, the chairman of the board of directors is to be elected by the general meeting. The role of the chairman is to lead the board of directors' work and to ensure that the work is carried out efficiently, and that the board of directors fulfils its obligations.

Board's procedures

The board of directors adheres to written rules of procedure which are revised annually and adopted at the constituent board meeting. The rules of procedure regulate, among other things, the practice of the board of directors, tasks, decision-making within the company, the board of directors' meeting agenda, the chairman's duties and allocation of responsibilities between the board of directors and the CEO. Instruction for financial reporting and instructions for the CEO are also adopted in connection with the constituent board meeting. The board of directors' work is also carried out based on an annual briefing plan which fulfils the board of directors' need for information. The chairman and the CEO maintain, alongside the board meetings, an ongoing dialogue on the management of the company.

The board of directors meets according to a pre-determined annual schedule and in addition to the constituent board meeting, at least six ordinary board meetings shall be held between each annual general meeting. In addition to these meetings, extra meetings can be arranged for processing matters which cannot be referred to any of the ordinary meetings.

Board of Directors' work and meetings in 2023

The board of director's had 16 meetings in 2023. In addition to decisions concerning external financial reporting, budget and financial forecasts, the board's work during 2023 have primarily comprised matters related to the Phase 3 study for Orviglance, and financing strategies. The board has evaluated its work to improve the work procedures and enhance efficiency. Conclusions of the work are presented to the nomination committee.

Reporting period 1 January 2023 - 31 December 2023

		Independent in	relation to		Remuneration, TSEK				Attendance (attendance in relation to total meetings)			
Board member Funktion	The company and its management	Major shareholders	Board fees	Audit Committee	Remuneration Co Committee	ommercialization Committee	Total	Board of Directors	Audit Committee	Remuneration Committee	Commercialization Committee	
Peter Benson	Chariman	Yes	Yes	525	-	25	21	571	16/16	-	5/5	2/3
Lauren Barnes	Board member	Yes	Yes	273	_	-	83	356	16/16	_	_	3/3
Niels Mengel ¹⁾	Board member	Yes	Yes	263	25	32	-	320	16/16	6/6	3/3	_
Hans Maier	Board member	Yes	Yes	263	_	-	21	283	15/16	_	_	3/3
Helena Wennerström	Board member	Yes	Yes	263	100	-	-	363	15/16	6/6	_	_
René Spogárd ²⁾	Board member	Yes	Yes	53	-	10	-	63	3/3	_	1/1	-
Total				1,638	125	67	125	1,955				

¹⁾ Niels Mengel was elected chairman of the Remuneration Committee 4 May 2023.

Board committees

The board of directors has set up three committees: the Audit Committee, the Remuneration Committee and the Commercialization Committee. The board of directors has adopted rules of procedure for all committees.

Audit Committee

The Audit Committee is comprised of Helena Wennerström (chairman) and Niels Mengel. The Audit Committee's role is mainly to monitor the company's financial position, to monitor the effectiveness of the company's internal control and risk management, to be informed about the audit of the annual report and consolidated financial statements, and to review and monitor the auditor's impartiality and independence. The Audit Committee shall also assist the Nomination Committee in proposals for decisions on the election and remuneration of the auditor. The Audit Committee had six meetings in 2023.

Remuneration Committee

The Remuneration Committee is comprised of Niels Mengel (chairman) and Peter Benson. The Remuneration Committee's role is primarily to prepare matters regarding remuneration and other terms of employment for the CEO and other senior executives. The Remuneration Committee shall also monitor and evaluate ongoing and completed programs for variable remuneration to the company's management and to monitor and evaluate the implementation of the guidelines for remuneration to senior executives which the annual general meeting has adopted. The Remuneration Committee had five meetings in 2023.

Commercialization Committee

The Commercialization Committee is comprised of Lauren Barnes (chairman), Peter Benson and Hans Maier. The Commercialization Committee's role is primarily to prepare resolutions to be adopted by the Board pertaining to matters regarding overall commercialization plans and key commercialization decisions of products within Ascelia Pharma. The committee also oversees launch readiness and oversee that commercialization capabilities are available timely and adequately according to agreed plans. The Commercialization Committee had three meetings in 2023.

The CEO and other senior executives

The role of the CEO is subordinate to the board of directors and the CEO's main task is to carry out the company's ongoing management and the daily activities of the company. The rules of procedure of the board of directors and the instructions for the CEO stipulate which matters the board of directors shall resolve upon, and which matters that fall within the CEO's area of responsibility. Furthermore, the CEO is responsible for preparing reports and necessary information for decision-making prior to board meetings and presents the material at board meetings.

Ascelia Pharma has a management team consisting of six people which in addition to the CEO is comprised of the Deputy CEO (Finance, Investor relations and Commercial), Chief Scientific Officer, VP Product Development & Supply and IT, VP Regulatory Affairs & QA and VP Clinical Development. The CEO and the senior executives are presented in the section Management on pages 48-49 in this Annual Report.

²⁾ René Spogárd passed away in March 2023.

Remuneration

Remuneration to the Board

Fees to board members elected by the general meeting are resolved by the annual general meeting. At the annual general meeting held on 4 May 2023, it was resolved in accordance with the proposal from the Nomination Committee that board remuneration for the period until the annual general meeting in May 2024 shall be paid with SEK 525,000 to the chairman of the board and with SEK 262,500 to each of the other board members who are not employed by the company. The meeting further resolved in accordance with the proposal from the Nomination Committee that remuneration for committee work shall be paid with SEK 100,000 to the chairman of the Audit Committee, 100,000 to the chairman of the Commercialization Committee and 50,000 to the chairman of the Remuneration Committee. To each of the other members of the Audit Committee, the Commercialization Committee and the Remuneration Committee, it was resolved that remuneration of SEK 25,000 would be paid. It was furthermore resolved that, in addition to the above, board members residing outside of Europe shall be paid additional board remuneration with SEK 10.000 per physical board meeting attended.

Guidelines for remuneration to senior executives

Scope and applicability of the guidelines

These guidelines comprise the persons who are part of the group management, currently the CEO, CSO, Deputy CEO, VP Product Development & Supply and IT, VP Regulatory Affairs & QA and VP Clinical Development. The guidelines also encompass any remuneration to members of the board of directors, in addition to board remuneration. These guidelines are applicable to remuneration agreed, and amendments to remuneration already agreed, after adoption of the guidelines by the annual general meeting 2022. These guidelines do not apply to any remuneration resolved by the Annual General Meeting, such as e.g. board remuneration and share-based incentive programs.

The guidelines' promotion of the company's business strategy, long-term interests and sustainability

A successful implementation of Ascelia Pharma's business strategy and safeguarding of Ascelia Pharma's long-term interests, including its sustainability, require that the company is able to recruit and retain highly competent senior executives with a capacity to achieve set goals. In order to achieve this, Ascelia Pharma must offer a competitive total remuneration on market terms, which these guidelines enable.

Long-term share-based incentive programs have been implemented in Ascelia Pharma. For further information about these programs, see note 7 in this Annual Report. The share-based incentive programs have been approved by the general meeting and are therefore not covered by these guidelines.

Types of remuneration, etc.

The remuneration shall be on market terms and be competitive and may consist of the following components: fixed salary, variable cash remuneration, pension benefits and other benefits. For the individual senior executive, the level of remuneration shall be based on factors such as competence, area of responsibility and performance. Additionally, the general meeting may - irrespective of these guidelines – resolve on, e.g., share and share price-related remuneration.

For employments governed by rules other than Swedish, pension benefits and other benefits may be duly adjusted for compliance with mandatory rules or established local practice, considering, to the extent possible, the overall purpose of these guidelines.

Fixed salary

The CEO and other senior executives shall be offered a fixed annual cash salary. The fixed salary shall as a starting point be determined per calendar year with salary revision on an annual basis.

Variable cash remuneration

In addition to fixed salary, the CEO and other senior executives may, according to separate agreements, receive variable cash remuneration. Variable cash remuneration covered by these guidelines is intended to promote Ascelia Pharma's business strategy and long-term interests, including its sustainability. The satisfaction of criteria for awarding variable cash remuneration shall be measured over a period of one or several years. Variable cash remuneration may, for the CEO, amount to a maximum of 40 percent of the fixed annual salary, and for other senior executives, and a maximum of 20 percent of the fixed annual salary. Variable cash remuneration shall not qualify for pension benefits, save as required by mandatory collective bargaining agreements.

The variable cash remuneration shall be linked to one or several predetermined and measurable criteria, which can be financial, such as revenue targets, operating result targets and budget adherence, or non-financial, such as clinical study milestones and manufacturing milestones. By linking the goals in a clear and measurable way to the remuneration of the senior executives to Ascelia Pharma's financial and operational development, they contribute to the implementation of the company's business strategy, long-term interests and sustainability.

To which extent the criteria for awarding variable cash remuneration has been satisfied shall be evaluated and determined when the measurement period has ended. The Remuneration Committee is responsible for the evaluation. For financial objectives, the evaluation shall be based on the latest financial information made public by the company.

The board of directors shall have the possibility to, in whole or in part, reclaim variable cash remuneration paid on incorrect grounds.

Additional variable cash remuneration may be awarded in extraordinary circumstances, provided that such extraordinary arrangements are only made on an individual basis, either for the purpose of recruiting or retaining senior executives, or as remuneration for extraordinary performance beyond the individual's ordinary tasks. Such remuneration may not exceed an amount corresponding to 30 percent of the fixed annual salary and may not be paid more than once each year per individual. Any resolution on such remuneration shall be made by the board of directors based on a proposal from the Remuneration Committee.

Pension benefits

Pension benefits, including health insurance, shall be defined contribution, insofar as the senior executive is not covered by defined benefit pension under mandatory collective bar-gaining agreements. Pension premiums for defined contribution pensions may amount to a maximum of 30 percent of the fixed annual salary.

Other benefits

Other benefits may include life insurance, medical insurance and a company car. Premiums and other costs relating to such benefits may amount to a total of not more than 20 percent of the fixed annual salary

Termination of employment and severance payment

Senior executives shall be employed until further notice or for a specified period of time. Upon termination of an employment by Ascelia Pharma, the notice period may not exceed 12 months. Fixed salary and other remuneration during the notice period and severance pay may not together exceed an amount corresponding to the fixed annual salary for 18 months. Upon termination by the senior executive, the notice period may not exceed six months, without any right to severance pay.

In addition to fixed salary during the period of notice and severance pay, additional remuneration may be paid for non-compete undertakings. Such remuneration shall compensate for loss of income and shall only be paid in so far as the previously employed senior executive is not entitled to severance pay for the period for which the non-compete undertaking applies. The remuneration shall be based on the fixed annual salary at the time of termination of employment and amount to not more than 60 percent of the fixed annual salary at the time of termination of employment, save as otherwise provided by mandatory collective bargaining agreements, and shall be paid during the time as the non-compete under-taking applies, however not for more than 12 months following termination of employment.

Salary and employment conditions for employees

In the preparation of the board of directors' proposal for these remuneration guidelines, salary and employment conditions for employees of Ascelia Pharma have been taken into consideration by including information on the employees' total income, the components of the remuneration and

increase and growth rate over time, in the Remuneration Committee's and the board of directors' basis of decision when evaluating whether the guidelines and the limitations set out herein are reasonable.

Consultancy fees to the members of the board of directors

To the extent a member of the board of directors renders services for the company, in addition to his or her assignment as a member of the board of directors, an additional consultancy fee on market terms may be paid to the member of the board of directors, or to a company controlled by such member of the board of directors, provided that such services contribute to the implementation of Ascelia Pharma's business strategy and the safeguarding of Ascelia Pharma's long-term interests, including its sustainability.

Preparation and decision-making progress

The board of directors has established a Remuneration Committee. The Remuneration Committee's duties include i.a. preparing the board of directors' resolution to propose guidelines for remuneration to senior executives. The board of directors shall prepare a proposal for new guidelines at least every fourth year and submit it to the general meeting. The guidelines shall be in force until new guidelines have been adopted by the general meeting. The Remuneration Committee shall also monitor and evaluate programs for variable remuneration for the senior executives as well as the current remuneration structures and compensation levels in the company. The members of the Remuneration Committee are independent in relation to the company and its senior management. The CEO and other members of the senior management do not participate in the board of directors' processing of and resolutions regarding remuneration-related matters in so far as they are affected by such matters.

Deviation from these guidelines

The board of directors may temporarily resolve to deviate from these guidelines, in whole or in part, if in a specific case there is special cause for the deviation and a deviation is necessary to serve the company's long-term interests, including its sustainability, or to ensure the company's financial viability. As set out above, the Remuneration Committee's tasks include preparing the board of directors' resolutions in remuneration-related matters, which include any resolutions to deviate from these guidelines.

Information regarding resolved remunerations that have not yet fallen due

Apart from the commitments to pay ongoing remuneration such as salary, pension and other benefits, there are no previously resolved remuneration to any senior executives that have not yet fallen due. For further information on remuneration to senior executives including share-based incentive programs, please see note 7 in this annual report.

Authorization to the board of directors regarding new issues of securities and repurchases of shares

At the Annual General Meeting held on 4 May 2023, it was resolved to authorize the board of directors to, at one or several occasions, during the time up until the next Annual General Meeting, with or without deviation from the shareholders' preferential rights, and with or without provisions regarding payment in kind or through set-off or other provisions, resolve to issue new ordinary shares, convertibles and/or warrants. The reason for that deviation from the shareholders' preferential rights shall be permitted is to enable Ascelia Pharma to raise working capital, to execute acquisitions of companies or operating assets as well as to enable new share issues to industrial partners within the framework of partnerships and alliances. The total number of ordinary shares that may be issued pursuant to the authorization (alternatively be issued through conversion of convertibles and/or exercise of warrants) shall be limited to a number that leads to a maximum dilution of 20 per cent (calculated after full utilization of the now proposed authorizations) of the total number of ordinary shares outstanding in the company at the time of the first issue resolution pursuant to the authorization. To the extent an issue is made with deviation from the shareholders' preferential rights, the issue should be made on market terms.

At the Annual General Meeting, it was furthermore, as part of the resolution to implement the incentive program LTI 2023, resolved to authorize the board of directors, for the period up until the next Annual General Meeting, on one or several occasions, to issue a maximum of 1,440,011 series C shares. The new shares may, with deviation from the shareholders' preferential rights, only be subscribed for by a bank or a securities company at a subscription price which corresponds to the quota value of the shares. The purpose of the authorization and the reason for the deviation from the shareholders' preferential rights in connection with an issue of shares is to secure delivery of shares in LTI 2023 and, in terms of liquidity, to hedge payments of future social security contributions related to LTI 2023. As part of the resolution to implement LTI 2023, the Annual General Meeting also resolved to authorize the board of directors, for the period up until the next annual general meeting, on one or several occasions, to repurchase its own series C shares. Repurchase may only be effected through a public offer directed to all holders of series C shares and shall comprise all outstanding series C shares. Repurchase may also be made of so-called interim shares, by Euroclear Sweden AB designated as a Paid Subscribed Share (Sw. Betald Tecknad Aktie (BTA), regarding a series C share. Repurchase shall be made at a purchase price per share which corresponds to the quota value of the share.

Internal Control

Overview

The overall purpose of the internal control is to ensure that the Ascelia Pharma's strategies and objectives can be implemented within the business and to ensure that the financial reporting has been prepared in accordance with applicable laws, accounting standards and other requirements imposed on listed companies. The board of directors' responsibility for the internal control is gov-

erned by the Swedish Companies Act, the Swedish Annual Reports' Act and the Code.

In the rules of procedure for the board of directors, the instructions for the CEO and the instructions for financial reporting, all of which have been adopted by the board of directors, the allocation of the roles and responsibilities have been stated to contribute to an effective management of the company's risks.

The board of directors has also established an audit committee whose tasks mainly include to monitor the effectiveness of the company's internal control, internal audit and risk management, to be informed about the audit of the annual report and consolidated financial statements, and to review and monitor the auditor's impartiality and independence. In addition to the abovementioned controls, the Ascelia Pharma has standard operating procedures that govern the control and quality of its drug development (including requirement to its partners participating in drug development).

With regards to risk assessments, these are carried out in connection with strategic planning and forecasting work and specific risk sessions are held to identify and quantify as well as evaluate and decide how the identified risks can be managed and, if possible, be eliminated. The presentation of the identified risks shall, as a minimum, be submitted to the board of directors once per year. Within the board of directors, the Audit Committee is responsible for continuously assessing the company's risks.

Control environment

The board of directors bears the overall responsibility for internal control over financial reporting. To create and maintain a functioning control environment, the board of directors has adopted a number of policies governing financial reporting. These mainly comprise the rules of procedure for the board of directors, the instructions for the CEO and the instructions for financial reporting. The board of directors has also adopted a special set of signatory rules and a financial policy. Ascelia Pharma also has a manual containing principles, guidelines and process specifications for accounting and financial reporting.

The audit committee within the board of directors ensures that the approved principles for financial reporting and internal control are complied with and that regular contact with the company's auditor is maintained. The responsibility for maintaining an effective control environment and for the day-to-day work on internal control over financial reporting rests with the CEO with assistance from the CFO. The CEO and CFO reports to the board of directors on a regular basis in accordance with the instruction to the CEO and the terms of reference for financial reporting. The board of directors also receives reports from the company's auditor. Based on Ascelia Pharma's current size and operations, the board of directors has decided not to set up a separate internal audit function.

Risk assessment

Ascelia Pharma's management has regular discussions to identify and evaluate the risks arising in the company's operations and to assess how these risks can be managed. Once a year, these risks are presented to the board of directors in a risk session accompanied by a risk assessment memo, which include a heat map quantifying the impact and likelihood of identified risks. The risk

assessment work also includes identification of risks that may impact the basic requirements for the financial reporting of the company. The risk assessment results in a number of control targets supporting the basic requirements for financial reporting. These control targets aim to ensure that Ascelia Pharma meets its objectives for financial reporting. The financial reporting shall be correct and complete, and meet all applicable laws, rules and recommendations, provide a fair description of the company's business and support a rational and informed valuation of the business. In addition to these three objectives, internal financial reporting shall support proper business decision-making at all levels.

Control activities

Control activities limit the identified risks and ensure correct and reliable financial reporting. The CFO plays a key role in analysing and following up the Group's financial reporting and results. There are functions for the analysis and follow-up of the financial reporting of the Group and subsidiaries. Control activities also comprise a review and follow-up of Ascelia Pharma's governing documents relating to risk management and analysing complex transactions or valuation of assets or liabilities encompassing a significant element of judgement. The board of directors is responsible for internal control and monitoring of the company's management. This is done primarily by examining the company's steering documents and identified risk factors.

Information and communication

Ascelia Pharma has information and communication channels intended to promote the accuracy of financial reporting and to facilitate reporting and feedback from operations to the board of directors and the management, for example by making corporate governance documents such as internal policies, guidelines and procedures regarding the financial reporting available and known for employees. The board of directors has also adopted an information policy that governs Ascelia Pharma's provision of information.

Monitoring

The compliance and effectiveness of internal controls are monitored regularly. The CEO ensures that the board of directors receives continuous reports on the development of Ascelia Pharma's activities, including the development of Ascelia Pharma's results and financial position, and information about important events, such as operational events of the drug development and major agreements and contracts. The CEO also reports on these issues at each board meeting. The audit committee supports the board of directors by preparing activities that assure the quality of the company's financial reporting. This is partly achieved by the audit committee checking the financial information and the Ascelia Pharma's financial controls. The Board considers that the internal controls are effective in all material respects and, on back of this, has deemed that there is no need to establish a special internal audit function.

External auditor

Ascelia Pharma's auditor is appointed by the annual general meeting for the period until the end of the next annual general meeting. The auditor examines the annual report and accounts as well as the management performed by the board of directors and the CEO. Following each financial year, the auditor shall submit an audit report to the annual general meeting. The company's auditor reports its observations from the audit and its assessment of the company's internal control to the board of directors.

At the Annual General Meeting held on 4 May 2023, Öhrlings PricewaterhouseCoopers AB (PwC) was re-elected as the company's auditor with Carl Fogelberg being the certified public accountant in charge of the audit. PwC audits Ascelia Pharma AB (publ) and all subsidiaries as applicable. At the annual general meeting, it was also resolved that the fees to the auditor should be paid in accordance with normal charging standards and approved invoice. Further information about fees to the auditor can be found in note 8.

BOARD OF DIRECTORS



Peter Benson

Born 1955. Chairman of the board of directors since 2017. Member of Commercialization Committee and Remuneration Committee

Professional background

Peter Benson led the formation of Sunstone Life Science Ventures and served

as its Managing Partner from 2007-2019. In addition, Peter Benson has extensive experience from the Global Life Science industry as an investor, founder, board member and senior executive, including 10 listed companies. Previous positions include Head of Life Science Ventures at Vækstfonden (the Danish Growth Fund), President of Hospital Care and Senior Vice President at Pharmacia AB as well as Executive Vice President Marketing & Sales at Kabi Pharmacia Parenterals.

Education

Graduate in business administration from Lund University, Sweden. MA in Economics from the University of California, US, Diploma from IMD, Switzerland.

Other ongoing assignments

Chairman of Ascelia Pharma AB, Ascelia Incentive AB and Good Partners Media Group AB. Board member of Dextech Medical AB, Jollingham AB, Jollingham Group AB and PainDrainer AB. Deputy board member of Jelly Bean AB.

Holdings in Ascelia Pharma (7 March 2024)

70.255 shares in Ascelia Pharma.

Independence

Independent in relation to the company and its management and in relation to major shareholders.



Lauren Barnes

Born 1974. Member of the board of directors since 2020. Chairman of Commercialization Committee

Professional background

Lauren Barnes is Senior Vice President of Strategic Market Development and Access,

previously Senior Vice President of Market Access for Blueprint Medicines (listed on Nasdaq), a commercial stage Boston based precision medicine company. Lauren Barnes has extensive expertise and experience in pricing, market access, pre-commercialization and managed markets in particular for the US market. She has been involved in launch planning of more than 50 drugs, devices and diagnostics during her career. Prior to her current role Lauren was Vice President at Vertex Pharmaceuticals, Senior Vice President Avalere Health and has also held various roles at Amgen and the agency that runs the United States Medicare Program, the Centers for Medicare and Medicaid Services. She was previously Chair of the Cancer Support Community.

Education

MHS in Public Health from the Johns Hopkins School of Public Health and BA in Public Health from the Johns Hopkins University.

Other ongoing assignments

Board member of Ossium Health a pre-commercial, bio-engineering stemcell research company in the United States.

Holdings in Ascelia Pharma (7 March 2024)

Independent in relation to the Company and its management and in relation to major shareholders.



Niels Mengel

Born 1948. Member of the board of directors since 2000. Chairman of Remuneration Committee and member of Audit Committee

Professional background

Niels Mengel has extensive experience from the healthcare industry as an inves-

tor. Niels Mengel is Founding Partner and previous CEO and board member of Øresund-Healthcare Capital. He has also inter alia been Executive Vice President at ISS World Services A/S and Director at PA Consulting Group.

Education

MBA from London Business School, England. M.Sc. in Macro Economy and Finance from University of Copenhagen, Denmark.

Other ongoing assignments

Board member of Better Finance (The European Federation of Investors and Financial Services Users), Black Swan Strategy A/S and Upstream Invest A/S. Member of management (executive) in Kibegeon ApS.

Holdings in Ascelia Pharma (7 March 2024)

312,228 shares in Ascelia Pharma AB directly or through company. Niels Mengel has also, directly and indirectly, invested in Kibegeon ApS that holds 1,063,545 shares in Ascelia Pharma AB. Niels Mengel has a direct or indirect financial interest corresponding to 100 percent of the shares in Ascelia Pharma AB held by Kibegeon ApS.

Independence

Independent in relation to the company and its management and in relation to major shareholders.

BOARD OF DIRECTORS



Hans Maier

Born 1955. Member of the board of directors since 2017. Member of Commercialization Committee

Professional background

Hans Maier is Managing Partner and co-founder of BGM Associates GmbH, a specialized Healthcare and Life Science Strategy

and Transaction Advisory based in Berlin, Germany. In his career as a biopharma executive, Hans Maier has held executive positions within Schering AG and Bayer AG, inter alia as President of Diagnostic Imaging in Schering AG and Bayer AG, Managing Director of Schering's subsidiaries in Japan and Korea, Managing Director of Schering Dermatology, Head of Corporate Strategy and Business Development of Schering AG. He also served on the Executive Committee of Bayer-Schering Pharma AG.

Education

Ph.D. in Economics and Diploma in Political Science from Freie Universität Berlin, Germany and Executive Program, Stanford University Graduate School of Business.

Other ongoing assignments

Hans Maier is among other board assignments, the Chief Executive Officer of the German Heart Center Berlin Foundation, the Vice-Chairman of "Deutsches Herzzentrum der Charité" and a Supervisory Board Member of Charité Universitätsmedizin Berlin. He is also Chairman of the board of Trustees of the Fraunhofer MEVIS Institute for Digital Medicine, and Professor of International Strategic Management at Berlin School of Economics and Law.

Holdings in Ascelia Pharma (7 March 2024)

20.000 shares in Ascelia Pharma AB.

Independence

Independent in relation to the company and its management and in relation to major shareholders.



Helena Wennerström

Born 1965. Member of the board of directors since 2017. Chairman of Audit Committee

Professional background

Helena Wennerström is former Vice President, Corporate Finance at ViaCon Group. Previously she was also Executive

Vice President and Chief Financial Officer of Bulten AB (publ) listed on Nasdaq Stockholm. Earlier she was Senior Vice President and CFO at Finnveden Bulten AB and also had finance roles at Digitalfabriken AB and Topcon Sweden AB.

Education

M.Sc. in Business Administration and Economics from Örebro University.

Other ongoing assignments

Deputy board member in TVM Consulting i Göteborg AB.

Holdings in Ascelia Pharma (7 March 2024) 30,000 shares in Ascelia Pharma AB.

Independence

Independent in relation to the company and its management, and in relation to major shareholders.

MANAGEMENT



Magnus Corfitzen
Born 1975. Chief Executive Officer.
Joined in 2014.

Professional background

Magnus Corfitzen has extensive experience from investing, building and growing Life Science companies in various roles in-

cluding operational activities or investment responsibilities for public and private biotech and medtech companies. Magnus also has board experience from a number of Life Science companies. Magnus has previously inter alia been Investment Director at Sunstone Capital A/S and Investment Director at Vækstfonden (the Danish Growth Fund). Prior to entering the healthcare venture capital field he was a Portfolio Manager at Danske Capital with responsibility for investments into listed biotech and medtech companies and he started his career at McKinsey & Company.

Education

M.Sc. in Mathematical Economics from the University of Aarhus, Denmark, which included studies at Harvard University, US.

Other ongoing assignments

Board member of Ascelia Pharma Inc. and Ascelia Inventive AB. CEO of Oncoral Pharma ApS.

Holdings in Ascelia Pharma (7 March 2024) 370.645 shares in Ascelia Pharma AB.



Julie Waras Brogren
Born 1972. Deputy Chief Executive
Officer and responsible for the duties
of the Chief Financial Officer and Chief
Commercial Officer.
Joined in 2020.

Professional background

Julie Waras Brogren has more than 20 years experience from life science leadership and commercialization, including cross-functional drug launches and medical devices. Julie was previously President of BresoTEC, Canada and has held various leadership positions at Novo Nordisk in Denmark and Latin America, including as Senior Director of the Launch Office for the Victoza® GLP-a and degludec insulin launches. Julie also has board experience from life science companies. She started her career at Accenture. Julie joined Ascelia in 2020 as CCO and in 2022 she also became Deputy CEO. Since 2023, she is also responsible for the duties of CFO and Investor Relations.

Education

M.Sc. in International Business from Copenhagen Business School and Diplome ESC, EM Lyon France, including studies at Chinese University of Hong Kong.

Other ongoing assignments

Board member of Ascelia Pharma Inc.

Holdings in Ascelia Pharma (7 March 2024) 101,000 shares in Ascelia Pharma AB.



Andreas Norlin
Born 1970. Chief Scientific Officer .
Joined in 2020.

Professional background

Andreas Norlin has more than 25 years experience from research, preclinical- and clinical-stage drug development within e.g.,

oncology, inflammatory disease and diabetes. During the most recent years before joining Ascelia, Andreas had strategic executive roles in several biotech start-up companies in the Greater Copenhagen area. Before that he served as Project Vice President and held other development project leadership positions at Novo Nordisk, Denmark. Andreas started his career with various positions in preclinical R&D at Camurus AB, Sweden. Andreas joined Ascelia Pharma in 2020 as Project Director, Head of Preclinical. He is CSO and a member of the Management Team since 2022.

Education

M.Sc. in Biology and PhD in Animal Physiology from Lund University, Sweden. In addition, he has training within Drug Development Strategy and Medical Marketing from Copenhagen Business School.

Other ongoing assignments

Member of the Board of Directors for Apoglyx AB, Sweden and Desupervised ApS, Denmark. Founder of and Senior advisor at Xkout Bioscience AB.

Holdings in Ascelia Pharma (7 March 2024) 16.278 shares in Ascelia Pharma AB.

MANAGEMENT



Carin Linde
Born 1972.
VP Pharmaceutical Development
& Supply and IT.
Joined in 2019.

Professional background

Carin Linde has more than 25 years experience from pharmaceutical and life science in-

dustry from late-stage development and commercial manufacturing. Before joining Ascelia Pharma in 2019, Carin held a position as Director Analytical Development and Site Manager Centre of Excellence at BioGaia. Carin began her career at AstraZeneca and held several senior positions within R&D and Operations within analytical development, process technology and supply chain. Carin was Director of CMC up until 2022 when she got her current role and became a member of the Management Team.

Education

M.Sc. chemistry, Lund University, Sweden

Other ongoing assignments

Board member: Roslagsautomation AB

Holdings in Ascelia Pharma (7 March 2024) 53,843 shares in Ascelia Pharma AB.



Marie Källström Born 1966. VP of Regulatory Affairs & QA. Joined in 2020.

Professional background

Marie Källström has more than 25 years global experience from Regulatory Affairs

positions in late-stage pharmaceutical development in companies such as Pfizer, AstraZeneca and Pharmacia. The last position was Regulatory Specialist at Novo Nordisk with responsibility for coordinating the development of NDA/MAA documentation as well as planning and participation several Authority interactions within the development of pharmaceutical products for treatment of diabetes and obesity. Marie joined Ascelia Pharma as Director of Regulatory Affairs. She got her current role and became a member of the Management Team in 2022.

Education

M.Sc. in Biology at Lund University, Sweden

Other ongoing assignments

-

Holdings in Ascelia Pharma (7 March 2024) 8,500 shares in Ascelia Pharma AB.



Jennie Wilborgsson Born 1984. VP, Clinical Development. Joined in 2022.

Professional background

Jennie Wilborgsson has more than 15 years

experience within clinical drug development from both late stage pharmaceutical companies and the consultancy business. Before joining Ascelia Pharma in 2022, Jennie was heading up the global clinical project management department in KLIFO A/S and has prior to that held various leadership positions within clinical operations in Ferring Pharmaceuticals.

Education

B.Sc. Medical Science, Lund University, Sweden

Other ongoing assignments

-

Holdings in Ascelia Pharma (7 March 2024) 6,460 shares in Ascelia Pharma AB.

FINANCIAL INFORMATION

CONSOLIDATED INCOME STATEMENT	51
CONSOLIDATED STATEMENT OF COMPREHENSIVE INCOME	51
CONSOLIDATED BALANCE SHEET	52
CONSOLIDATED STATEMENTS OF CHANGES IN EQUITY	53
CONSOLIDATED CASH FLOW STATEMENT	54
PARENT COMPANY - INCOME STATEMENT	55
PARENT COMPANY - STATEMENT OF COMPREHENSIVE INCOME	55
PARENT COMPANY - BALANCE SHEET	56
PARENT COMPANY - STATEMENTS OF CHANGES IN EQUITY	57
PARENT COMPANY - CASH FLOW STATEMENT	58
NOTES	59
DECLARATION AND SIGNATURES	85
AUDITOR'S REPORT	86
GLOSSARY	90
ALTERNATIVE PERFORMANCE MEASURES	91

Consolidated Income Statement

SEK in thousands (unless otherwise stated)*	Note	2023	2022
Net sales		-	-
Gross profit/loss		-	-
Other operating income	10	1,587	827
Administrative costs	6	-19,774	-14,628
Research and development costs	6	-81,266	-118,113
Commercial preparation costs	6	-10,438	-14,929
Other operating costs	10	-1,023	-163
Operating result	7, 8, 9	-110,914	-147,007
Financial income	11	3,725	17,816
Financial costs	11	-2,418	-3,965
Net financial items		1,307	13,851
Loss before tax		-109,607	-133,155
Tax	12	319	1,933
Loss for the period		-109,288	-131,223
Attributable to:			
Owners of the Parent Company		-109,288	-131,223
Non-controlling interest		-	_
Earnings per share	13		
Before and after dilution (SEK)		-3.24	-3.77

Consolidated Statement of Comprehensive Income

SEK in thousands (unless otherwise stated)*	Note	2023	2022
Loss for the period		-109,288	-131,223
Other comprehensive income			
Currency translation of subsidiaries**	3, 23	-301***	718
Other comprehensive income for the period		-301***	718
Total comprehensive income for the period		-109,589	-130,504

^{*} Some figures are rounded, so amounts might not always appear to match when added up.

^{**} Will be classified to profit and loss when specific conditions are met

^{***}The exchange rate has been change compared to the full year report

Consolidated Balance Sheet

SEK in thousands*	Note	31 Dec 2023	31 Dec 2022
ASSETS			
Intangible assets	14	57,074	57,074
Tangible assets			
Equipment	15	89	163
Right-of-use assets	16	973	462
Total fixed assets		58,135	57,700
Current assets			
Advance payments to suppliers	19	3,433	5,359
Current receivables			
Income tax receivables	12	1,981	2,785
Other receivables	20, 22	480	1,745
Prepaid expenses and accrued income	21	1,188	1,426
Cash and bank balances	22, 26	21,855	149,555
Total current assets		28,937	160,869
Total assets		87,072	218,569
EQUITY	23		
Share capital		34,871	34,871
Other contributed capital		678,747	678,747
Reserve of exchange differences on translation**		671	972
Loss brought forward (incl. net profit/loss for the period)**		-639,962	-533,732
Equity attributable to Parent Company shareholders		74,328	180,859
Total equity		74,328	180,859
LIABILITIES			
Long-term liabilities			
Lease liabilities	16	176	193
Total long-term liabilities		176	193
Current liabilities			
Accounts payable	22	1,525	15,881
Tax payable	12	_	_
Other liabilities		1,640	1,688
Current lease liabilities	16	884	291
Accrued expenses and deferred income	24	8,519	19,657
Total current liabilities		12,568	37,518
Total liabilities		12,744	37,711
Total equity and liabilities		87,072	218,569

^{*} Some figures are rounded, so amounts might not always appear to match when added up.

^{**} The values have been corrected after the full year report.

Consolidated Statements of Changes in Equity

		a						
SEK in thousands*	Note	Share capital	Other contributed capital	Translation reserv	Retained earnings	lotal	Non-controlling interests	Total equity
Opening balance as of 1 Jan 2022		34,576	678,831	254	-405,827	307,834	-	307,834
Comprehensive income								
Profit/loss for the period		_	-	_	-131,223	-131,223	-	-131,223
Other comprehensive income								
Exchange differences	23	-	-	718	-	718	=	718
Total comprehensive income		-	-	718	-131,223	-130,504	-	-130,504
Transactions with shareholders								
New issue of C-shares	23	295	-	_	-	295	-	295
Repurchase of own shares C-shares	23	_	-	_	-295	-295	-	-295
New issue of common shares	23	-	-	-	-	_	-	-
Issuance expenses	23	_	-84	_	-	-84	-	-84
Redemption of warrants	23	-	-	-	-	-	-	-
Share-based remuneration to employees	7	_	-	_	3,612	3,612	=	3,612
Total transactions with shareholders		295	-84	-	3,317	3,529	_	3,529
Closing balance as of 31 Dec 2022		34,871	678,747	972	-533,732	180,859	-	180,859
Comprehensive income								
Profit/loss for the period		-	-	-	-109,288	-109,288	-	-109,288
Other comprehensive income								
Exchange differences		-	-	-301	-	-301	-	-301
Total comprehensive income		-	-	-301	-109,288	-109,589	-	-109,589
Transactions with shareholders								
New issue of C-shares	23	_	-	_	_	-	-	-
Common shares: Conversion from C-shares	23	-89	-	_	_	-89	-	-89
C-shares: Resolution of C-shares	23	89	-	_	_	89	_	89
Issuance expenses	23	-	_	-	-30	-30	_	-30
Redemption of warrants	23	-	_	-	_	-	_	_
Share-based remuneration to employees	7	-	-	-	3,088	3,088	-	3,088
Total transactions with shareholders		-	-	-	3,058	3,058	-	3,058
Closing balance as of 31 Dec 2023		34,871	678,747	671	-639,962	74,328	_	74,328

^{*} Some figures are rounded, so amounts might not always appear to match when added up.

Consolidated Cash Flow Statement

SEK in thousands*	Note	2023	2022
Operating activities			
Operating result		-110,914	-147,007
Expensed share based remuneration	7, 26	2,931	1,627
Adjustment for items not included in cash flow	9, 16, 26	664	1,091
Interest received		1,314	635
Interest paid		-121	-48
Income tax paid/received		1,172	3,772
Cash flow from operating activities before changes in working capital		-104,954	-139,930
Cash flow from changes in working capital			
Increase (-)/Decrease (+) of advance payments		1,926	850
Increase (-)/Decrease (+) of operating receivables		1,620	-1,362
Increase (+)/Decrease (-) of accounts payable		-14,351	9,722
Increase (+)/Decrease (-) of other liabilities		-11,033	5,456
Change in working capital		-21,838	14,667
Cash flow used in operating activities		-126,792	-125,263
Investing activities			
Investment in equipment		-	-
Divestment of right-of-use assets		47	-65
Cash flow from investing activities		47	-65
Financing activities			
New issue of C-shares	23	-	295
Repurchase of own shares C-shares	23	_	-295
Issuance proceeds	23	-	_
Issuance costs	23	-30	-84
Conversion from C-shares	23	-89	-
Resolution of C-shares	23	89	-
Amortisation of loan (leasing)		-906	-1,016
Cash flow from financing activities		-936	-1,100
Cash flow for the period		-127,682	-126,428
Cash flow for the period		-127,682	-126,428
Cash and cash equivalents at start of period	26	149,555	261,599
Exchange rate differences in cash and cash equivalents		-18	14,384
Cash and cash equivalents at end of period	26	21,855	149,555

^{*} Some figures are rounded, so amounts might not always appear to match when added up.

Parent Company - Income Statement

SEK in thousands*	Note	2023	2022
Net sales	5	351	1,142
Gross profit/loss		351	1,142
Other operating income	10	856	124
Administrative costs	6	-19,494	-14,441
Research and development costs	6	-80,244	-108,077
Commercial preparation costs	6	-10,448	-14,963
Other operating costs	10	-187	-131
Operating result	7, 8, 9	-109,167	-136,346
Net financial items			
Finance income	11	6,140	16,721
Finance costs	11	-1,576	-3,384
Result from other long-term receivables	11	-935	1,639
Net financial costs		3,628	14,976
Loss before tax		-105,538	-121,371
Group contribution		-25	_
Tax	12	+	_
Loss for the period		-105,563	-121,371

Parent Company - Statement of Comprehensive Income

SEK in thousands*	2023	2022
Loss for the period	-105,563	-121,371
Other comprehensive income	-	-
Other comprehensive income for the period	-	-
Total comprehensive income for the period	-105,563	-121,371

^{*} Some figures are rounded, so amounts might not always appear to match when added up.

Parent Company - Balance Sheet

SEK in thousand*	Note	31 Dec 2023	31 Dec 2022
ASSETS			
Tangible assets			
Equipment	15	89	163
Right-of-use assets	16	-	_
Financial assets			
Shares in group companies	2, 17	58,068	58,068
Long-term receivables from group companies	18	35,874	38,486
Total fixed assets		94,032	96,717
Current assets			
Advance payments to suppliers	19	3,433	5,359
Current receivables			
Receivables from group companies		15,114	8,395
Income tax receivables	12	1,668	756
Other receivables	20, 22	453	1,627
Prepaid expenses and accrued income	21	1,129	1,349
Cash and bank balances	22, 26	8,199	137,879
Total current assets		29,996	155,365
Total assets		124,027	252,082
EQUITY	23		
Restricted equity			
Share capital		34,871	34,871
Non-restricted equity			
Share premium reserve		678,747	678,747
Loss brought forward		-495,578	-377,266
Loss for the period		-105,563	-121,371
Total equity		112,477	214,982
LIABILITIES			
Long-term liabilities			
Leasing	16	+	-
Total long-term liabilities		-	-
Current liabilities			
Accounts payable	22	1,489	16,022
Other liabilities		1,640	1,688
Accrued expenses and deferred income	24	8,422	19,390
Total current liabilities		11,551	37,101
Total liabilities		11,551	37,101
Total equity and liabilities		124,027	252,082

^{*} Some figures are rounded, so amounts might not always appear to match when added up.

Parent Company - Statements of Changes in Equity

	Rest	ricted equity	Unrestricted	equity	
SEK in thousands*	Note	Share capital	Premium reserv	Retained earnings	Total equity
Opening balance as of 1 Jan 2022	· · · · · · · · · · · · · · · · · · ·	34,576	678,831	-380,583	332,824
Comprehensive income					
Profit/loss for the period		-	-	-121,371	-121,371
Total comprehensive income		-	-	-121,371	-121,371
Transactions with shareholders					
New issue of C-shares	23	295	_	-	295
Repurchase of own shares C-shares	23	-	=	-295	-295
New issue of common shares	23	-	=	=	=
Issuance expenses	23	=	-84	-	-84
Redemption of warrants	23	=	_	-	-
Share-based remuneration to employees	6	-	_	3,612	3,612
Total transactions with shareholders		295	-84	3,317	3,529
Closing balance as of 31 Dec 2022		34,871	678,747	-498,637	214,982
Comprehensive income					
Profit/loss for the period		-	_	-105,563	-105,563
Total comprehensive income		-	-	-105,563	-105,563
Transactions with shareholders					
New issue of C-shares	23	-	-	-	-
Common shares: Conversion from C-shares	23	-89	-	-	-89
C-shares: Resolution of C-shares	23	89	-	-	89
Issuance expenses	23	-	-	-30	-30
Redemption of warrants	23	-	-	-	-
Share-based remuneration to employees	6	-	_	3,088	3,088
Total transactions with shareholders		-	-	3,058	3,058
Closing balance as of 31 Dec 2023		34,871	678,747	-601,142	112,477

^{*} Some figures are rounded, so amounts might not always appear to match when added up.

Parent Company - Cash Flow Statement

SEK in thousands*	Note	2023	2022
Operating activities			
Operating result		-109,167	-136,346
Expensed share based remuneration	7, 26	2,931	1,627
Adjustment for items not included in cash flow	9, 16, 26	-492	-142
Interest received		1,152	608
Interest paid		-	-
Income tax paid/received		-911	-17
Cash flow from operating activities before changes in working capital		-106,487	-134,271
Cash flow from changes in working capital			
Increase (-)/Decrease (+) of advance payments		1,926	-35
Increase (-)/Decrease (+) of operating receivables		22	-2,561
Increase (+)/Decrease (-) of accounts payable		-14,534	10,322
Increase (+)/Decrease (-) of other liabilities		-10,846	5,479
Change in working capital		-23,432	13,204
Cash flow used in operating activities		-129,919	-121,067
Investing activities			
Investment in equipment		-	_
Group contributions		-25	_
Cash flow from investing activities		-25	_
Financing activities			
New issue of C-shares	23	-	295
Repurchase of own shares C-shares	23	-	-295
Issuance proceeds	23	-	-
Issuance costs	23	-30	-84
Loan to affiliated company	18	-	-11
Omvandling från C-aktier	23	-89	-
Upplösning av C-aktier	23	89	-
Amortisation of loan (leasing)		-	-
Cash flow from financing activities		-30	-94
Cash flow for the period		-129,974	-121,161
Cash flow for the period		-129,974	-121,161
Cash and cash equivalents at start of period	26	137,879	246,311
Exchange rate differences in cash and cash equivalents		294	12,729
Cash and cash equivalents at the end of the period	26	8,199	137,879

^{*} Some figures are rounded, so amounts might not always appear to match when added up.

NOTES

NOTE 1 GENERAL INFORMATION

Ascelia Pharma AB (publ) with corporate identity number 556571-8797 and its subsidiaries (jointly the Group) develop drugs within oncology. The Parent Company conducts operations in the legal form of a limited liability company, with its registered office in Malmö, Sweden. The company's postal address is Hyllie Boulevard 34, SE-215 32 Malmö, Sweden. The company's shares are since 13 March 2019 listed on Nasdaq Stockholm.

This annual report and the consolidated financial statements were approved for publication by the Board on 28 March 2024 and will be presented to the Annual General Meeting of shareholders on 6 May 2024.

NOTE 2 SPECIFICATION OF THE GROUP'S HOLDING OF PARTICIPATIONS IN GROUP **COMPANIES**

Holdings in the subsidiary

			Carrying amount			
	Number of	Participating	SEK			
Subsidiary/Corporate identity number/Registered office	participation rights	interest in %	31 Dec 2023	31 Dec 2022		
Oncoral Pharma ApS, CVR No. 35 48 12 14, Rudersdal, Denmark	145,919	100	58,018,000	58,018,000		
Ascelia Incentive AB, Reg.No. 559129-4615, Malmö, Sweden	50,000	100	50,000	50,000		
Ascelia Pharma Inc., FEIN No. 38 4179470, New Jersey, USA	1,000	100	8	8		
Total carrying amount of year-end			58,068,008	58,068,008		

The share of capital in all of the above holdings is equivalent to voting rights.

NOTE 3 SUMMARY OF IMPORTANT ACCOUNTING POLICIES AND DISCLOSURES

The most important accounting policies for the preparation of this year's consolidated financial statements are found below.

(a) Statement of compliance with legislation and accounting standards

The consolidated financial statements have been prepared in accordance with International Financial Reporting Standards (IFRS) issued by the International Accounting Standards Board (IASB) adopted by the EU. In addition, the recommendation RFR 1 Supplementary Accounting Rules for Groups, issued by the Swedish Financial Reporting Board, has been applied. The parent company has applied the same accounting policies as those applied in the consolidated financial statements except as set out below in the section Parent company's accounting principles.

In addition to these standards, both the Swedish Companies Act and the Swedish Annual Accounts Act require certain supplementary disclosure to be made.

The accounting policies applied in the preparation of the consolidated financial statements are disclosed in the respective notes in order to provide a better understanding of the respective accounting field. See the table below for reference to the note in which each significant accounting policy is used and the applicable IFRS standard that is deemed to have significant influence.

ACCOUNTING POLICY	NOTE		IFRS STANDARD
Company acquisitions	3	Consolidated financial statements	IFRS 3
Segment	3	Segment reporting	IFRS 8
Operating expenses	6	Operating expenses	IAS 1
Share-based remuneration	7	Employees, employee benefit expenses and remuneration to the Board	IFRS 2
Financial income and expenses	11	Financial income and expenses	IFRS 9
Income tax	12	Tax	IAS 12
Earnings per share	13	Earnings per share	IAS 33
Intangible assets	14	Intangible assets	IAS 36, IAS 38
Property, plant and equipment	15	Property, plant and equipment	IAS 16, IAS 36
Right-of-use assets	16	Leasing	IFRS 16
Accounts payable	22	Financial instruments by category	IAS 32, IFRS 9
Cash flow statement	26	Cash flow	IAS 7
Transactions with related parties	27	Transactions with related parties	IAS 24

Note 3, cont.

(b) Important estimates and assessments for accounting purposes

Preparing the financial statements in accordance with IFRS requires that the management team make important accounting estimates as well as assumptions that influence the application of the accounting principles and the carrying amounts of assets, liabilities, revenue, and expenses. Actual outcomes may differ from these estimates and assumptions. Changes in estimates are reported in the period in which the change is made if the change affects only that period, or in the period in which the change is made and future periods if the change affects both the current and future periods.

The areas subject to a high degree of assessment or complexity, or areas in which assumptions and estimates are of considerable importance to the consolidated financial statements, are indicated in the following table. The estimates and assumptions are regularly reviewed, and the effect on the carrying amounts is recognized in the income statement.

ESTIMATES AND

ASSESSMENTS	NOTE	
Capitalisation of develop- ment expenses	6	Operating expenses by type of cost
Share-based incentive programs	7	Employees, employee benefit expenses and remuneration to the Board
Assessment of tax deficit	12	Tax
Asset acquisitions	14	Intangible assets
Impairment of intangible assets	14	Intangible assets
Leases	16	Right-of-use assets

Estimates and assessments are evaluated continuously and based on historical experience and other factors, including expectations of future events considered reasonable under the prevailing conditions.

The Group makes estimates and assumptions about the future. The estimates for accounting purposes that result from these assumptions, by definition, seldom equal the related actual results.

(c) Consolidated financial statements Subsidiaries

Subsidiaries are entities over which Ascelia Pharma AB has a controlling influence. Controlling influence exists if Ascelia Pharma AB has power over the investee, is exposed to or is entitled to variable return from its involvement and can, through its influence over the investment, affect returns. When assessing whether controlling influences exist, potential voting rights are considered as well as whether there is de facto control.

The acquisition method is used for recognizing the Group's acquisition of subsidiaries. Under this method, an acquisition of a subsidiary is treated as a transaction in which the Group indirectly acquires the assets and assumes the liabilities. The purchase price allocation determines the fair value of the acquired identifiable assets and assumed liabilities, as well as any non-controlling interests, on the acquisition date. Transaction fees that arise, with the exception of transaction fees attributable to equity instruments on issue or debt instruments, are recognized directly through the Income Statement. In the event of an acquisition of a subsidiary in which the transferred payment comprises own share, the payment's value in the purchase price allocation is based on the actual share value at the time of the acquisition.

Asset acauisition

When acquisitions of subsidiaries involve the acquisition of net assets that do not comprise operations, the acquisition cost of each identifiable asset and liability is allocated up based on its fair value at the time of acquisition. Transaction costs are added to the purchase price of the acquired net assets. When the consideration is paid by own shares the acquired assets and liabilities are measured at fair value based on the acquired assets and liabilities at the time of the acquisition, provided that the fair value of the acquired assets and liabilities (in rare cases) cannot be reliably estimated. In the latter case the acquired net assets are measured based on the fair value of the own shares.

Elimination of transactions between Group companies

Intra-group transactions and balance sheet items, as well as unrealized gains or losses that arise from intra-group transactions between companies within the Group are eliminated when preparing the consolidated accounts. Unrealized losses are eliminated in the same way as unrealized profits but only to the extent that there is no impairment requirement.

Translation of foreign currencies

Items in the financial statements for the various Group units are measured in the currency used in the economic environment where each company primarily operates (the functional currency). In the consolidated financial statements, the Swedish krona (SEK) is used, which is the Parent Company's functional and reporting currency.

Transactions in foreign currencies are translated into the functional currency at the exchange rate prevailing at the date of the transaction. Exchange gains and losses arising from the settlement of such transactions and the recalculation of monetary assets and liabilities in foreign currencies at the rate on the balance sheet date are recognized in the income statement. Exchange gains and losses attributable to loans and cash and cash equivalents are recognized as financial income and expenses respectively. All other exchange gains and losses are recognized as Other operating income or Other operating expenses. Non-monetary assets and liabilities measured in terms of historical cost in a foreign currency are translated using the exchange rate prevailing at the date of the transaction. Non-monetary assets and liabilities that are measured at fair value are retranslated to the functional currency at the exchange rate prevailing at the date that the fair value was determined.

The profit and financial position of all Group companies are translated into the Group's reporting currency. Assets and liabilities are translated at the rate on the balance sheet date, income and expenses are translated at the average rate and any resulting exchange rate differences are recognized as a separate portion of equity. Fair value adjustments and goodwill arising from the acquisition of a foreign operation are recognized as assets and liabilities in that operation and translated at the rate on the balance sheet date.

Translation differences that arise in currency translations of foreign operations are recognized in other comprehensive income and accrued in a separate component in equity – the translation reserve. When control of a foreign operation ceases, the accumulated translation differences attributable to the operation are realized, at which point they are reclassified in equity to profit/loss for the year. In the case of a sale where the controlling interest still exists, a proportional share of the cumulative translation differences is transferred from the translation reserve to non-controlling interests.

Note 3, cont.

(d) Classification

Fixed assets comprise amounts that are expected to be recovered or paid more than 12 months after the balance sheet date. whereas current assets comprise amounts expected to be recovered or paid within 12 months from the balance sheet date. Long-term liabilities comprise amounts that Ascelia Pharma, as per the end of the reporting period, has an unconditional right to decide to pay later than 12 months after the end of the reporting period. If there is no such right at the end of the reporting period or if there is a liability for trading or if a liability is expected to be settled within the normal business cycle - the liability amount is recognized as a current liability.

(e) Operating segment recognition

An operating segment is a part of the Group that conducts business operations from which it generates revenue and incurs expenses and for which independent financial information is available. The Group consists of only one reportable segment, Ascelia Pharma, as it is at this level that the Group's management team has responsibility for the allocation of resources and assesses the business' results. The Group has operations in Sweden (where the parent company has its registered office) and in Denmark. Operating segments are reported in a way that is consistent with the internal reporting submitted to the highest executive decision maker. The highest executive decision maker is the role with responsibility for allocating resources and making assessments of the results of the operating segments. The executive management team of the Group has been identified as having this role.

(f) New or amended accounting standards applied in 2023

The following amended accounting standards were applicable from January 1, 2023: IAS 12, IFRS 17, IAS 1 och IAS 8.

The amended standards did not have any material impact on Ascelia Pharma's financial statements.

g) New standards and interpretations not yet applied by the Group None of the IFRS and IFRIC interpretations yet to enter into force are expected to have a significant impact on the Group.

PARENT COMPANY'S ACCOUNTING PRINCIPLES

The parent company has prepared the historical financial information according to the Annual Accounts Act (1995:1554) and the Swedish Financial Reporting Board's recommendation RFR 2 Accounting for Legal Entities. In addition, the Swedish Financial Reporting Board's issued statements applicable to listed companies are applied. The application of RFR 2 means that the parent company in the historical financial information for the legal entity shall apply all of the IFRS Standards and statements adopted by the EU to the extent allowed according to the Swedish Annual Accounts Act, the Act on Safeguarding of Pension Commitments, and with respect to the link between accounting and taxation. The recommendation states exceptions from and additions to IFRS Standards that shall be made.

Differences between the Group's and the parent company's accounting principles

The accounting principles of the parent company are consistent in all material respects with the accounting principles of the Group. The differences between the Group's and the parent company's accounting principles are described below. The accounting principles given below for the parent company have been consistently applied for all periods as presented in the parent company's financial statements.

Classification and presentation

The parent company's income statement and balance sheet are prepared in accordance with the model detailed in the Annual Accounts Act, while the statement of profit or loss and other comprehensive income, the statement of changes in equity, and the statement of cash flows are based on IAS 1 Presentation of Financial Statements and IAS 7 Statement of Cash Flows respectively. The differences in the income statement and balance sheet of the parent company compared with the consolidated accounts mainly involve the reporting of financial income and expenses, assets, and equity.

Subsidiaries

Participations in subsidiaries are recognized in the parent company in accordance with the cost method. Thus, transaction expenses are included in the carrying amount of holdings in subsidiaries. In the consolidated accounts, transaction expenses attributable to subsidiaries are directly recognized in the profit/loss when they are incurred.

Financial instruments and hedge accounting

Due to the link between accounting and taxation, the regulations pertaining to the financial instruments in IFRS 9 are not applied to the parent company as a legal entity. Within the parent company, financial assets are measured at their acquisition values less any impairment and financial current assets according to the lower of cost and net realizable value.

NOTE 4 FINANCIAL INSTRUMENTS AND FINANCIAL RISKS

In its operations, the Group is exposed to various financial risks. Examples of these are liquidity and financing risks, as well as currency risks. The Board determines risk management policies. Financial activities in the form of risk management, liquidity management and financing are managed for the Group as a whole by the Parent Company. The Group's overall risk management focuses on the unpredictability of financial markets and strives to limit undesirable impact on its result and financial position, to the extent it is possible.

Liquidity risks and financing risks

Liquidity risks and financing risks are the risks that the Group will not have access to financing in order to fulfil its contractual obligations or that this can only be done at a significantly increased cost.

With the currently available cash and the full SEK 35 million financing received in Februari 2024, we have a cash runway into Q2 2025, covering both the ongoing re-evaluation of images from the Phase 3 study with Orviglance, and completion of time critical activities for the New Drug Application (NDA) for the FDA.

In accordance with Ascelia Pharma's financial policy, liquid funds are only to placed in bank balances or highly liquid fixed income funds or interest-bearing securities with low credit risk. The financial policy also stipulates that bank deposit shall only be with banks with a long-term credit rating of least BBB+ from Standard & Poor's or equivalent from Moody's and/or Fitch.

As of the balance date The Group has no interest-bearing or long-term liabilities. All accounts payable and accrued expenses fall due within 12 months.

	Purchases in e	ach currency	Cost increase with 10% depreciation of SEI		
SEK in thousands	2023	2022	2023	2022	
DKK	2,821	4,413	282	441	
EUR	8,527	13,513	853	1,351	
USD	49,370	54,075	4,937	5,408	
JPY	-	-	_	_	
GBP	1,052	757	105	76	
CAD	1,539	920	154	92	
Total	63,309	73,678	6,331	7,368	

Currency risks

Transaction exposure

Ascelia Pharma purchases services related to drug develoment particularly in USD, EUR and DKK. The effect of a weakening of Swedish crown by 10 percent on each currency are described in the table above.

The currency risk management in Ascelia Pharma focuses on transaction risk. Managing translation currency exposure in equity is not deemed relevant to safeguard operations (changes in equity from currency movement is not foreseen to expose Ascelia to significant risks). According to Ascelia Pharma's financial policy, management of currency exposures shall be based on contracted orders/purchases and be highly probable forecasted cash flows. Transaction exposure is handled by exchanging bank balances in SEK into foreign currencies (mainly USD, EUR and DKK) to match upcoming cash outflow. Financial hedging instruments such as futures, forwards and options are not used.

Currency risk is also present in the parent company through intra-company loans from Ascelia Pharma AB to Oncoral Pharma ApS denominated in USD and DKK. A weakening of SEK of 10 percent against USD and DKK would result in an increased loan receivable for the parent company of around SEK 4.3 million.

Credit risk

The Group's credit risk is primarily attributable to bank deposits. This risk is considered to be low because the cash in bank accounts are in large Swedish and Danish banks with high credit ratings. Counterparty risk associated with customers or business partners is currently not applicable given the pre-revenue state of the company.

Carrying amount of financial assets and financial liabilities per valuation category

The carrying value of financial assets and financial liabilities are due to its short-term maturity considered to be reasonable estimates of the fair value for each class of financial assets and financial liabilities.

NOTE 5 NET SALES

	Parent company					
SEK in thousands	2023	2022				
Intra-Group services	351	1,142				
Total net sales	351	1,142				

Intra-Group services from the parent company to the subsidaries mainly include work related to clinical research and development of drugs, as well as administrative support. Pricing of intra-group services has taken place on market terms.

NOTE 6 OPERATING EXPENSES BY TYPE OF COST

The Group reports its income statement based on functions. The key cost items are presented below.

	Gro	up	Parent company		
SEK in thousand	2023	2022	2023	2022	
Research and Development costs					
Drug development	50,409	88,233	49,686	78,567	
Cost of remuneration to employees*	25,628	25,988	25,643	26,039	
Manufacturing	5,229	3,892	4,915	3,471	
Total	81,266	118,113	80,244	108,077	
Administration costs					
Costs of remuneration to employees and board*	10,828	3,900	10,831	3,915	
Other administration costs	8,946	10,728	8,663	10,526	
Total	19,774	14,628	19,494	14,441	
Commercial preparation costs					
Cost of remuneration to employees*	5,446	10,375	5,453	10,408	
Commercial preparation	4,992	4,554	4,995	4,554	
Total	10,438	14,929	10,448	14,963	
Other operating expenses					
Currency differences related to operations	1,023	163	187	131	
Total	1,023	163	187	131	

^{*}Cost of remuneration to employees encompass all types of remuneration including base salary, variable pay, pension, insurance, other benefits, social security costs as well as recognised costs for long-term incentive programs.

ACCOUNTING POLICIES

The income statement is structured according to function. The functions are as follows:

"Research and development costs" refers to costs for clinical research and development of drugs, raw material and manufacturing costs, salaries and services acquired and costs of premises.

"Administrative costs" refers to costs for salaries, board remuneration, corporate costs including office and equipment, investor relation activites and adminstrative costs.

"Commercial preparation costs" refers to costs for the Group's commercial organization, including salaries and external consultancy services.

IMPORTANT ESTIMATES AND ASSESSMENTS FOR **ACCOUNTING PURPOSES**

Capitalisation of development expenses

For the period Jan-Dec 2023, the criteria for classifying R&D costs as an asset according to IAS 38 has not been met (capitalisation of development expenses is normally done in connection with final regulatory approval). Hence, all R&D costs related to the development of the product candidates have been expensed.

NOTE 7 EMPLOYEES, EMPLOYEE BENEFIT EXPENSES AND REMUNERATION TO THE BOARD OF DIRECTORS

Average number of employees

	Number	f people	Of whom men, %		
	2023	2022	2023	2022	
Parent company					
Sweden	23	22	15%	27%	
Total for parent company	23	22	15%	27%	
Subsidiaries					
Denmark	-	-	-	_	
Sweden	-	_	-	_	
Total for subsidiaries	-	_	-	_	
Group total	23	22	15%	27%	

There are no employees in the subsidiaries.

Gender division on the board and in executive management

	Number	f people	Of whom women, %		
	2023	2022	2023	2022	
Board of Directors	5	6	40%	33%	
Executive management	7	7	71%	71%	

Salaries, other remuneration and social security expenses

	Salaries and other	er remuneration	Social secutiry expenses		
SEK in thousands	2023	2022	2023	2022	
Parent Company	25,933	24,625	11,195	10,839	
(of which pension costs)	-	-	5,063	5,038	
Subsidiaries	-	-	-	_	
(of which pension costs)	-		-	_	
Total salaries, other remuneration and social security expenses	25,933	24,625	11,195	10,839	
(of which pension costs)	-	_	5,063	5,038	

Note 7, cont.

Remuneration to the board and senior executives

	2023					2022				
	Remunera- tion¹¹/Base					Remunera- tion¹¹/Base		.,		
SEK in thousands	salary (incl. holiday pay)	Other benefits	Variable remuneration	Share-based remuneration ²⁾	Pension expenses ³⁾	salary (incl. holiday pay)	Other benefits	Variable remuneration	Share-based remuneration ²⁾	Pension expenses ³⁾
SEK III tilousalius	Holiday pay)	Delletits	remuneration	remuneration	expenses	Holiday pay)	Dellellis	remuneration	remuneration	expenses
The Group										
The Board										
Peter Benson	571	-	-	-	-	557	-	-	-	-
Lauren Barnes	356	-	-	-	-	358	-	-	-	-
Bo Jesper Hansen (resigned May 2022)	-	-	-	-	-	86	-	-	-	-
Hans Maier	283	-	-	-	-	283	-	-	-	-
Niels Mengel	320	-	-	-	-	283	-	-	-	-
René Spogárd (Passed away March 2023)	63	-	-	-	-	291	-	-	-	-
Helena Wennerström	363	-	-	-	-	358	-	-	-	-
Senior executives employed by the company Group (incl. subsidiaries)										
Magnus Corfitzen, CEO	2,091	194	472	856	652	2,013	149	576	2,034	625
Other senior executives 4, 6(6)	7,199	208	504	1,543	1,967	7,721	161	611	2,735	2,278
Parent Company										
Magnus Corfitzen, CEO	2,091	194	472	856	652	2,013	149	576	2,034	625
Other senior executives 4, 6(6)	7,199	208	504	1,543	1,967	7,721	161	611	2,735	2,278

¹⁾ Refers to remuneration to the Board and committees

²⁾ Refers to recognized costs but not paid-out remuneration for active incentive programs.

³⁾ The Parent company has a defined-contribution pension plan. Under the plan, some employees can decide whether the company should, instead of making pension contributions, pay the equivalent amount out as salary. In 2023, two employees opted to receive salary instead of pension (two employees in the financial year 2022).

⁴⁾ Refers to the number of senior executives at year-end. The reported remuneration for 2023 includes remuneration to the CFO who has resigned during the year.

Note 7, cont.

Empolyee option program

	Group						Parent company					
	Option pro	ogram 2	Option pr	ogram 3	Tot	al	Option program 2		Option pr	ogram 3	Tot	al
		Other		Other		Other		Other		Other		Other
		senior		senior		senior		senior		senior		senior
Number of alloted options	CEO	executives*	CEO	executives*	CEO	executives*	CEO	executives*	CEO	executives*	CEO	executives*
Opening balance as of 1 Jan 2022	183,671	321,424	-	-	183,671	321,424	183,671	321,424	-	-	183,671	321,424
Share options alloted												
Share options redeemed												
Closing balance as of 31 Dec 2022	183,671	321,424	-	_	183,671	321,424	183,671	321,424	-	-	183,671	321,424
Share options alloted			360,000	1,020,000	360,000	1,020,000			360,000	1,020,000	360,000	1,020,000
Share options redeemed					-	-						
Share options divested	-183,671	-321,424			-183,671	-321,424	-183,671	-321,424			-183,671	-321,424
Closing balance as of 31 Dec 2023	_	-	360,000	1,020,000	360,000	1,020,000		_	360,000	1,020,000	360,000	1,020,000

^{*} All alloted options (to both current and former senior executives employed by the company)

The total recognized costs for both option programs in 2023 including social security expenses amounted to SEK -0.5 million (gain for the period Jan-Dec 2022 SEK 1.0 million).

Share saving program

			Gro	oup					Parent c	ompany		
Number of saving shares	Share saving program 1	Share saving program 2	Share saving program 3	Share saving program 4	Share saving program 5	Total	Share saving program 1	Share saving program 2		Share saving program 4	Share saving program 5	Total
Opening balance as of 1 Jan 2022	67,030	54,145	40,870	_	-	162,045	67,030	54,145	40,870	-	_	162,045
Saving shares acquired				50,194		50,194				50,194		50,194
Divested	-12,530	-14,100	-12,400			-39,030	-12,530	-14,100	-12,400			-39,030
Of which												
CEO				22,500						22,500		
Other senior executives	-12,530	-14,100	-8,500	25,081			-12,530	-14,100	-8,500	25,081		
Closing balance as of 31 Dec 2022	54,500	40,045	28,470	50,194	-	173,209	54,500	40,045	28,470	50,194	-	173,209
Saving shares acquired					96,990	96,990					96,990	96,990
Divested		-5,061	-4,767	-1,684		-11,512		-5,061	-4,767	-1,684		-11,512
Alloted	-54,500	-34,984				-89,484	-54,500	-34,984				-89,484
Of which												
CEO	-24,500	-11,000			31,000		-24,500	-11,000			31,000	
Other senior executives	-23,000	-21,014			59,990		-23,000	-21,014			59,990	
Closing balance as of 31 Dec 2023	-	-	23,703	48,510	96,990	169,203	-	-	23,703	48,510	96,990	169,203
Of which												
CEO	-	-	10,000	22,500	31,000	63,500	-	_	10,000	22,500	31,000	63,500
Other senior executives	-	_	11,930	25,081	59,990	97,001	-	_	11,930	25,081	59,990	97,001

The total recognized costs for the share saving programs in 2023 including social security expenses amounted to SEK 2.9 million (SEK 2.6 million for the period Jan-Dec 2022).

Note 7, cont.

Guidelines for remuneration to CEO and other senior executives

Introduction to guidelines

Ascelia Pharma shall offer remuneration levels and employment terms at market terms, aimed at facilitating the recruitment and retention of senior executives with high competence and capacity, in order to achieve established targets. The guidelines shall apply to employment agreements entered into after the adoption of these guidelines by the shareholders' meeting or amendments to existing agreements made after the adoption of the guidelines.

The remuneration to the CEO and other senior executives can be comprised of fixed salary, variable remuneration, pension benefits, share-based incentive programs resolved by the shareholders' meeting and other benefits. Senior executives refer to the CEO and the other persons forming part of Ascelia Pharma's management team.

Remuneration and other employment terms for the CEO and other senior executives are prepared by the Remuneration Committee and resolved by the board of directors.

Fixed salary guidelines

The fixed salary shall take into consideration the individual's competence, area of responsibility and performance. A review should generally be made annually.

Variable remuneration guidelines

The variable remuneration is to be based on the outcome of predetermined well defined objectives. The variable consideration is to be limited and may not exceed 40 per cent of the fixed annual salary for the CEO and 30 per cent of the fixed annual salary for other senior executives, whereby the individual highest level should be based on factors such as the position held by the specific individual.

Pension guidelines

In addition to what follows from law or collective bargain agreements or other agreements, the CEO and other senior executives may be entitled to arrange individual pension schemes. Refrained salaries and variable remuneration can be used for increased pension contributions, provided that the total cost for Ascelia Pharma is unchanged over time.

Share-based incentive programs guidelines

Share-based incentive programs shall, where applicable, be resolved by the shareholders' meeting.

Other benefits guidelines

The senior executives may be awarded other customary benefits, such as a company car, occupational health services, etc.

Severance pay etc. guidelines

In case of termination of the CEO's employment by the company, the notice period should not exceed 6 months. In case the company terminates the CEO's employment, the CEO shall, in addition to salary during the notice period, be entitled to severance payment corresponding to 6 months' base salary. The notice period for other senior executives shall not exceed 6 months. The employment agreements with senior executives may also include provisions regarding right for the senior executive to receive customary compensation for non-compete undertakings following the termination of the employment.

Other information

In addition to the severance pay for the CEO, in case the company would be subject to a change of control resulting in that more than 50 percent of the shares are held by one shareholder and provided that neither the company nor the CEO has given notice of termination or has otherwise brought the agreement to terminate within a period of six months after the change of control, the CEO is entitled to a retention bonus of six times the monthly gross salary.

Share-based incentive programs

Ascelia Pharma has one active employee options programs that include members of the management team and a share-saving program for employees. If the terms of the option program are met at the time for utilisation, these employees have the right to purchase shares at a pre-determined price. For the share-saving program, employees are entitled to receive matching and performance shares according to terms of the programme. The Group recognises share-based remuneration, which personnel may receive. A personnel cost is recognised, together with a corresponding increase in equity, distributed over the vesting

period. Social security costs are revalued at fair value.

In case all outstanding incentive programs are exercised in full, 3.1 million shares will be issued (including hedge for future payment of social security charges). This corresponds to an aggregate dilution of approximately 8.5 percent of Ascelia Pharma's share capital after full dilution (calculated on the number of shares that will be added upon full exercise of all incentive programs).

Employee option program 1 ("Program 1")

In March 2021 during the exercise period, all outstanding options were exercised and consequently 481,573 new shares were issued.

Employee option program 2 ("Program 2")

At the annual general meeting held on 23 November 2018, it was resolved to implement an additional employee option program comprised by a maximum of 505,095 employee options. The employee options have been allotted free of charge to the Chief Executive Officer, the Chief Financial Officer, the Chief Medical Officer and the former Chief Operating Officer. The allotted employee options will vest with 25 percent on each of 31 October 2019, 31 October 2020, 31 October 2021 and 31 October 2022.

Vesting is conditional upon that the participant is still employed by the company and that the employee has not terminated the employment as of the date when the respective vesting occurs. If the participant ceases to be employed or terminates the employment before a vesting date, the already vested employee can be utilised during the ordinary time for utilisation, but further vesting will not take place.

Each vested employee option entitles a right to acquire one new share in the company against cash consideration at a subscription price of SEK 22.50 per share. Vested employee options can be utilised during the period 1 November 2022 – 31 January 2023 and in connection with a trade sale. Vested employee options can be utilised immediately in connection with the trade sale. Vested employee options that are not exercised in the relevant exercise windows will automatically lapse. The program expired in january 2023 and no options were exercised.

Note 7. cont.

Employee option program 3 ("Program 3")

At the extraordinary general meeting held on 13 November 2023, it was resolved to implement a new employee option program comprised by a maximum of 1,880,000 employee options. The employee options have been allotted free of charge to all employees at that time. The allotted employee options will vest with 100 percent on 31 October 2024.

Vesting is conditional upon that the participant is still employed by the company and that the employee has not terminated the employment as of the date when the respective vesting occurs. If the participant ceases to be employed or terminates the employment before the vesting date, no vesting will occur.

Each vested employee option entitles a right to acquire one new share in the company against cash consideration at a subscription price of SEK 3.6 per share. Vested employee options can be utilised during the period 1 November 2024 – 31 December 2024 and in connection with a trade sale. Vested employee options can be utilised immediately in connection with the trade sale. Vested employee options that are not exercised in the relevant exercise windows will automatically lapse.

Share Saving Program 1

At the Annual General Meeting on 14 November 2019, a resolution was passed to implement a long-term incentive program for employees in the form of a performance-based share saving program. In the program, participants have invested in ordinary shares in Ascelia Pharma ("Saving Shares"). The total amount of Saving Shares invested in this program amounted to 67,030. Total charge based on valuation as of Grant date was SEK 6.0 million.

For each Saving Share, the participants is entitled to receive 1 Matching Share. In addition, for each Saving Share, the participant shall have the possibility to receive up to 5 Performance Shares for each Saving Share. Receipt of both Matching Shares and Performance Shares are conditional upon the fulfilment of the following conditions: (a) that the participant has retained all Saving Shares during the period from the expiration of the Investment Period to 31 December 2022 (the "Saving Period"); and (b) that the participant has continued to be employed by the company (or another company in its group) throughout the Saving Period.

Receipt of Performance Shares is further conditional upon that the requirement related to the development of the company's share price from the date of the annual general meeting on 14 November 2019 to and including 31 December 2022 (the "Performance Target") is fulfilled. The Performance Target will be

measured based on the volume weighted average share price 30 trading days immediately following the annual general meeting on 14 November 2019 and 30 trading days immediately preceding 31 December 2022. An increase in the share price with less than 20 per cent does not entitle to any vesting of any of the Performance Shares, an increase in the share price with 20 per cent entitles to vesting of 1 Performance Share per Saving Share and an increase in the share price with 80 per cent or more entitles to vesting of all the 5 Performance Shares per Saving Share. In the event of an increase in the share price of between 20 and 80 per cent, vesting of the Performance Shares will occur linearly between 1 and 5. In March 2023 54,500 Matching shares were alloted to the participants.

Share Saving Program 2

At the Annual General Meeting on 6 May 2020, a resolution was passed to implement a long-term incentive program for employees in the form of a performance-based share saving program. The mechanisms in Share Saving Program 2 are the same as in Share Saving Programe 1. The total amount of Saving Shares invested in Program 2 amounted to 54,145. Total charge based on valuation as of Grant date was SEK 8.8 million.

Saving Period in Program 2 is 1 October 2020 up to and including 30 September 2023. The Performance Target in Program 2 will be measured based on the volume weighted average share price 30 trading days immediately following the annual general meeting on 6 May 2020 and 30 trading days immediately preceding 30 September 2023. In November 2023 34,984 Matching shares were alloted to the participants.

Share Saving Program 3

At the Annual General Meeting on 5 May 2021, a resolution was passed to implement a long-term incentive program for employees in the form of a performance-based share saving program. The mechanisms in Share Saving Program 3 are the same as in Share Saving Programe 1. The total amount of Saving Shares invested in Program 3 amounted to 40,870. Total charge based on valuation as of Grant date was SEK 3.5 million.

Saving Period in Program 3 is 1 October 2021 up to and including 30 September 2024. The Performance Target in Program 3 will be measured based on the volume weighted average share price 30 trading days immediately following the annual general meeting on 5 May 2021 and 30 trading days immediately preceding 30 September 2024.

Share Saving Program 4

At the Annual General Meeting on 5 May 2022, a resolution was passed to implement a long-term incentive program for employees in the form of a performance-based share saving program. The mechanisms in Share Saving Program 4 are the same as in Share Saving Programe 1. The total amount of Saving Shares invested in Program 4 amounted to 50,194. Total charge based on valuation as of Grant date was SEK 4.3 million.

Saving Period in Program 4 is 1 October 2022 up to and including 30 September 2025. The Performance Target in Program 4 will be measured based on the volume weighted average share price 30 trading days immediately following the annual general meeting on 5 May 2022 and 30 trading days immediately preceding 30 September 2025.

Share Saving Program 5

At the Annual General Meeting on 4 May 2023, a resolution was passed to implement a long-term incentive program for employees in the form of a performance-based share saving program. The mechanisms in Share Saving Program 5 are the same as in Share Saving Programe 1. The total amount of Saving Shares invested in Program 5 amounted to 96,990. Total charge based on valuation as of Grant date was SEK 0.5 million.

Saving Period in Program 5 is 1 October 2023 up to and including 30 September 2026. The Performance Target in Program 5 will be measured based on the volume weighted average share price 30 trading days immediately following the annual general meeting on 4 May 2023 and 30 trading days immediately preceding 30 September 2026.

Cost recognition of share-based incentive programs

The total value of the exercised options in option program 1 amounted to SEK 17.1 million at exercised date in 2021 (excluding social security expenses).

For the outstanding option program, a cost of SEK 0.5 million including social security charges was recognized in 2023 (gain of SEK 1.0 million in 2022). The total recognized costs for the share saving programs including social security charges in 2023 were SEK 2.9 million (SEK 2.6 million in 2022).

Note 7. cont.

ACCOUNTING POLICIES

Remuneration to employees

Current remuneration

Current benefits to employees are calculated without discounting and recognised as costs when the related services are received.

Pensions

The Group has only defined-contribution pension plans. Pension plans classified as defined-contribution plans are those where the company's obligation is limited to the contributions the company has undertaken to pay. In such cases, the size of the employee's pension is dependent on the contributions paid by the company to the plan or to an insurance company and the return on capital yielded by the contributions. Consequently, it is the employee who bears the actuarial risk (that the pension payment will be lower than expected) and the investment risk (that the invested assets will be insufficient to provide the expected payments). The company's obligations with regard to payments to defined-contribution plans are recognised in the Income Statement as they are earned by the employee's performance of services for the company during a period.

Share based remuneration

Ascelia Pharma's employees are invited to participate in share-based incentive programs. If the terms of the programs are met at the time for utilisation, these employees have the right to purchase shares at a pre-determined price (the employee option programmes) and receive matching and performance shares (share saving programme). The Group recognises share-based remuneration, which is personnel may receive. A personnel cost is recognized, together with a corresponding increase in equity, distributed over the period in which the vesting conditions are met, which is the date on which the relevant employees become fully entitled to the compensation.

Social security costs attributable to share-based remuneration are expensed in the periods in which the programs are provided. The liability for social security costs arising is re-evaluated at each reporting date based on a new calculation of the fees expected to be paid when the programmes are utlised. This means that a new market valuation of the incentive programmes is made at each balance sheet date, which is the basis for the calculation of the liability for social security charges.

IMPORTANT ESTIMATES AND ASSESSMENTS FOR ACCOUNTING PURPOSES

Share-based incentive programs

Employee option programs

The calculated value of the options at the time of allotment for the first program was approximately SEK 10 per option for the first and second program and approximately SEK 2 per option for the third program. The value of the options was calculated with an adjusted Black-Scholes model, which takes into consideration the exercise price, the term of the options, share price on the allotment date and expected volatility in the share price, and risk-free interest for the term of the options. In the calculation of the option value at allotment, assumptions were also made for the likelihood that an IPO or a trade sale to occur prior to the last day for exercise of the options. Assumptions were also made regarding the number of employees to remain in the company once the programmes are fully completed.

Since no listed prices were available prior to the IPO in March 2019, the share prices on allotment dates have been based on previous share transactions including the acquisition of Oncoral Pharma ApS (acquired with own shares) and new share issues with cash contribution. All transaction have time-wise been conducted in close proximity to the introduction of each option program. The value of the options are furthermore based on the following data:

- Risk-free interest rate: 2.29 percent
- Calculated volatility in the company's share price: 164 percent

Share saving programs

The parameter, which have the largest impact on the value of the program, is the publicly traded share price. The fair value of the share saving program is estimated on the issue date using a generally accepted modelling technique, Monte Carlo simulation, to simulate the future share price development. Assumptions have also been made regarding the number of employees to remain in the company once the programmes are fully completed.

The volatility in the company's share price used in the simulation is calculated to 164 percent.

NOTE 8 AUDITOR FEES AND REIMBURSEMENTS

SEK in thousands	2023	2022
Group		
PwC		
Audit engagements (current year)	865	510
Other audit activities	-	-
Tax advice	7	13
Other services	42	30
Total	914	553

SEK in thousands	2023	2022
Parent company		
PwC		
Audit engagements (current year)	773	500
Other audit activities	-	_
Tax advice	-	12
Other services	42	30
Total	815	542

Audit engagements refer to statutory auditing of the annual and consolidated financial statements and accounting records as well as the Board's and CEO's administration of the company, along with audits and other reviews performed as agreed upon or contracted. This includes other tasks that are incumbent on the company's auditor to perform as well as consultancy or other assistance as a result of observations during the reviews or the performance of such other duties referred to.

NOTE 9 DEPRECIATION OF INTANGIBLE, TANGIBLE AND RIGHT-OF-USE ASSETS

DEPRECIATION ACCORDING TO PLAN	Gro	up	Parent company	
SEK in thousands	2022	2022	2023	2022
Tangible assets				
Equipment	-74	-74	-74	-74
Right-of-use assets				
Office	-766	-655	-	-
Car	-209	-317	_	-
Total depreciation	-1,049	-1,046	-74	-74

NOTE 10 OTHER OPERATING INCOME AND COSTS

Other operating income	Gro	up	Parent company	
SEK in thousands	2023	2022	2023	2022
Exchange gains on receivables/liabilities relating to operations	1,584	827	526	124
Electricity contribution	3	-	3	-
Other operating income	-	-	327	-
Total other operating income	1,587	827	856	124

Other operating costs	Group		Parent company	
TSEK	2023	2022	2023	2022
Exchange loss on receivables/liabilities relating to operations	-1,023	-163	-187	-131
Total other operating costs	-1,023	-163	-187	-131

ACCOUNTING POLICIES

Other operating income and costs relate to secondary activities, such as income from e.g. exchange rate differences for items relating to operations, gains on divestitures and the disposal of fixed assets, institutional grants and insurance compensation.

NOTE 11 FINANCIAL INCOME AND COSTS

Group

Financial income

SEK in thousands	2023	2022
Interest income	1,321	635
Exchange rate differences	2,404	17,181
Unrealized gains on marketable securities	-	_
Capital gains from divestment of		
marketable securities	-	-
Total	3,725	17,816

Financial costs

SEK in thousands	2023	2022
Interest expense	-	-48
Exchange rate differences	-2,418	-3,917
Total	-2,418	-3,965

Parent company

Financial income

SEK in thousands	2023	2022
Interest income	4,269	608
Exchange rate differences	1,871	16,113
Unrealized gains on marketable securities	-	-
Capital gains from divestment of marketable securities	-	-
Total	6,140	16,721
Of which group companies	3,117	-

Financial costs

SEK in thousands	2023	2022
Interest expense	-	_
Exchange rate differences	-1,576	-3,384
Total	-1,576	-3,384

Result from other long-term receivables

Tecetrapies		
SEK in thousands	2023	2022
Interest income from other		
long-term receivables	-	2,882
Exchange rate differences	-	_
Impairment of other long-term		
receivables	-935	-1,244
Total	-935	1,639

ACCOUNTING POLICIES

Financial income and expenses comprise interest income from bank, invested funds and other long-term receivables, interest expense for operating liabilities, dividend income and exchange rate differences.

The profit/loss from the disposal of a financial instrument is recognized once the risks and rewards that are linked to owning the instrument are transferred to the buyer and the Group no longer has control of the instrument. The interest component of financial lease payments is entered in the income statement in accordance with the effective interest method, whereby interest is divided so that each accounting period is charged with an amount based on the liability recognized during the period in question.

NOTE 12 TAX

Recognized in the statement of profit or loss and other comprehensive income/income statement

	Gro	up	Parent company		
SEK in thousands	Jan-Dec 2023	Jan-Dec 2022	Jan-Dec 2023	Jan-Dec 2022	
Current tax expense (-)/tax income (+)					
Tax expense/income for the year	319	1,933	-	-	
Total current tax	319	1,933	-	-	

Reconciliation of effective tax

		Group		Parent company			
SEK in thousands		Jan-Dec 2023	Jan-Dec 2022	Jan-Dec 2023	Jan-Dec 2022		
Loss before tax		-109,607	-133,155	-105,563	-121,371		
Tax rate for the Parent Company	20.60%	22,579	27,430	21,746	25,002		
Effect of other tax rates for foreign subsidiaries	-0.02%	-21	97	-	_		
Non-deductible expenses	-0.23%	-256	-308	-256	-308		
Non-taxable income	0.00%	3	_	3	-		
Increase of losses carried forward without equivalent							
capitalisation	-20.06%	-21,986	-25,286	-21,493	-24,694		
Utilisation of previously non-capitalised tax deductions	0.00%	-	-	-	-		
Recognised effective tax	0.29%	319	1,933	-	_		

Unrecognised deferred tax assets

Deductible temporary differences and tax losses for which deferred tax assets have not been recognized in the balance sheet (unrecognised deferred tax assets have no expiration date):

Deductible temporary differences	Group		Parent company		
SEK in thousands	31 Dec 2023 31 D		31 Dec 2023	31 Dec 2022	
Right-of-use assets	973	462	973	462	
Lease liabilities	1,060	484	1,060	484	
Total	-87	-22	-87	-22	

Accumulated tax loss	Gro	ир	Parent company		
SEK in thousands	31 Dec 2023 31 Dec 2022		31 Dec 2023	3 31 Dec 2022	
Deductible temporary differences	87	22	87	22	
Losses related to issurance costs	46,521	46,491	46,521	46,491	
Tax losses	638,962	538,656	639,056	534,721	
Total	685,570	585,147	685,664	581,212	

ACCOUNTING POLICIES

Income tax consists of current tax and deferred tax. Income tax is reported in the Income Statement except for when underlying transactions are recognized in other comprehensive income or directly in equity, in which case the associated tax effect is reported in other comprehensive income or in equity.

Current tax is tax that must be paid or received for the current year in application of the tax rates that are enacted or substantially enacted as at the balance sheet date. Current tax also includes adjustment of the current tax attributable to previous periods. Deferred tax is calculated according to the balance sheet method, based on temporary differences between the carrying amounts of assets and liabilities for financial reporting purposes and the amounts used for taxation purposes.

Deductible temporary differences do not take into account Group-related goodwill. In addition, temporary differences attributable to participations in subsidiaries that are not expected to be reversed within the foreseeable future are also not taken into account.

The valuation of deferred tax is based on how underlying assets and liabilities are expected to be recovered or settled. Deferred tax is calculated by applying the tax rates and tax rules enacted or substantially enacted as at the balance sheet date. Deferred tax receivable relating to deductible temporary differences and loss carry-forwards are recognized only to the extent that it is probable that they will be utilized. The value of the deferred tax receivable is reduced when it is no longer probable that it can be used. When participating interests in subsidiaries are acquired – asset purchases – no separate deferred tax is recognized at the time of acquisition; instead the asset is recognized at cost, which corresponds to the fair value of the asset. After the date of the acquisition, deferred tax is recognized only for the change in carrying amount and changes in the amount used for taxation purposes that rise after the time of acquisition.

Note 12, cont.

IMPORTANT ESTIMATES AND ASSESSMENTS FOR ACCOUNTING PURPOSE

The accounting policies describe the conditions for recognizing deferred tax assets as temporary differences. In this context it is important that the executive management considers whether the business will recognize the tax surplus in a near enough time frame for the asset to be balanceable.

Recognition of deferred tax relating to loss carry-forwards or other future tax deductions may only be reported to the extent that it is probable that the deductions can be offset against surpluses in future taxation. In order for recognition to take place, it must be possible to demonstrate that it is probable that the market approval will entail taxable income that can be used for the tax loss carry-forwards.

At the beginning of the financial year, Ascelia Pharma AB had approximately SEK 581 million in tax deficits. The tax loss for the year 2023 is estimated to amount to approximately SEK 105 million, including transaction costs booked against equity. Consequently, a total tax deficit of SEK 686 million per 31 December 2023. No tax assets have been recognized on the balance sheet.

NOTE 13 EARNINGS PER SHARE

	Gro	up	Parent company		
	2023	2022	2023	2022	
Result for the year attributable to shareholders of Ascelia Pharma (publ), TSEK	-109,288	-131,223	-105,563	-121,371	
Weighted average number of shares (before and after dilution)	33,719,779	34,798,504*	33,719,779	34,798,504*	
Result per share (before and after dilution), SEK	-3.24	-3.77	-3.13	-3.49	

^{*}The weighted average number of shares for 2022 includes c-shares.

ACCOUNTING POLICIES

The calculation of earnings per share is based on the profit or loss attributable to ordinary equity holders of the parent company and the weighted average number of common shares outstanding during the year. When calculating diluted earnings per share, the weighted average number of shares outstanding is adjusted for the effects of all dilutive potential common shares. Potential common shares are considered diluted only during periods when it leads to lower profit or bigger loss per share.

Earnings per share before dilution are calculated by dividing profit for the period attributable to the Parent Company's shareholders by the Parent Company's weighted average number of shares outstanding for the financial year. Earnings per share after dilution are calculated by dividing the profit for the period attributable to the Parent Company's shareholders by the Parent Company's weighted average number of shares outstanding after dilution.

NOTE 14 INTANGIBLE ASSETS

	Group			
SEK in thousands	31 Dec 2023	31 Dec 2022		
Accumulated cost of acquisition				
Opening balance	57,074	57,063		
Acquisitions during the year	-	_		
Exchange differences during the year	-	11		
Closing balance	57,074	57,074		
Accumulated depreciation and impairment				
Opening balance	-	_		
Depreciation according to plan	_	_		
Impairment for the year	_	_		
Closing balance	-	-		
Recognized value at year-end	57,074	57,074		

Impairment requirement testing for intangible assets

Each year, the Group tests whether there is an impairment requirement with regards to intangible assets. For Ascelia Pharma, the recognized intangible assets refer to the R&D project in progress (Oncoral), which was acquired through the subsidiary Oncoral Pharma ApS.

The consideration consisted of a new share issue in Ascelia Pharma. The project has completed the first development phase (Phase 1) at Herley hospital in Denmark with

promising results. Preparations are now being made for Phase 2. The product candidate is a tablet formulation of irinotecan, which is a widely used chemotherapeutic agent with documented effects on selected solid tumors. The project is initially measured at fair value based on the discounted future net cash flow the project is deemed to generate and also considering the fair value of the consideration paid in a separate parallel transaction comprising a new share issue for cash in Ascelia Pharma at the same point in time.

The impairment test Oncoral is based on estimated risk adjusted future cash. Significant assumptions in the financial plans include projected revenue and operating margins. The forecasted risk adjusted cash flow has been calculated at present value using a discount rate of 12.0 percent before tax. The discount factor has been determined by considering the risk-free interest rate and the risk associated with the specific asset.

In the year 2023, the estimated recoverable amount for Ascelia Pharma exceeded the book value, which is why no impairment requirement has been identified. Alternative calculations have been made by changing the assumptions concerning the discount rate. An increase of the discount rate by two percentage points would not result in any impairment requirement for intangible assets related to Ascelia Pharma.

Note 14, cont.

ACCOUNTING POLICIES

Intangible assests

Expenditure on research and development

Expenditure on research activities related to the obtaining of new scientific or technical knowledge is expensed as incurred, except for when the research activities are acquired in a business combination. Expenditure on development activities, whereby the research results or other knowledge is applied to accomplish new or improved products or processes, is recognized as an asset in the balance sheet, provided that the product or process is technically and commercially feasible and Ascelia Pharma has sufficient resources to complete development, and is subsequently able to use or sell the intangible asset.

Other development expenses are expensed as incurred with the exception of acquired development. Research and development acquired through a business combination are stated at the fair value at the date of the acquisition. After the acquisition date, acquired research and development are stated on a historical cost basis and are tested for impairment as described above.

Other intangible assets

Other intangible assets acquired by the Group are recognized at cost of acquisition less accumulated amortization and impairment. Expenditures for internally generated goodwill and trademarks are recognized in the income statement as an expense as it is incurred. The Group's other intangible assets include acquired formulation technology for the purpose of developing tablet-based treatment of cancer, which are set up as assets on the basis of expenditure arising when the technology in question was acquired. The expenditure is capitalized to the extent that the probable economic benefits exceed the expenditures.

Depreciation/amortization

Depreciation/amortization according to plan is based on the original cost of acquisition less any residual value. Depreciation/amortization is applied on a straight-line basis over the expected economic life and is recognized as an expense in the income statement. For patents, this does not however exceed the remaining period of patent protection. Depreciation/amortization of acquired research and development takes place as of the accounting period in which the asset becomes available for use.

IMPORTANT ESTIMATES AND ASSESSMENTS FOR ACCOUNTING PURPOSES

Asset acquisitions versus business combinations

Acquisition of companies can be classified as business combinations or asset acquisitions in accordance to IFRS 3. Each individual acquisition is assessed individually. In the cases where the company acquisition only consists of a development project and does not include important processes, the acquisition is classified as an asset acquisition. If the acquisition contains strategic processes that are associated with operations, it is classified as a business combination. The acquisition of Oncoral in 2017 was considered to be an asset acquisition.

The Group's recognised assets are assessed at the end of every reporting period to determine if there is any indication that impairment is required. IAS 36 is applied to the impairment of assets other than financial assets, which are reported in accordance with IFRS 9.

Impairment of intangible assets

For intangible assets not yet subject to amortisation, the recoverable amount is calculated annually. The recoverable amount is the higher value of the fair value minus the cost of sale and the value in use. To determine the value in use, the future cash flow is discounted by a discount factor, which takes into account risk-free interest and the risk associated with the specific asset. In assessing the value of intangible assets as of the end of 2023 and 2022, no impairment requirement was identified.

Reversal of impairments

An impairment of assets, as included in the application of IAS 36, is reversed if there is both an indication that there is no longer an impairment requirement and that a change has been made in the assumptions that formed the basis of the calculation of the recoverable amount. However, impairment of goodwill is never reversed. A reversal is made only to the extent that the asset's carrying value after the reversal does not exceed the carrying value that would have been recognized, with a deduction for depreciation if applicable, had no impairment been made.

NOTE 15 TANGIBLE ASSETS - EQUIPMENT

	Gro	up	Parent company		
SEK in thousands	31 Dec 2023	31 Dec 2022	31 Dec 2023	31 Dec 2022	
Accumulated cost of acquisition					
Opening balance	599	599	510	510	
Acquisitions during the year	-	-	-	-	
Exchange differences during the year	_		_	-	
Closing balance	599	599	510	510	
Accumulated depreciation according to plan					
Opening balance	-435	-361	-346	-272	
Depreciation according to plan	-74	-74	-74	-74	
Exchange differences during the year	-		-	_	
Closing balance	-509	-435	-420	-346	
Recognized value					
At the start of the period	163	238	163	238	
At the end of the period	89	163	89	163	

ACCOUNTING POLICIES

Tangible fixed assets are recognized as assets in the balance sheet when, on the basis of available information, it is likely that the future economic benefit associated with their possession will pass to the Group, and the asset's cost of acquisition can be reliably calculated. Tangible assets are recognized at acquisition cost less accumulated depreciation and any impairments.

The acquisition cost consists of the purchase price as well as costs directly related to bringing the asset to the necessary place and condition for its use in accordance with the purpose of the acquisition. The carrying value of a tangible asset is derecognized when the asset is sold or disposed of, or when no further financial rewards are expected to be received from the use or disposal/sale of the asset. Gains or losses arising from the sale or disposal of an asset are calculated as the difference between the sale price and the asset's carrying value, less expenses directly related to the sale. Gains and losses are reported under other income/expenses.

Principles for depreciating tangible assets

Depreciation according to plan is based on the original acquisition value less the estimated residual value. Depreciation is carried out on a straight-line basis over the estimated useful life of the asset. Depreciation period is applied: Equipment 3–5 years.

Impairment

Assets with indefinite useful lives are not depreciated/amortized but are tested annually for any impairment requirement. Assets that are depreciated/amortized are assessed for a reduction in value when events or changes in conditions indicate that the carrying amount may not be recoverable. A write-down is carried out for the amount by which the asset's carrying amount exceeds its recoverable amount. The recoverable amount is the higher of an asset's fair value less selling costs and value in use. When assessing impairment requirements, assets are grouped at the lowest levels where there are separate identifiable cash flows (cash-generating units).

NOTE 16 RIGHT-OF-USE ASSETS AND LEASE LIABILITIES

	Group			Parent company								
	31	Dec 20	23	31	Dec 20:	22	31 🛭	ec 202	23	31 [Dec 202	22
SEK in thousands	Office	Car	Total	Office	Car	Total	Office	Car	Total	Office	Car	Total
Accumulated cost of acquisition												
Opening balance	1,966	764	2,730	1,966	1,356	3,322	-	_	_	-	-	-
Acquisitions during the year	1,553	-	1,553	-	263	263	-	-	-	-	-	_
Reclassifications during the year	-	-	-	-	_	_	-	-	-	-	-	_
Divestments and disposals	-	-243	-243	-	855	-855						
Closing balance	3,519	521	4,040	1,966	764	2,730	-	-	-	-	-	-
Accumulated depreciation according to plan												
Opening balance	-1,911	-357	-2,268	-1,256	-485	-1,741	_	-	-	-	-	-
Reclassifications during the year	-	-	-	-	_	_	-	-	-	-	-	_
Divestments and disposals	_	175	175	-	445	445						
Depreciation according to plan	-766	-209	-975	-655	-317	-972	_	-	-	-	-	-
Closing balance	-2,677	-391	-3,068	-1,911	-357	-2,268	-	-	-	-	-	-
Recognized value												
At the start of the period	55	407	462	710	871	1,581	-	-	-	-	-	-
At the end of the period	842	131	973	55	407	462	-	-	-	-	-	-

Lease liabilities

	Group				
	31 Dec 2023	31 Dec 2022			
Long-term interest-bearing lease					
liabilities	176	193			
Current interest-bearing lease					
liabilities	884	291			
Total interest-bearing lease liabilities	1,060	484			

Parent con	npany
31 Dec 2023	31 Dec 2022
-	-
-	
-	_

ACCOUNTING POLICIES

The Group as lessee

The Group's leases primarily comprise right-of-use assets regarding premises rent and car. The leases are recognized as right-of-use assets equating to a lease liability on the day the leased asset becomes available for use by the Group. Short-term leases and leases for which the underlying asset is of low value are excepted.

Each lease payment is distributed between repayment of lease liability and financial expense. The financial expense shall be distributed over the term of the lease so that each accounting period is charged with an amount corresponding to a fixed rate of interest for the liability recognized in the respective period.

The lease period is established as the non-terminable period together with both periods covered by an opportunity to extend the lease if the lessee is reasonably certain to utilize that option, and periods covered by an opportunity to terminate the lease if the lessee is reasonably certain not to utilize that option.

The Group's lease liabilities are entered at the present value of the Group's fixed fees. The lease payments for the cars are discounted by the lease's imputed rate of interest, which is estimated to 4 percent. The Group is exposed to any future increases in lease payments based on an index or interest rate that are not part of the lease liability until they come into effect. When adjustments to lease payments based on an index or interest rate come into effect, the lease liability is revalued and adjusted against the right-of-use asset.

The Group's right-of-use assets are recognized at cost of acquisition and initially include the present value of the lease liability, adjusted for lease fees paid on or before the start date, as well as initial direct costs.

Principles for depreciating right-of-use assets

Right-of-use assets are depreciated on a straight-line basis over the shorter of the asset's useful life and the length of the lease. Depreciation according to plan is based on the original acquisition value less the estimated residual value.

Note 16, cont.

Parent Company

The parent company does not apply IFRS 16 but reports lease fees according to leasing agreements as an expense on a straight-line basis over the leasing period, unless another systematic way can reflect the company's financial benefit better over time.

IMPORTANT ESTIMATES AND ASSESSMENTS FOR **ACCOUNTING PURPOSES**

Options to extend and terminate agreements are included in the Group's leases for office and car. The great majority of the options to extend and terminate agreements can only be utilized by the Group and not by the lessors. Once the length of the lease has been determined, the management team considers all the available information that provides an economic incentive to utilize an option to extend, or not to utilize an option to terminate an agreement. Opportunities to extend an agreement are only included in the length of the lease if it is reasonably certain that the agreement will be extended (or not be terminated).

The lease payments for cars are discounted by the lease's implicit discount rate, which is estimated to 4%. The rent is discounted using the marginal borrowing rate, which is estimated to 10%.

Maturity analysis on future lease liabilities

	Grou	ıp	Parent company			
SEK in thousands	31 Dec 2023	31 Dec 2022	31 Dec 2023	31 Dec 2022		
Within a year	1,160	966	1,160	966		
Between one year and three years	127	173	127	173		
	1,287	1,139	1,287	1,139		

Future lease payments in accordance with the above are nominal.

NOTE 17 SHARES IN GROUP COMPANIES

SEK	04.5	
JEN	31 Dec 2023	31 Dec 2022
Opening balance Formation of Ascelia Pharma Inc.	58,068,008	58,068,008
Carrying amount at year-end	58,068,008	58,068,008

Specification of parent company's shares in group companies

Subsidiaries	Capital share in %	Voting share in %	Recognized value 2023 in SEK	Recognized value 2022 in SEK
Oncoral Pharma ApS	100%	100%	58,018,000	58,018,000
Ascelia Incentive AB	100%	100%	50,000	50,000
Ascelia Pharma Inc.	100%	100%	8	8
Total carrying amount of year-end			58,068,008	58,068,008

NOTE 18 LONG-TERM RECEIVABLES FROM GROUP COMPANIES

	Group		Parent company	
SEK in thousands	31 Dec 2023	31 Dec 2022	31 Dec 2023	31 Dec 2022
Accumulated cost				
Opening balance	-	-	38,486	36,620
Additional receivables (Intra-company loans)*	-	-	_	11
Interest income on loans	-	-	3,117	2,882
Translation differences	-	-	332	-
Transfer to current receivables	-	-	-5,360	-
Impairment of intra-company receivables	-	-	-701	-1,027
Carrying amount at year-end	-	_	35,874	38,486

^{*}The increase in intra-company loans reflects Ioans from Ascelia Pharma AB to Oncoral Pharma ApS and Ascelia Pharma Inc. The Ioans are denominated in DKK or USD with a fixed interest rate.

NOTE 19 ADVANCE PAYMENTS TO SUPPLIERS

	Group		Parent company	
SEK in thousands	31 Dec 2023	31 Dec 2022	31 Dec 2023	31 Dec 2022
Advance payments to suppliers	3,433	5,359	3,433	5,359
Total	3,433	5,359	3,433	5,359

NOTE 20 OTHER RECEIVABLES

	Group		Group Parent company		ompany
SEK in thousands	31 Dec 2023	31 Dec 2022	31 Dec 2023	31 Dec 2022	
D II	400	000	400	070	
Receivables attributable to VAT	430	990	403	873	
Other receivables	50	755	50	754	
Total other receivables	480	1,745	453	1,627	

NOTE 21 PREPAID EXPENSES AND ACCRUED INCOME

	Group		Parent company	
SEK in thousands	31 Dec 2023	31 Dec 2022	31 Dec 2023	31 Dec 2022
Prepaid rent	238	256	238	256
Prepaid insurance	420	537	385	469
Other items	530	633	506	624
Total	1,188	1,426	1,129	1,349

ACCOUNTING POLICIES

Partial payments for services are issued to major suppliers before the services are received by the Group in good order or rendered satisfactorily. Advance payments in foreign currencies are measured at their historical cost. Expenses are recognized in Income statement at the time the performance of services takes place and the request is submitted, and thus are reported as expenses for that period.

NOTE 22 FINANCIAL INSTRUMENTS BY CATEGORY

	Gro	Group		Parent Company	
SEK in thousands	31 Dec 2023	31 Dec 2022	31 Dec 2023	31 Dec 2022	
Financial assets					
Financial assets at fair value through profit/loss					
Fixed income fund	-	-	-	_	
Financial assets at amortized cost					
Other receivables	480	1,745	453	1,627	
Cash and bank balances	21,855	149,555	8,199	137,879	
Total financial assets	22,335	151,300	8,652	139,506	
Financial liabilities					
Financial liabilities at amortized cost					
Accounts payable	1,525	15,881	1,489	16,022	
Total financial liabilities	1,525	15,881	1,489	16,022	

ACCOUNTING POLICIES

Financial instruments

Initial recognition and measurement

Financial assets and financial liabilities are recognized when the Group becomes party to the contractual provisions of the instrument. Regular way purchases and sales of financial assets are recognized on trade date, the date on which the Group commits to purchase or sell the asset.

At initial recognition, the Group measures a financial asset or financial liability at its fair value plus or minus, in the case of a financial asset or financial liability not at fair value through profit or loss, transaction costs that are incremental and directly attributable to the acquisition or issue of the financial asset or financial liability, such as fees and commissions. Transaction costs of financial assets and financial liabilities carried at fair value through profit or loss are expensed in profit or loss.

Financial assets

Classification and subsequent measurement

The Group classifies its financial instruments in the following categories according to IFRS 9: financial assets valued at fair value either via the income statement or other comprehensive income or

financial assets valued at the amortized cost. The classification of investments in debt instruments depends on the Group's business model for handling financial assets and the contractual terms for the cash flow of the assets.

Amortized cost: Assets that are held for the purposes of collecting contractual cash flows, and where the cash flows only constitute capital amounts and interest are valued at the amortized cost. They are included under current assets, with the exception of items maturing more than 12 months after the balance sheet date, which are classified as non-current assets. Interest income from these financial assets is recognized using the effective interest method and included in financial income. The Group's financial assets that are valued at the amortized cost are made up of the items other receivables, and cash and cash equivalents.

Fair value through profit or loss: Assets that do not meet the criteria for amortized cost are measured at fair value through profit and loss. A gain or loss on a financial debt investment that is subsequently measured at fair value through profit or loss and is not part of a hedging relationship is recognized in the financial net in the period in which it arises. Interest income from these financial assets is included in the financial net using the effective interest rate method. The fixed income fund has been valued and classified according to fair value via the Income Statement with level 1 in the valuation hierarchy based on listed prices on a traded market.

The Group reclassifies financial assets when and only when its business model for managing those assets changes.

Derecognition

Financial assets, or a portion thereof, are derecognized when the contractual rights to receive the cash flows from the assets have expired, or when they have been transferred and either (i) the Group transfers substantially all the risks and rewards of ownership, or (ii) the Group neither transfers nor retains substantially all the risks and rewards of ownership and the Group has not retained control of the asset.

Impairment of financial assets

Upon every reporting occasion, the Group examines whether there is objective evidence that a financial asset or group of assets requires impairment. Objective evidence consists of observable conditions that have occurred and have a negative impact on the possibility to recover the acquisition value.

Financial liabilities

Classification and subsequent measurement

All of the Groups financial liabilities, excluding derivatives, are classified as subsequently measured at amortized cost.

Interest-bearing liabilities

The accounting policies for interest-bearing lease liabilities are presented in Note 16, Right-of-use assets and Lease liabilities. The Group had no other interest-bearing liabilities at the end of 2023 and 2022.

Accounts payable

Accounts payable are obligations to pay for goods or services acquired from suppliers in the ordinary course of business.

Accounts payable are classified as current liabilities if they fall due within one year or earlier. If not, they are recognized as long-term liabilities.

Derivative instruments and hedging instruments At the end of 2023 and 2022 the Group had no derivative contracts.

Derecognition

Financial liabilities are derecognized when they are extinguished, i.e. when the obligation specified in the contract is discharged, cancelled or expires.

NOTE 23 EQUITY

Share capital	Number of shares		
	2023	2022	
At beginning of year			
Ordinary shares	33,668,262	33,668,262	
C-shares	1,202,915	908,186	
Number of shares outstanding	34,871,177	34,576,448	
Ordinary shares: Convertion from C-shares C-shares: Convertion into ordinary shares New issue of C-shares	89,484 -89,484 -	- - 294,729	
At year-end			
Ordinary shares	33,757,746	33,668,262	
C-shares	1,113,431	1,202,915	
Number of shares outstanding	34,871,177	34,871,177	

Translation reserve	Gro	up
SEK in thousands	2023	2022
Opening balance	972	254
Exchange differences	-301	718*
Closing balance	671	972*

^{*}The value of the exchange rate has been corrected for 2022 in this note.

ACCOUNTING POLICIES

Equity is divided between capital attributable to Parent Company shareholders and non-controlling interests. Value transfers in the form of e.g. dividends from the Parent Company and the Group shall be based upon the Board's established statement on the proposed dividend. This statement has to take into account the legal precautionary rules to avoid dividends greater than what financial coverage exists for.

Share capital

Ordinary shares are classified as equity. Transaction costs directly attributable to the issue of new shares or options are recognized net after tax in equity as a deduction from the issue settlement.

As per December 31 2023 the share capital consisted of 33,757, 746 ordinary shares and 1,113,431 Class-C shares with a quota value of SEK 1 per share. All shares are fully paid. One ordinary share entitles the holder to one vote and one C-share to one-tenth of a vote. All shares entitle the holder to the same proportion of assets and earnings, and carry equal rights in terms of dividends that is determined in due course.

Translation reserve

The translation reserve covers all exchange rate differences that arise in translating the financial statements of foreign entities whose financial statements were prepared in currencies other than the Group's presentation currency. The parent company and the Group present their financial statements in SEK. When control of a foreign operation ceases, the accumulated translation differences attributable to the operation are realised, at which point they are reclassified in equity to profit/loss for the year. In the case of a sale where the controlling interest still exists, a proportional share of the cumulative translation differences is transferred from the translation reserve to non-controlling interests.

Parent company

Restricted reserves

Restricted reserves cannot be reduced through distribution of profits.

Non-restricted equity

Together with profit/loss for the year, the following funds make up non-restricted equity – that is, the amount available for dividends to the shareholders:

Share premium reserve

When shares are issued at a premium – that is, when the amount paid for shares exceeds their nominal price – an amount equivalent to the amount received in excess of the share's nominal value is transferred to the share premium reserve.

Profit/loss brought forward

Profit/loss brought forward consists of the previous year's profit/loss brought forward and profit after being reduced by paid-out dividends.

NOTE 24 ACCRUED EXPENSES AND PREPAID INCOME

	Group		Parent company	
SEK in thousands	31 Dec 2023	31 Dec 2022	31 Dec 2023	31 Dec 2022
Accrued salaries, including bonus	1,323	1,800	1,323	1,800
Accrued vacation pay	2,263	2,602	2,263	2,602
Accrued social security costs	2,607	1,697	2,607	1,697
Accrued social security costs for share based program	192	350	192	350
Other accrued expenses	2,134	13,208	2,037	12,941
Total	8,519	19,657	8,422	19,390

NOTE 25 CONTINGENT LIABILITIES

	Group		Parent company	
SEK in thousands	31 Dec 2023	31 Dec 2022	31 Dec 2023	31 Dec 2022
Committments*	11,489	11,496	11,489	11,496
Total contingent liabilities	11,489	11,496	11,489	11,496

^{*}The committments refer to potential bonus payment of SEK 10 million to Pebean ApS (refer to Note 27, Transactions with related parties) and potential payment to Herlev hospital of DKK 1 million in case of potential outlicensing of Oncoral or a sale of Oncoral.

NOTE 26 SPECIFICATION FOR NON-CASH ITEMS

	Gro	Group		Parent company	
SEK in thousands	2023	2022	2023	2022	
Expensed share based remuneration					
Expensed remuneration	3,088	3,612	3,088	3,612	
Expensed social security costs	-157	-1,985	-157	-1,985	
Adjustments for items not included in cash flow					
Depreciation of equipment	74	74	74	74	
Depreciation of right-of-use assets	975	972	-	_	
Disposal of right-of-use assets	-49	57	-	_	
Impairment of receivables	-	-	-233	-217	
Exchange differences	-336	-12	-333	-	
Total adjustments	3,595	2,718	2,439	1,484	

Cash and cash equivalents	Group		Parent co	mpany
SEK in thousands	31 Dec 2023	31 Dec 2022	31 Dec 2023	31 Dec 2022
Cash and bank accounts	21,855	149,555	8,199	137,879
Total cash and bank accounts	21,855	149,555	8,199	137,879

[&]quot;Cash and cash equivalents" in the balance sheet and cash flow statement refers solely to cash and bank accounts. No outstanding fixed income funds are placed during 2023.

ACCOUNTING POLICIES

Cash flow statement

The cash flow statement has been prepared in accordance with the indirect method. The recognized cash flow covers only transactions resulting in receipts or disbursements.

In addition to cash and bank balances, cash and cash equivalents also include short-term financial investments that are subject to only a negligible risk of value fluctuation and which can be traded on an open market in known amounts or which have a remaining term of less than three months from the acquisition date.

NOTE 27 TRANSACTIONS WITH RELATED PARTIES

Related parties with subsidiaries and senior executives The parent company has a close relationship with its subsidiaries, see Note 17, Shares in group companies. Information about remuneration to senior executives is provided in Note 7, Employees, employee benefit expenses and remuneration to the Board.

Purchasing of services from related parties

Oncoral Pharma ApS has an agreement with Solural Pharma ApS according to which, Solural Pharma ApS provides development and manufacturing of clinical study material. The owners of Solural Pharma ApS was up until November 2023 shareholders in Ascelia Pharma. In November 2023 Solural Pharma ApS had a change of ownership. This entails that Solural Pharma ApS is no longer considered a related party. Solural Pharma ApS previous right to receive bonus if Oncoral is commercialized has in connection with the change of ownership been transferred to the previous owners of Solural, now Pebean ApS, with the same previous terms. Pebean ApS has the right to receive a bonus of maximum SEK 10 million if commercialization occurs through a sale or an outlicensing and SEK 12 million if commercialization is carried out by Oncoral Pharma ApS or Ascelia Pharma AB itself.

Regardless the commercialisation method, Oncoral Pharma ApS has the right to, at any time, finally settle Pebean ApS right for remuneration by payment of SEK 10 million.

ACCOUNTING POLICIES

Transactions with related parties

Transactions have been made with related parties on terms equivalent to those that prevail in commercial transactions.

The internal prices of provided services between Group companies are based on the arm's-length principle (i.e. between parties that are independent of each other and well informed and that have an interest in the transactions).

NOTE 28 EVENTS AFTER THE BALANCE SHEET DATE

On 24 January 2024 Ascelia Pharma announced that the Nomination Committee for the Annual General Meeting 2024 has been appointed.

On 24 January 2024 Ascelia Pharma announced that Orviglance ® review article is published in Investigative Radiology.

On 4 February Ascelia Pharma announced that a financing of up to SFK 35 million has been secured.

NOTE 29 APPROPRIATION OF THE COMPANY'S LOSS

The following amounts in SEK are at the disposal shareholders' AGM

Parent company	
Share premium reserve	678,747,458
Loss brought forward	-495,578,432
Loss for the period	-105,563,423
Total	77,605,603

The Board proposes the following appropriation of funds and non-restricted reserves:

To be carried forward	77,605,603
of which to share premium reserve	678,747,458

DECLARATION AND SIGNATURES

Ascelia Pharma AB (publ), 556571-8797

The Board of Directors and the CEO confirm that the annual accounts have been prepared in accordance with accepted accounting standards in Sweden, and that the consolidated accounts have been prepared in accordance with the international accounting standards, IFRS, as adopted by EU. The annual accounts and the consolidated accounts give a true and fair view of the Group's and Parent Company's financial position and profit. The Board of Directors' Report for the Group and the Parent Company gives a true and fair view of the Group's and the Parent Company's operations, position and profit, and describes significant risks and uncertainty factors that the Parent Company and Group companies face.

Malmö, 28 March 2024

Peter BensonChairman of the Board

Lauren Barnes
Director of the Board

Hans Maier Director of the Board Niels Mengel
Director of the Board

Helena WennerströmDirector of the Board

Magnus Corfitzen
Chief Executive Officer

Our auditors' report was submitted on 5 April 2024, Öhrlings PricewaterhouseCoopers AB

Carl FogelbergAuthorised Public Accountant

AUDITOR'S REPORT

To the Board of Directors of Ascelia Pharma AB (publ), corporate identity number 556571-8797

REPORT ON THE ANNUAL ACCOUNTS AND CONSOLIDATED ACCOUNTS

Opinions

We have audited the annual accounts and consolidated accounts of Ascelia Pharma AB (publ) for the year 2023 except for the corporate governance statement on pages 39-49. The annual accounts and consolidated accounts of the company are included on pages 33-85 in this document.

In our opinion, the annual accounts have been prepared in accordance with the Annual Accounts Act and present fairly, in all material respects, the financial position of parent company and the group as of 31 December 2023 and its financial performance and cash flow for the year then ended in accordance with the Annual Accounts Act. The consolidated accounts have been prepared in accordance with the Annual Accounts Act and present fairly, in all material respects, the financial position of the group as of 31 December 2023 and their financial performance and cash flow for the year then ended in accordance with International Financial Reporting Standards (IFRS), as adopted by the EU, and the Annual Accounts Act. Our statements do not include the Corporate Governance Report on pages 39-49. The statutory administration report is consistent with the other parts of the annual accounts and consolidated accounts.

We therefore recommend that the general meeting of shareholders adopts the income statement and balance sheet for the parent company and the group.

Our opinions in this report on the annual accounts and consolidated accounts are consistent with the content of the additional report that has been submitted to the parent company's audit committee in accordance with the Audit Regulation (537/2014) Article 11.

Basis for Opinions

We conducted our audit in accordance with International Standards on Auditing (ISA) and generally accepted auditing standards in Sweden. Our responsibilities under those standards are further described in the Auditor's Responsibilities section. We are independent of the parent company and the group in accordance with professional ethics for accountants in Sweden and have otherwise fulfilled our ethical responsibilities in accordance with these requirements. This includes that, based on the best of our knowledge and belief, no prohibited services referred to in the Audit Regulation (537/2014) Article 5.1 have been provided to the audited company or, where applicable, its parent company or its controlled companies within the EU.

We believe that the audit evidence we have obtained is sufficient and appropriate to provide a basis for our opinions.

Material uncertainty regarding the going concern assumption

Without prejudice to my statements above, I would like to draw attention to the Board of Directors' Report on page 34, which states that positive headline results from SPARKLE Phase 3 are an important parameter influencing Ascelia's share price and thus access to financing. This circumstance indicates that there is a material uncertainty that may lead to significant doubts about the company's ability to continue as a going concern.

Our audit approach

Audit scope

We designed our audit by determining materiality and assessing the risks of material misstatement in the consolidated financial statements. In particular, we considered where management made subjective judgements; for example, in respect of significant accounting estimates that involved making assumptions and considering future events that are inherently uncertain. As in all of our audits, we also addressed the risk of management override of internal controls, including among other matters consideration of whether there was evidence of bias that represented a risk of material misstatement due to fraud.

We tailored the scope of our audit in order to perform sufficient work to enable us to provide an opinion on the consolidated financial statements as a whole, taking into account the structure of the Group, the accounting processes and controls, and the industry in which the group operates.

Materiality

The scope of our audit was influenced by our application of materiality. An audit is designed to obtain reasonable assurance whether the financial statements are free from material misstatement. Misstatements may arise due to fraud or error. They are considered material if individually or in aggregate, they could reasonably be expected to influence the economic decisions of users taken on the basis of the consolidated financial statements.

Based on our professional judgement, we determined certain quantitative thresholds for materiality, including the overall group materiality for the consolidated financial statements as a whole as set out in the table below. These, together with qualitative considerations, helped us to determine the scope of our audit and the nature, timing and extent of our audit procedures and to evaluate the effect of misstatements, both individually and in aggregate on the financial statements as a whole.

Key audit matters

Key audit matters of the audit are those matters that, in our professional judgment, were of most significance in our audit of the annual accounts and consolidated accounts of the current period. These matters were addressed in the context of our audit of, and in forming our opinion thereon, the annual accounts and consolidated accounts as a whole, but we do not provide a separate opinion on these matters. In addition to the matter described in the material uncertainty related to going concern section, we have determined the matters described below to be the key audit matters to be communicated in our report.

Key audit matter

How our audit addressed the Key audit matter

Acquired development projects, shares in subsidiaries and receivables from Group companies

In June 2017, Ascelia acquired Pharma Oncoral Aps, which conducted research and the development project Oncoral. The research projects are not yet completed and depreciation has not begun.

As of December 31, 2023, the value of acquired development projects amounts to a total of SEK 57 million in the statement of financial position for the Group. The value of shares in subsidiaries amounts to SEK 58 million and short-term and long-term receivables from subsidiaries amount to SEK 51 million in the balance sheet of the Parent Company.

According to IFRS, non-amortized fixed assets must be tested for impairment at least annually. The test means that the management needs to apply estimates and estimates of the future to ensure the book value. The company conducts an annual impairment test for the acquired development expenses. In view of the size of the amounts and the impact of the management's assumptions on the result of this impairment test, we have determined that this is an important area.

A description of the company's impairment testing process can be found in the section "Important estimates and judgments" in Note 14. Note 14 contains further description of the impairment test for the year, including significant assumptions.

In our audit, we have the task of evaluating and reviewing the Company's application of the accounting principles and evaluating the basis on which the impairment test is based. Our review has included, but is not limited to.

- -Review of the mathematical model used in the impairment test with regard to its theoretical and mathematical accuracy
- -Challenged management in the assumptions made regarding, among other things, future sales levels and discount rates and probability weights
- -Compared management's assumption against comparable external data

We have also sought out the executive management's comments on the development of the research projects and the results presented through the company's press releases.

Other Information than the annual accounts and consolidated accounts

This document also contains other information than the annual accounts and consolidated accounts and is found on pages 1-32 and 90-92. The other information also includes the Remuneration Report which we received before the signing date of this Auditor's report The Board of Directors and the Managing Director are responsible for this other information.

Our opinion on the annual accounts and consolidated accounts does not cover this other information and we do not express any form of assurance conclusion regarding this other information.

In connection with our audit of the annual accounts and consolidated accounts, our responsibility is to read the information identified above and consider whether the information is materially inconsistent with the annual accounts and consolidated accounts. In this procedure we also take into account our knowledge otherwise obtained in the audit and assess whether the information otherwise appears to be materially misstated.

If we, based on the work performed concerning this information, conclude that there is a material misstatement of this other information, we are required to report that fact. We have nothing to report in this regard.

Responsibilities of the Board of Directors and the Managing Director

The Board of Directors and the Managing Director are responsible for the preparation of the annual accounts and consolidated accounts and that they give a fair presentation in accordance with the Annual Accounts Act and, concerning the consolidated accounts, in accordance with IFRS as adopted by the EU. The Board of Directors and the Managing Director are also responsible for such internal control as they determine is necessary to enable the preparation of annual accounts and consolidated accounts that are free from material misstatement, whether due to fraud or error.

In preparing the annual accounts and consolidated accounts, The Board of Directors and the Managing Director are responsible for the assessment of the company's and the group's ability to continue as a going concern. They disclose, as applicable, matters related to going concern and using the going concern basis of accounting. The going concern basis of accounting is however not applied if the Board of Directors and the Managing Director intend to liquidate the company, to cease operations, or has no realistic alternative but to do so.

The Audit Committee shall, without prejudice to the Board of Director's responsibilities and tasks in general, among other things oversee the company's financial reporting process.

Auditor's responsibility

Our objectives are to obtain reasonable assurance about whether the annual accounts and consolidated accounts as a whole are free from material misstatement, whether due to fraud or error, and to issue an auditor's report that includes our opinions. Reasonable assurance is a high level of assurance, but is not a guarantee that an audit conducted in accordance with ISAs and generally accepted auditing standards in Sweden will always detect a material misstatement when it exists. Misstatements can arise from fraud or error and are considered material if, individually or in the aggregate, they could reasonably be expected to influence the economic decisions of users taken on the basis of these annual accounts and consolidated accounts.

A further description of our responsibility for the audit of the annual accounts and consolidated accounts is available on Revisorsinspektionen's website: www.revisorsinspektionen.se/revisornsansvar. This description is part of the auditor's report.

REPORT ON OTHER LEGAL AND REGULATORY REQUIREMENTS

Opinions

In addition to our audit of the annual accounts and consolidated accounts, we have also audited the administration of the Board of Director's and the Managing Director of Ascelia Pharma AB (publ) for the year 2023 and the proposed appropriations of the company's profit or loss.

We recommend to the general meeting of shareholders that the profit be appropriated in accordance with the proposal in the statutory administration report and that the members of the Board of Director's and the Managing Director be discharged from liability for the financial year.

Basis for Opinions

We conducted the audit in accordance with generally accepted auditing standards in Sweden. Our responsibilities under those standards are further described in the Auditor's Responsibilities section. We are independent of the parent company and the group in accordance with professional ethics for accountants in Sweden and have otherwise fulfilled our ethical responsibilities in accordance with these requirements.

We believe that the audit evidence we have obtained is sufficient and appropriate to provide a basis for our opinions.

Responsibilities of the Board of Directors and the Managing Director

The Board of Directors is responsible for the proposal for appropriations of the company's profit or loss. At the proposal of a dividend, this includes an assessment of whether the dividend is justifiable considering the requirements which the company's and the group's type of operations, size and risks place on the size of the parent company's and the group' equity, consolidation requirements, liquidity and position in general.

The Board of Directors is responsible for the company's organization and the administration of the company's affairs. This includes among other things continuous assessment of the company's and the group's financial situation and ensuring that the company's organization is designed so that the accounting, management of assets and the company's financial affairs otherwise are controlled in a reassuring manner. The Managing Director shall manage the ongoing administration according to the Board of Directors' guidelines and instructions and among other matters take measures that are necessary to fulfill the company's accounting in accordance with law and handle the management of assets in a reassuring manner.

Auditor's responsibility

Our objective concerning the audit of the administration, and thereby our opinion about discharge from liability, is to obtain audit evidence to assess with a reasonable degree of assurance whether any member of the Board of Directors or the Managing Director in any material respect:

- has undertaken any action or been guilty of any omission which can give rise to liability to the company, or
- in any other way has acted in contravention of the Companies Act, the Annual Accounts Act or the Articles of Association.

Our objective concerning the audit of the proposed appropriations of the company's profit or loss, and thereby our opinion about this, is to assess with reasonable degree of assurance whether the proposal is in accordance with the Companies Act.

Reasonable assurance is a high level of assurance, but is not a guarantee that an audit conducted in accordance with generally accepted auditing standards in Sweden will always detect actions or omissions that can give rise to liability to the company, or that the proposed appropriations of the company's profit or loss are not in accordance with the Companies Act.

A further description of our responsibility for the audit of the administration is available on Revisorsinspektionen's website: www.revisorsinspektionen.se/revisornsansvar. This description is part of the auditor's report.

THE AUDITOR'S EXAMINATION OF THE ESEF REPORT

Opinions

In addition to our audit of the annual accounts and consolidated accounts, we have also examined that the Board of Directors and the Managing Director have prepared the annual accounts and consolidated accounts in a format that enables uniform electronic reporting (the Esef report) pursuant to Chapter 16, Section 4(a) of the Swedish Securities Market Act (2007:528) for Ascelia Pharma AB (publ) for the financial year 2023.

Our examination and our opinion relate only to the statutory requirements.

In our opinion, the Esef report has been prepared in a format that, in all material respects, enables uniform electronic reporting.

Basis for Opinions

We have performed the examination in accordance with FAR's recommendation RevR 18 Examination of the Esef report. Our responsibility under this recommendation is described in more detail in the Auditors' responsibility section. We are independent of Ascelia Pharma AB (publ) in accordance with professional ethics for accountants in Sweden and have otherwise fulfilled our ethical responsibilities in accordance with these requirements.

We believe that the evidence we have obtained is sufficient and appropriate to provide a basis for our opinion.

Responsibilities of the Board of Directors and the Managing Director

The Board of Directors and the Managing Director are responsible for ensuring that the Esef report

has been prepared in accordance with the Chapter 16, Section 4(a) of the Swedish Securities Market Act (2007:528), and for such internal control that the Board of Directors and the Managing Director determine is necessary to prepare the Esef report without material misstatements, whether due to fraud or error.

Auditor's responsibility

Our responsibility is to form an opinion with reasonable assurance whether the Esef report is in all material respects prepared in a format that meets the requirements of Chapter 16, Section 4(a) of the Swedish Securities Market Act (2007:528), based on the procedures performed.

RevR 18 requires us to plan and execute procedures to achieve reasonable assurance that the Esef report is prepared in a format that meets these requirements.

Reasonable assurance is a high level of assurance, but it is not a guarantee that an engagement carried out according to RevR 18 and generally accepted auditing standards in Sweden will always detect a material misstatement when it exists. Misstatements can arise from fraud or error and are considered material if, individually or in aggregate, they could reasonably be expected to influence the economic decisions of users taken on the basis of the ESEF report.

The audit firm applies ISQC 1 Quality Control for Firms that Perform Audits and Reviews of Financial Statements, and other Assurance and Related Services Engagements and accordingly maintains a comprehensive system of quality control, including documented policies and procedures regarding compliance with professional ethical requirements, professional standards and legal and regulatory requirements.

The reasonable assurance engagement involves obtaining evidence, through various procedures, that the Esef report has been prepared in a format that enables uniform electronic reporting of the annual accounts. The procedures selected depend on the auditor's judgment, including the assessment of the risks of material misstatement in the report, whether due to fraud or error. In carrying out this risk assessment, and in order to design procedures that are appropriate in the circumstances, the auditor considers those elements of internal control that are relevant to the preparation of the Esef report by the Board of Directors and the Managing Director, but not for the purpose of expressing an opinion on the effectiveness of those internal controls. The reasonable assurance engagement also includes an evaluation of the appropriateness and reasonableness of assumptions made by the Board of Directors and the Managing Director.

The procedures mainly include a technical validation of the Esef report, i.e. if the file containing the Esef report meets the technical specification set out in the Commission's Delegated Regulation (EU) 2019/815 and a reconciliation of the Esef report with the audited annual accounts and consolidated accounts.

Furthermore, the procedures also include an assessment of whether the Esef report has been marked with iXBRL which enables a fair and complete machine-readable version of the consolidated statement of financial performance, statement of financial position, statement of changes in equity and the statement of cash flow.

The auditor's examination of the corporate governance statement

The Board of Directors is responsible for that the corporate governance statement on pages 39-49 has been prepared in accordance with the Annual Accounts Act.

Our examination of the corporate governance statement is conducted in accordance with FAR's auditing standard RevR 16 The auditor's examination of the corporate governance statement. This means that our examination of the corporate governance statement is different and substantially less in scope than an audit conducted in accordance with International Standards on Auditing and generally accepted auditing standards in Sweden. We believe that the examination has provided us with sufficient basis for our opinions.

A corporate governance statement has been prepared. Disclosures in accordance with chapter 6 section 6 the second paragraph points 2-6 of the Annual Accounts Act and chapter 7 section 31 the second paragraph the same law are consistent with the other parts of the annual accounts and consolidated accounts and are in accordance with the Annual Accounts Act/ the Annual Accounts Act for Credit Institutions and Securities Companies/ the Annual Accounts Act for Insurance Companies.

Öhrlings PricewaterhouseCoopers AB, Box 4009, 203 11 Malmö, was re-appointed auditor of Ascelia Pharma AB (publ) by the general meeting of the shareholders on the 4 May 2023 and has been the company's auditor since the introduction on Nasdag Stockholm, 13 March 2019.

Malmö, 5 April 2024 Öhrlings PricewaterhouseCoopers AB

Carl Fogelberg

Authorized Public Accountant

GLOSSARY

Abbreviated New Drug Application (ANDA)

An application submitted to the FDA for the review and potential approval of a generic drug product.

Ablation

Destruction of a body part or tissue or its function. Ablation may be performed by surgery, hormones, drugs, radiofrequency, heat, or other methods.

Active pharmaceutical ingredient (API)

The ingredient in a pharmaceutical drug that is biologically active used similar to "Active substance/ingredient" below.

Active substance/ingredient

The ingredient in a pharmaceutical drug that is biologically active.

Acute kidney injury (AKI)

An abrupt loss of kidney function.

Advanced cancer

Cancer that has grown outside the organ it started in.

Bioequivalence studies

Studies to prove that a product is bioequivalent, i.e. pharmaceutically equivalent, to another drug. Bioequivalence studies are required in an ANDA.

Blinded study

A study in which information about the test is masked to reduce or eliminate bias.

Chemotherapy

A type of cancer treatment that uses one or more anti-cancer drugs.

Chronic kidney disease (CKD)

A progressive loss in kidney function over a prolonged time period.

Clinical studies

Studies on healthy or non-healthy individuals to study the effects of a drug or a treatment method.

Colorectal cancer

Refers to cancer developing in the large intestine, usually in the rectum or colon.

Computed tomography scan (CT Scan)

A type of scanning method, in which many two-dimensional pictures are computer-processed to create a three-dimensional picture.

Contrast agent/imaging drug

A substance used to enhance the contrast in medical imaging.

Cytotoxic drug

A type of drug used within chemotherapy.

Data exclusivity

In this context a term to describe the time-period in which no ANDA can be approved based on the exclusive data for the drug.

Embolisatio

A procedure using particles, such as tiny gelatin sponges or beads, to block a blood vessel. Embolisation may be used to stop bleeding or to block the flow of blood to a tumor or abnormal area of tissue.

European Medicines Agency (EMA)

European agency responsible for evaluation of medicinal products.

Focal liver lesion

Localized changes in liver tissue.

Food and Drug Administration (FDA)

US federal agency responsible for evaluation of medicinal products.

Food effect bioavailability study

A study with the objective to evaluate the effect of food on the bioavailability of a drug.

Gadolinium

A heavy metal used as a contrast enhancer, see "Gadolinium-based contrast agent (GBCA)" below.

Gadolinium-based contrast agent (GBCA)

A contrast agent based with gadolinium as a contrast enhancer.

Generic Drug

A pharmaceutical that is equivalent to a brand-name product in dosage, strength, route of administration, quality, performance and intended use.

Good Clinical Practice (GCP)

An international quality standard for the performance of clinical studies.

Good Manufacturing Practice (GMP)

A set of manufacturing guidelines set up by the authorization agency for medicinal products. GMP can differ depending on the authority.

HER

A gene that can play a role in the development of certain cancer forms.

Incidence

A measure of the probability of occurrence of a medical condition in a population.

Infusion

A continuous injection of a substance into the body.

In vitro studies

Studies performed outside of the normal biological context. Often used to refer to studies outside of the body.

n vivo studies

Studies performed in a living organism, for example in humans.

Listed drug

A new drug approved for sale (distinguished from generic drugs).

Magnetic resonance imaging (MRI)

A medical imaging technique used in radiology.

Market exclusivity

In this context, the period following regulatory approval of an orphan drug in which no marketing authorization will be accepted for the same therapeutic indication.

Metastases

The spread of a cancer to a different part of the body.

Nephrogenic systemic fibrosis (NSF)

A serious condition involving fibrosis of skin, joints, eyes, and internal organs.

Orphan Drug

A pharmaceutical agent that has been developed specifically to treat a rare medical condition.

Positron emission tomography (PET)

An imaging technique used to observe metabolic processes in the body.

Pre-clinical research

The research phase before clinical studies where initial drug safety data are collected.

Prevalence

The proportion of a population suffering from a certain disease.

Primary tumor

The first cancer tumor formed.

Special populations study

Studies within a certain population, such as the elderly, populations with certain impairments or diseases, etc.

Targeted agent

Agents interfering with specific molecules that are part of the cancer growth.

ALTERNATIVE PERFORMANCE MEASURES

Definition of alternative financial performance measures

Alternative performance measures	Definition	Aim
Operating results (TSEK)	Profit before financial items and tax.	The performance measure shows the company's operational performance.
Research and development costs/operating costs (%)	The research and development costs in relation to total operating costs (consisting of the sum of administrative costs, R&D, commercial preparation costs and other operating costs).	The performance measure is useful in order to understand how much of the operating costs that are related to researchand development expenses.

Reconciliation table for alternative performance measures for the Group

SEK in thousands	2023	2022
R&D costs	-81,266	-118,113
Administration costs	-19,774	-14,628
Commercial preparation costs	-10,438	-14,929
Other operating costs	-1,023	-163
Total operating costs	-112,501	-147,834
R&D costs/Operating costs (%)	72%	80%

Financial calendar

Annual General Meeting 2024: 6 May 2024
Interim report Q1 2024 (Jan-Mar): 16 May 2024
Half-year report H1 2024 (Jan-Jun): 15 August 2024
Interim report Q3 2024 (Jan-Sep): 7 November 2024
Full-year report 2024 (Jan-Dec): 7 February 2025

Contact

Magnus Corfitzen, CEO moc@ascelia.com | +46 735 179 118

Julie Waras Brogren, Deputy CEO (Finance, Investor Relations & Commercial) jwb@ascelia.com | +46 735 179 116



ASCELIA PHARMA AB (publ) Hyllie Boulevard 34 SE-215 32 Malmö, Sweden

ascelia.com